


Annual Report of the Delaware Judiciary



Fiscal Year 1999

1999 Annual Report of the Delaware Judiciary



ntents

- 5 Message from Chief Justice E. Norman Veasey
- 6 Highlights and Developments
- **8** Fiscal Overview
- 9 Supreme Court
- 11 Court of Chancery
- 13 Superior Court
- **15** Family Court
- 17 Court of Common Pleas
- 19 Justice of the Peace Court
- 22 Alderman's Courts

Message from Chief Justice E. Norman Veasey



SUPREME COURT OF DELAWARE

E. NORMAN VEASEY CHIEF JUSTICE

December 1999

To Governor Thomas R. Carper, Members of the General Assembly, and Citizens of the State of Delaware:

It is my honor to present the 1999 Annual Report of the Delaware Judiciary. Because of the excellent relationships among the executive, legislative, and judicial branches of government, and the hard work of judges and court staff at every level, there have been major accomplishments in the past fiscal year.

More cases than ever before have been presented to the judicial branch in fiscal year 1999, and more work has been completed than in any prior year. This continuous growth in workload—not only in the sheer number of cases, but also in their complexity—has been a challenge to the dedicated and energetic judicial officers and staff of our state. They deserve our thanks and praise for their unceasing efforts to administer justice to all of the citizens of Delaware.

Perhaps fiscal year 1999 will be best remembered for two very important accomplishments: (1) the General Assembly and Governor provided much of the funding needed to build the New Castle County Courthouse (which is currently under construction) as well as for acquisition and improvements of court facilities in Kent and Sussex Counties; and (2) the creation of new judgeships for the Family Court and Court of Common Pleas in Kent and Sussex Counties.

I want to express my thanks to the Governor, the members of the General Assembly and the judiciary for their tireless dedication to justice this past year. The quality of life for citizens of Delaware, as well as our national reputation, will grow as we continue to strive for excellence and increase our efforts to build public trust and confidence in the judicial system.

Respectfully,

E. Norman Veasey Chief Justice

Highlights and Developments

COURT FACILITIES

lin boards

New Castle County Courthouse

Significant progress was made in FY1999 towards building a new court facility in Wilmington. During the year, architects, engineers, interior designers and a construction manager were selected for the justice center project. The official ground-

breaking ceremony was held on May 18, 1999 for the New Castle County Courthouse and was attended by numerous judges and state officials.

The Executive Committee, established by the FY 1998 Bond Bill, continued to oversee all aspects of the building program. The Executive Committee consists of the co-chairs to the Joint Legislative Committee on Capital Improvement Programs, respective chairs of the senate and house judiciary committees, two members of the judiciary appointed by the Chief Justice, and three members of the executive branch including the Secretary of Administrative Services, the Director of Division of Facilities Management and the State Budget Director.

The FY 2000 Bond Bill appropriated \$60 million for the construction and design of the New Castle County Courthouse.

Kent County Courthouse

Planning and evaluation of space needs for the judiciary in Kent County continued in FY 1999.

On May 28, 1999, a final report entitled, *Program Analysis and Master Plan for the Kent County Courthouse*, was issued. The master plan recommended the acquisition of the Kent County Courthouse along with a multi-phase approach to the expansion and renovation of the facility. Along with the purchase of the courthouse, the master plan recommended the acquisition of the O'Brien building and an addition to the existing courthouse.

This past year also saw incremental improvements to the courthouse with renovations being completed in the basement. FY 2000 plans include continued renovations and

relocation of the law library to the basement of the adjacent O'Brien Building.

Sussex County Courthouse

The FY 2000 Bond Bill appropriated \$7 million for the continuing renovation of the Sussex County Courthouses which was

purchased by the state in 1997. Key officials from the Department of Administrative Services and the Courthouse Space Planning Committee, chaired by Resident Judge William Swain Lee, continue to work diligently with space planners and architects in allocating space within the existing facility. In FY 1999, the State also contracted to purchase the Wilmington Trust Building located on The Circle in Georgetown. Once renovated, this building will house the Supreme Court and Court of Chancery in Sussex County.

Justice of the Peace Court

Fiscal Year 1999 marked another year of significant progress for Justice of the Peace Court building projects. In July of 1998, Court 20, the Wilmington criminal—traffic court, moved into a newly renovated leased facility at the

Public Safety Building located on North Walnut Street in Wilmington. Court 2, located near Lewes, moved into a new built-to-suit facility in August of 1998.

Significant expansion of Court 11 in New Castle was accomplished in December of 1998 by moving the Administrative Office to the newly renovated leased facility at 30 Parkway Circle in New Castle.

A new state-owned facility for Justice of the Peace Courts 7 and 16 and the Voluntary Assessment Center was completed in May of 1999. This new facility was a significant improvement over the old building which the Court had occupied for a number of years in a former railroad station in Dover.

In June of 1999, Court 15, a criminal-traffic court, moved into a newly renovated leased facility at 130 Hickman Road in Claymont.

Certified Court Interpreters' Program

Language barriers are preventing millions of non-English-speaking Americans from receiving equal access to the judicial system. During Fiscal Year 1999, the Administrative Office of the Courts received a \$10,000 grant from the Criminal Justice Council to expand the Certified Court Interpreters' Program, which is designed to provide qualified interpreters to meet the judicial needs of growing ethnic populations.

Two orientation sessions were held statewide for 40

prospective interpreters. The tests were administered to Spanish interpreters in two phases, the first consisting of sight and simultaneous interpreting, and the second phase for consecutive interpreting. Twenty-seven applicants were tested in Phase I and four passed. Phase II will be conducted in October, 1999.

A brochure detailing the program and qualifications for interpreters was developed in both English and Spanish and circulated throughout the State.

Highlights and Developments

Staff Training and Devel opment

During fiscal Staff Training and Program offered training classes to year 1999, the Development 13 different judicial branch

staff. Training topics included: Code of Conduct, Diversity, Computer Training (four software applications), Customer Service, Orientation for New Court Employees, and conferences for court managers, supervisors, support staff, and clerks.

The Staff Training and Development Program also provided funding for 15 different court managers and/or supervisors to attend the FrontLine Leadership training series offered by the Training and Development Department of the State Personnel Office.

The Staff Training and Development Program is managed by the Training and Staff Development Officer in the Administrative Office of the Courts. Liaisons from each of the six state courts, as well as staff of the Administrative Office of the Courts, serve on the Staff Training Advisory Board. The board identifies and coordinates staff training initiatives.

Courses	Sessions	Participants
Balancing Differences in the Workplace	8	93
Code of Conduct for Non-judicial Staff	8	584
Court Clerks Conference	1	61
Court Managers & Supervisors Conference	1	25
Computer Training	21	133
Giving Good Advice with- out Giving Legal Advice	2	109
Orientation for New Court Employees	3	64
Support Staff Conference	1	50
Customer Service	16	333
Relationship Strategies	3	10
TOTAL	61	1,463

Technology Update

Technology Policy Committee

Chief Justice E. Norman Veasey established the Technology Policy Committee, a subcommittee of the Executive Committee of the Judicial Conference. This group, consisting of the presiding judges and court administrators from the Superior Court, Court of Common Pleas, Family Court, and Justice of the Peace Court, provides leadership and policy oversight to technological initiatives of the judicial branch. With the end of the moratorium on new projects, the committee will steer the work of technology staff toward the most important priorities.

Judicial Branch Technology Plan

Understanding the need to migrate from an obsolete hardware and software environment, the Administrative Office of the Courts developed a three-year plan to stabilize existing systems prior to moving to a client/server platform. Four steps are essential to success in this transition: improved infrastructure maintenance, better court operations support, enhanced systems development methodologies, and strengthened relationships with DELJIS.

Substantial success with implementation of the plan already can be demonstrated. Efforts to

strengthen the JIC help desk operation have resulted in the hiring of a help desk manager and the reassignment of vacant positions to assist with important user support functions.

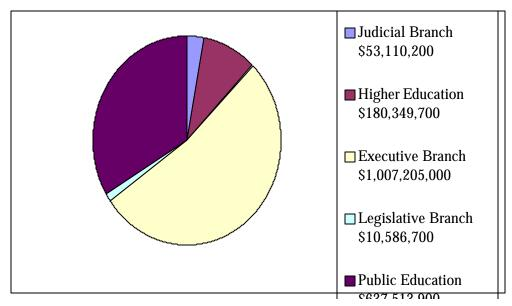
Other Developments

During FY 1999, a financial management team was established at the JIC. Y2k testing of case management and other software and hardware was a high priority. A computer training facility was designed and is under construction in Sussex County. The search for a new IRM for the JIC also was begun in FY 1999.

DELAWARE GOVERNMENT APPROPRIATIONS*

FISCAL YEAR 1999

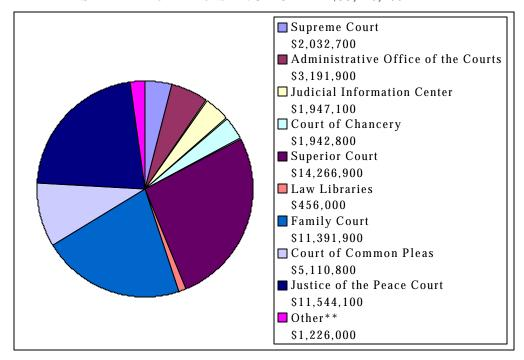
STATE APPROPRIATIONS—TOTAL \$1,888,765,500



DELAWARE GOVERNMENT APPROPRIATIONS*

FISCAL YEAR 1999

STATE APPROPRIATIONS — JUDICIARY \$53,110,200



^{*}The chart reflects state general fund monies only. In addition to those amounts, the Supreme Court received \$65,200, the Family Court received \$2,595,300 and the Violent Crimes Compensation Board received \$2,175,700 in appropriated special funds.

Source: 139th General Assembly, Senate Bill 410.


^{**}Other: Public Guardian 0.7% (\$373,400), Office of State Court Collections Enforcement 0.8% (\$398,000), Foster Care Review Board 0.7% (\$387,900), Educational Surrogate Program 0.1% (\$66,700).

Supreme Court Ourt

Message from the Chief Justice

uring the last fiscal year, the Delaware Supreme Court decided over 500 appeals and original proceedings involving a range of matters, including criminal, business, and constitutional issues of national importance. Despite the increasing complexity of its docket, the Court maintained its excellent record for deciding cases in an impartial and timely manner.

This past fiscal year has been one of renewed commitment and energy to the citizens of Delaware. The Delaware Judiciary is committed to a comprehensive strategic planning process to carry out the mission of fair, prompt, and efficient administration of justice. Initiatives that began this fiscal year and will progress into the next year include implementing the recommendations of the Racial and Ethnic Fairness Task Force, the Gender Fairness Task Force, and the Commission on Courts 2000, developing modern systems to assist our citizens who choose to handle their cases without representation, and the



Chief Justice E. Norman Veasey
Delaware Supreme Court

strengthening and expansion of mediation and other alternatives to time-consuming trials and appeals.

In Fiscal Year 1999, the Court undertook major revisions to the rules and processes governing the Arms of the Court. The goal of these efforts is to serve the needs of the public and to regulate the practice of law in Delaware more fairly and effectively. During the last year, Justice Joseph T. Walsh of the Supreme Court headed a committee that developed a plan to strengthen and streamline the

functioning of the Administrative Office of the Courts as it interacts with the administration of the Supreme Court and the trial courts of Delaware. The Supreme Court has approved that plan. I will work diligently to implement it throughout the next fiscal year and beyond. The groundbreaking for the new New Castle County Courthouse in Wilmington marked another major development in our effort to improve the administration of justice. This facility, designed to house 52 courtrooms and nearly 1,000 staff members, will serve the public in a safe and user-friendly environment that will allow our iudiciary to continue to earn the trust and confidence of our citizens.

The Delaware Judiciary is very thankful to the Governor and the General Assembly for their vision in moving forward with the New Castle County Courthouse, as well as courthouses in Kent and Sussex Counties, in providing adequate budgetary resources, and in authorizing the creation of new judgeships for the Family Court and Court of Common Pleas in

FISCAL YEAR 1999 CASELOAD SUMMARY							
	Pending 6/30/98	Filings	Dispositions	Pending 6/30/99	Change in Pending	% Change in Pending	
Criminal Appeals Civil Appeals Original Applications	113 148 8	232 263 63	203 267 57	142 144 14	+29 -4 +6	+25.7% -2.7% +75.0%	
TOTAL	269	558	527	300	+31	+11.5%	

Kent and Sussex Counties. The Judiciary will move forward aggressively by using those resources, state-of-the-art technology, and improved expertise to provide the citizens of our state with a modern and effective administration of the court system.

In May, I led the Delaware delegation to the national summit in Washington, D.C. on public trust and confidence in the judicial system. The conference focused on building trust and confidence by demystifying court processes through public education and performing at the highest levels of competence and efficiency attainable. The Delaware judiciary will actively participate in working to implement the goals of the conference. Delaware joins in the commitment of judiciaries around the nation to ensure that all citizens. regardless of race, gender, or other status receive equal access to prompt, inexpensive, and fair justice. As the incoming president of the national Conference of Chief Justices, I believe that Delaware should assume a national leadership position in building trust and confidence in the Judiciary. My goal is to see to it that this is accomplished.



JUDGESHIPS

- **Justice Randy J. Holland** took the oath of office for a second term as a justice of the Supreme Court on February 7, 1999.
- Vice Chancellor Leo E. Strine, Jr. began his initial term on the Court of Chancery on November 9, 1998.
- Resident Judge James T. Vaughn, Jr. began his initial term on the Superior Court of Kent County on October 28, 1998.
- The Honorable William L. Witham, Jr. took the oath of office as an associate judge of the Superior Court on February 18, 1999.
- The Honorable Richard F. Stokes left his position as a judge on the Court of Common Pleas and joined the Superior Court on March 23, 1999.
- The Honorable Peter B. Jones joined the Family Court on July 24, 1998, filling the vacancy left by the retirement of Judge Battle R. Robinson.
- **Judge Rosemary B. Beauregard** took the oath of office on April 23, 1999, filling the vacancy left on the Court of Common Pleas with the departure of Judge Stokes.
- Chief Magistrate Patricia W. Griffin began a new term as Chief Magistrate for the Justice of the Peace Courts when she took the oath of office on June 25, 1999.



Supreme Court

Seated (left to right)
Justice Joseph T. Walsh
Chief Justice E. Norman Veasey
Justice Randy J. Holland

Standing (left to right)

Justice Maurice A. Hartnett, III

Justice Carolyn Berger

Court of Chancery

Message from the Chancellor

he past twelve months have been a dynamic time for the Court of Chancery, as the Court has undergone changes in personnel and technology and looks forward to occupying new physical quarters that will enhance its ability to provide efficient and just resolution of the controversies before it, despite an increasing caseload.

Following the retirement last year of Vice Chancellor Bernard Balick, Leo E. Strine, Jr., was appointed Vice Chancellor of this Court. Previously, Vice Chancellor Strine had served as counsel to the Governor of the State of Delaware and as a corporate litigator at Skadden Arps Slate Meagher & Flom. The Court also lost its master, Richard C. Kiger, who had served in that position for fourteen years. On January 1, 1999, Master Kiger was appointed Chief Deputy Register of Wills of New Castle County. I appointed Sam Glasscock III as Master in Chancery in January 1999.

In order to serve practitioners



Chancellor William B. Chandler III
Delaware Court of Chancery

and the public better, the Court of Chancery has made an ongoing effort to employ internet technology. Currently the Court, through private vendors and with the help of practitioners and academics, has made docket information and pleadings available over the internet for most civil and miscellaneous actions filed in New Castle County (see www.virtualdocket. com and www.marketspan.com). Plans for bringing Kent and Sussex Counties on board are underway. In addition, with the

help of Widener University
School of Law and other
participants, the Court helped
launch the Delaware Corporate
Law Clearinghouse (see http://
corporate-law.widener.edu). This
internet site currently features
selected published and
unpublished opinions, mo tions,
and briefs. When fully
developed, the site will feature
comprehensive docket
information. This site is available
to the public and free to all users.

Early this year, this Court had the bittersweet opportunity to honor the passing of one of its most illustrious alumni, the Honorable Collins Seitz. Judge Seitz, of the United States Court of Appeals for the Third Circuit, and formerly Chancellor and Vice Chancellor of this Court, famed jurist and civil-rights pioneer, died in 1998. He was honored at a special joint session of the Third Circuit, the Delaware Supreme Court and this Court on January 29, 1999, with Associate Justice David Souter of the United States Supreme Court presiding. At that

FISCAL YEAR 1999 CASELOAD SUMMARY								
	Pending 6/30/98	Filings	Dispositions	Pending 6/30/99	Change in Pending	% Change in Pending		
New Castle County Kent County Sussex County	7,433 2,545 2,120	2,967 524 861	2,771 478 841	7,629 2,591 2,140	+196 +46 +20	+2.6% +1.8% +0.9%		
STATE	12,098	4,352	4,090	12,360	+262	+2.2%		

ceremony, Judge Seitz' son, Collins Seitz, Jr., Esquire, presented his father's portrait to the Court. The portrait is now displayed in Chancery Courtroom #107, where it serves as a reminder not only of Judge Seitz' contribution to the law, but of what a court of equity can and must be.

Finally, in New Castle and Sussex Counties, the Court is looking forward to occupying new quarters. Ground was broken for the New Castle County Courthouse on May 18, 1999, and the State has acquired a site on The Circle in Georgetown and is in the process of planning and constructing a new Chancery Courthouse on that site. The new Sussex and New Castle courthouses will help this Court to deal efficiently with its expanding caseload while maintaining a high level of service to practitioners and to the public.



Court of Chancery

(left to right)
Vice Chancellor Stephen P. Lamb
Vice Chancellor Jack B. Jacobs
Chancellor William B. Chandler III
Vice Chancellor Myron T. Steele
Vice Chancellor Leo E. Strine, Jr.

CONTINUING JUDICIAL EDUCATION

Through the Continuing Judicial Education Program administered by the Administrative Office of the Courts, the judiciary continued the practice of attending conferences on both a national and local level.

The Delaware and Maryland judiciaries sponsored a program entitled, "Genetics in the Courtroom," October 28-30, 1998 at the Sheraton Hotel, Ocean City, Maryland. This conference marked the first time that the Delaware judiciary had met with another state's judiciary for the annual judicial education program. The speakers at the conference included Dr. David Mallott and Dr. Joann A. Boughman of the University of Maryland, noted genetist Dr. Mahlon Hoagland, artist Bert Dodson, Dr. J. Craig Venter, President of Celera Genomics Corporation, Dr. Franklin Zweig, President, Einstein Institute for Science, Health and the Courts, and Commissioner Paul Miller of the U.S. Equal Employment Opportunity Commission. Members of the Delaware and Maryland judiciary served as panelists during the program and as moderators in the adjudication clinics.

The annual Bench and Bar Conference was held June 2, 1999 at the First USA Riverfront Conference Center, Wilmington. The educational program focused on the Year 2025 and what will be the role of the Bench and Bar. Madame Justice Rosalie Abella, Court of Appeals for Ontario, Canada, spoke on the "Future of Professionalism" and Professor Frederic I. Lederer, Marshall-Wythe School of Law College of William and Mary, detailed the "Anatomy of the Trial and Demonstrative Evidence in the New Millennium."

Superior Court Superior Court

Message from the President Judge

uring this year, the
Superior Court lost a superb jurist
and good friend to so many
throughout Delaware. On August
15, 1998, Kent County Resident
Judge N. Maxson Terry, Jr. died
suddenly after presiding at a
marriage ceremony. Max will be
greatly missed.

Three new and well-qualified judges have joined the Court. The Honorable James T. Vaughn, Jr. was sworn in to succeed Resident Judge Terry. The Honorable William L. Witham, Jr. was sworn in as a judge in Kent County and the Honorable Richard F. Stokes was sworn in as a judge in Sussex County. The Court now has the strength of nineteen Judges. And while the Superior Court's traditions can be traced to the 1600s, we are embracing new methods and modern technologies so we may serve the people better.

Our nationally known drug court continues to set the example for visitors from around the nation and beyond that teamwork between treatment professionals and the criminal justice system works. As the first statewide drug



President Judge Henry duPont Ridgely Superior Court of Delaware

court in the country, we completed our fifth full year of operation. More than 750 druginvolved criminal defendants graduated from the program during the last two years. All graduates, some who have been hard core drug users for many years, have tested negative for a minimum period of six months and have successfully completed other program requirements to become eligible for graduation. We intend to push the effort forward to reduce crime, recidivism, and the need to incarcerate.

The Court has constructed an experimental, high-tech, state-of-

the-art courtroom using rented space adjacent to the Herrmann Courthouse. Known as the *e-Courtroom*, it is the result of a joint venture between the Court, the Delaware State Bar Association, and Ameristar, a private sector supplier of hardware. This project is providing many important lessons in courtroom design for the new New Castle County courthouse.

Real time reporting, which is comparable to closed captioning on television, is a major advance in the field of court reporting. This technology is in daily use to assist the hearing impaired. This technology allows Judges to mark testimony for future reference and it expedites transcript preparation.

A digital recording system has been installed in one courtroom in each county to record proceedings for which a transcript request is unlikely. It allows judges to review the record at their desks on our computer network and enhances accurate data entry of case information outside the courtroom.

A bar code-based file labeling and tracking system has been installed in each prothonotary's office. File labels are generated

FISCAL YEAR 1999 CASELOAD SUMMARY								
	Pending 6/30/98	Filings	Dispositions	Pending 6/30/99	Change in Pending	% Change in Pending		
New Castle County Kent County Sussex County	10,372 1,898 1,402	11,502 2,604 2,760	10,783 2,639 2,648	11,091 1,863 1,514	+719 -35 +112	+6.9% -1.8% +8.0%		
STATE	13,672	16,866	16,070	14,468	+796	+5.8%		

using system data and are affixed by machine, instead of by hand.

The Court is involved in two major automation projects which will increase efficiency of operations. The Automated Sentence Order Project (ASOP) and the Drug Court Information System (DCIS) will come online in Fiscal Year 2000.

The Court continued its efforts to find new ways to increase the amount collected of restitution owed to victims of crime as well as the collection of fines, costs and other criminal assessments. In cooperation with the Division of Audit and Recovery of the Department of Health and Social Services, the Court has instituted a contempt hearings process for defendants convicted of welfare fraud who have failed to pay restitution to the State. This innovative joint venture will soon be featured in an article in the national journal of the United Council on Welfare Fraud.

The Court has instituted hearings to intercept money seized by arresting police departments which is subject to forfeiture. Forfeited money is then diverted to the payment of restitution and other criminal assessments. This initiative has been a cooperative effort between the Court and the



Department of Justice.

Meanwhile, the tax intercept system, which was established several years ago in cooperation with the Department of Finance, continues to produce benefits. The system identifies people who are due a State of Delaware tax refund and who also have outstanding fines, costs or restitution obligations. This program has generated \$200,000 per year for the last three years. With this success comes a heavy workload, however. During 1999 alone, the Court will process 1,400 intercepts, more than 100 appeals, and will conduct 25 formal appeal hearings.

Enforcement of the Court's orders is essential to the administration of justice. This includes sentence orders that provide specific conditions of

probation. For two years now the Court has participated in Operation Safe Streets, where probation officers accompany police officers during evening patrols of high crime and drug use areas in search of probationers who are violating curfews or other conditions of their probation. This program has been widely credited for a substantial reduction in the number of shootings in Wilmington. Operation Safe Streets was expanded to Kent and Sussex counties during Fiscal 1999.

We continue to recognize the importance of Alternative Dispute Resolution (ADR) as a process less formal than the courtroom to resolve certain disputes quickly and on a cost effective basis. As part of our long-term commitment to the use of ADR, the Court enforces both mandatory arbitration and mediation which have resolved many cases without the need for a trial.

The hard work of many individuals is responsible for these many accomplishments and the daily administration of justice in Delaware's major criminal and civil cases. We are looking forward to the challenges of the next millennium with a focus on the consumers of our services and a steady determination to build on our success.



Superior Court

Seated (left to right)

Associate Judge John E. Babiarz, Jr. Resident Judge Vincent A. Bifferato President Judge Henry du Pont Ridgely Associate Judge Richard S. Gebelein Resident Judge William Swain Lee

Middle (left to right)

Associate Judge Charles H. Toliver, IV Associate Judge Jerome O. Herlihy Associate Judge Susan C. Del Pesco Associate Judge William T. Quillen Associate Judge Norman A. Barron Associate Judge T. Henley Graves Associate Judge Carl Goldstein

Back (left to right)

Associate Judge William L. Witham, Jr.
Associate Judge William C. Carpenter, Jr.
Associate Judge Richard R. Cooch
Associate Judge Haile L. Alford
Associate Judge Fred S. Silverman
Associate Judge James T. Vaughn, Jr.
Associate Judge Richard F. Stokes.

Family Court Family Court

Message from the Chief Judge

he Family Court continued its history of administering justice in Fiscal Year 1999, handling a record high number of 58,200 cases filed with only a minimal increase in the pending caseload, through creative and innovative judicial management. Equally important as hearing and deciding matters of delinquency, crime, and domestic relations, the Court spent considerable time and energy on internal management. The key word to describe the focus of the Family Court in Fiscal Year 1999 was "Assessment".

The judges of the Family Court welcomed the opportunity to take a close look from outside and within as we prepare to address the problems of family and juvenile justice in the 21st century. Some projects continued from the previous year and others were initiated in Fiscal Year 1999, all with the goal of continuing and



Chief Judge Vincent J. Poppiti
Family Court of Delaware

improving the excellence that has earned the Family Court of the State of Delaware its position of leadership and prominence across the country. Some of the highlights of effective programs and changes implemented in the previous year include the following:

Internal Operating
Procedures: The Special
Committee on Family Court
Internal Operating Procedures,
appointed by the Supreme Court
and chaired by R. Franklin

Balotti, Esquire, completed its report in March 1999. The sixty-five recommendations contained in the report present an innovative method of judicial case management, identifying time standards specific to each type of case.

Court Improvement

Project: The federally funded multi-year assessment and implementation project has developed a comprehensive and collaborative model for handling dependency and neglect, termination of parental rights, and adoption cases. The initial steps in restructuring were successful in reducing scheduling delays by up to one year in termination of parental rights cases.

Trial Court Performance Standards: The State Justice Institute acknowledged the leadership position of the Family Court in awarding a grant to the Court to develop Trial Court

FISCAL YEAR 1999 CASELOAD SUMMARY								
	Pending 6/30/98	Filings	Dispositions	Pending 6/30/99	Change in Pending	% Change in Pending		
New Castle County Kent County Sussex County	5,636 2,390 2,984	34,817 11,020 12,366	32,738 11,530 12,370	7,715 1,880 2,980	+2,079 -510 -4	+36.9% -21.3% -0.1%		
STATE	11,010	58,203	56,638	12,575	+1,565	+14.2%		

Performance Standards for Unified Family Courts. The committee of judges, commissioners, and staff members worked throughout the year with Dr. Ingo Keilitz, author of the original standards, to develop the best practices for established and emerging family courts. The work product is scheduled for national release in December 1999.

Services for Self-Represented Litigants: In a snapshot study of all its cases, the Court found that in civil cases other than child support, over 70% of the litigants are self represented. A position was dedicated to developing a comprehensive program for selfrepresented litigants to gain access to the information and forms necessary to pursue their actions in Family Court. A web site facilitating this effort is open at http://courts.state.de.us/family/ family.



Court Watch: A project using graduate level students from the University of Delaware received special training to conduct an evaluation of judicial officer performance from a non-lawyer's perspective.

Victim Safety Pager System:

An internal pager system was installed in each courthouse to separate victims from alleged perpetrators prior to trial.

Juvenile Drug Court: The first statewide juvenile drug court in the nation was established in the Family Court in each county. The evaluation of the program received national recognition

Domestic Violence Case Processing Study: Researchers from the University of Delaware conducted an eighteen-month study of Domestic Violence Case Processing in the Family Court. The comparison of the court process for 1990 and 1996 led the researchers to conclude that the Family Court had improved significantly in spite of the dramatic increase in domestic violence cases.

Juvenile Offender Accountability Project: Grant funded positions deal swiftly with violations of probation by serious juvenile offenders. A postsentence monitor ensures offender and probation department compliance with judicial orders.

The exciting studies, recommendations, and initiatives of Fiscal Year 1999 hold great promise for the coming year as the Court prioritizes and implements those changes that will have the greatest positive effects for those who use the Family Court.



Family Court

Seated (left to right)
Associate Judge Aida Waserstein
Associate Judge Kenneth M. Millman
Chief Judge Vincent J. Poppiti
Associate Judge Peggy L. Ableman
Associate Judge Jay H. Conner

Standing (left to right)
Associate Judge Alison Whitmer Tumas
Associate Judge Mark D. Buckworth
Associate Judge William N. Nicholas
Associate Judge Peter B. Jones
Associate Judge William L. Chapman, Jr.
Associate Judge Chandlee Johnson Kuhn
Associate Judge Barbara D. Crowell
Associate Judge William J. Walls, Jr.

Court of Common Pleas

Message from the Chief Judge

he Court has experienced several significant changes in the last few years. The merger of the City of Wilmington Municipal Court into the Court of Common Pleas has increased the Court's size and caseload. In New Castle County, although the Court continues to actively manage its caseload with the use of specialized case review and trial calendars, the number of cases filed in recent years has significantly increased the time to dispose of cases. The Court has also experienced large caseload increases in Kent and Sussex Counties. Such increases required the Court to seek additional judges. In each of the counties, Court staff and facilities are strained to manage the workload.

The Court is especially pleased to welcome its newest judge, the Honorable Rosemary Betts Beauregard. She became the first woman to preside on the



Chief Judge Alex J. Smalls
Delaware Court of Common Pleas

Court of Common Pleas bench. The Court also welcomes Commissioner Joseph Whitmore Maybee, who serves in Kent and Sussex counties.

In addition to these new judicial officers, the Court is pleased to report a number of significant accomplishments. The Drug Diversion Program, which boasts only a 10% termination rate, is in its second year and progressing well with an average enrollment of 200 participants. Consistent with its strategic plan of promoting access to justice and

improving service to the public, the Court installed public access computers in all three counties. An information booth was opened in New Castle County, and is handling hundreds of weekly inquiries. The Court is now taking credit cards for payments of fines, making it easier for customers to meet financial obligations and reducing the number of installment accounts. The Court began participation in a tax intercept program. Many Court forms and signs were translated into Spanish to provide improved access for non-English speaking litigants. Improvements were also made to many forms and instructions to assist pro se litigants.

Security was enhanced in all three counties through the installation of additional panic alarms and closed circuit TV cameras. The Court expanded its use of videophone technology,

FISCAL YEAR 1999 CASELOAD SUMMARY								
	Pending 6/30/98	Filings	Dispositions	Pending 6/30/99	Change in Pending	% Change in Pending		
New Castle County Kent County Sussex County	18,055 4,439 5,430	36,002 15,871 20,636	30,476 15,136 20,280	23,581 5,174 5,786	+5,526 +735 +356	+30.6% +16.6% +6.6%		
STATE	27,924	72,509	65,892	34,541	+6,617	+23.7%		

of prisoners brought to the courthouses daily.

To strengthen its organizational efficiency, the Court published a Criminal Case Management Users' Manual for Court staff. It also began production of Court notices

from an off-site location, reducing staff time involved in mailing notices to Court litigants, and resulting in significant cost savings to the State. The National Center for State Courts completed a study of the clerk's office in each county.

Steps are being taken to analyze the results of the study and begin implementation. This will continue the Court's ongoing strategic planning efforts.



Court of Common Pleas

Seated (left to right)
Judge Merrill C. Trader
Chief Judge Alex J. Smalls
Judge Alfred Fraczkowski

Standing (left to right)
Judge William C. Bradley, Jr.
Judge Rosemary B. Beauregard
Judge J. Paul James
Judge John K. Welch

Judicial Branch Employee of the Year Award

Since FY1991, the Judicial Branch Employee of the Year award has been presented annually to one staff member selected for his or her outstanding public service. This year, the award went to Angeline Pineault, Clerk of the Court I, of the Court of Common Pleas. Ms. Pineault was the 1998 recipient of this honor for distinguished and dedicated service to litigants and customers of the court.

Through her 35-year career, Angeline grew along with the Court of Common Pleas earning promotions and ultimately achieving a top position in the New

Castle County Civil Section. In 1995, she assumed statewide responsibility for the Court's accounting activities as they moved from a manual to an automated financial management system and recently took responsibility for the 24,000 collection cases acquired from the Wilmington Municipal Court. Ms. Pineault was also recognized for her training efforts and aiding victims in handling restitution problems.

Chief Judge Alex J. Smalls and State Court Administrator, Lawrence P. Webster presented the award to Ms. Pineault at a ceremony held on May 7, 1999 in Wilmington.

Justice of the Peace Court

Message from the Chief Magistrate

ith the end of fiscal year 1999, the Justice of the Peace Court completed, or was on its way to completing, 90% of its building project, which was instituted in the mid 1980s, and reinvigorated in 1995. The purpose of the JP Court building project is to ensure that all Justice of the Peace Courts are located in dignified, secure and accessible facilities. In FY 1999, the following building projects were accomplished:

- new J.P. Court 20 opened in downtown Wilmington in July 1998:
- Court 2 moved to a new location in Rehoboth Beach in August;
- Court 11 was expanded with the relocation of the JP Court Administrative Offices in December:
- Courts 7, 16 and the Voluntary Assessment Center (VAC) moved to a new state-owned facility in Dover in May 1999;
- Court 15 relocated to a new facility in North Wilmington, also in May; and
- negotiations continued for land between Harrington and Milford to implement the merger of



Chief Magistrate
Patricia Walther Griffin
Delaware Justice of the Peace Court

Courts 5 and 6 into a 16-hour court facility.

Only Court 11 in New Castle and Court 1 in Millsboro remain in need of new facilities. The new facilities provide a better place for court staff to work and the public to use and enhance the Court's appearance of professionalism.

In addition to building construction and coordination of the court moves, the Justice of the Peace Court continued to focus on its strategic planning initiatives,

including:

- the implementation of a training program for new clerks;
- work on an automated civil case management system;
- enhancement of internal communications by regular administrative visits to courts;
- adoption of uniforms for constables and the drafting of a constable handbook to enhance security and professionalism;
- work on the Court's records retention schedule; and
- the completion of internal reviews of the VAC, Administrative Office and Staffing Standards Analysis (on allocation of staff resources and resource needs), in conjunction with the National Center for State Courts.

Significant strides were made in FY 1999 in the strategic goal of providing more public information, with the completion of a video and brochure on landlord/tenant (summary possession) procedures (funded by the State Justice Institute), efforts of the JP Court Speakers Bureau, and the development of a brochure on the Rules of

FISCAL YEAR 1999 CASELOAD SUMMARY								
	Pending 6/30/98	Filings	Disposi- tions	Pending 6/30/99	Change in Pending	% Change in Pending		Capias Cleared
Criminal Appeals Civil Appeals	36,535 5,585	340,585 30,865	339,765 29,112	37,355 7,338	+820 +1,753	+2,2% +31.4%	Superior Family CCP	2,880 2,616 9,999
TOTAL	42,120	371,450	368,877	44,693	+2,573	+6.1%	TOTAL	15,495

Evidence and the Court's website.

With the opening of the Truancy Court in Kent County in October 1998, the JP Truancy Court expanded to operate on a statewide basis. Following the drug court concept, the Truancy Court focuses on solving truancy issues with continued interaction with truant students and their parents and is strongly supported by visiting teachers and others involved with truancy problems. The Truancy Court, with its use of a new approach to combat truancy in Delaware, sparked the interest of the Governor, who visited it in July 1998. The Truancy Court Coordinator, a position that was created and filled in FY 1999, coordinates the Truancy Court program statewide.

Although there was much positive progress in the Justice of the Peace Court in FY1999, the Court experienced difficulties adjusting to significant caseload increases, particularly in New Castle County. (A significant



contributing factor was the May 1998 merger of the Municipal Court in Wilmington with the JP Court and the Court of Common Pleas). The Court's criminal and traffic caseload increased in FY1999 by 58,503 cases, for a total of 340,585 criminal and traffic cases statewide (or a 21% increase from the previous year). New Castle County handled 30,756 more criminal and traffic cases than last year, representing a 38% increase from the previous

year. The Court's overall caseload topped 371,000 cases in FY 1999. Considering that J.P. Court 11, the 24-hour court in New Castle County, handled more than 50,000 cases by itself in FY 1999, it is not unexpected that difficulties would arise. To relieve the burden on Court 11 after hours, the Court received additional staff and judges for FY 2000 to expand Court 20 to a 24-hour court.

A final highlight of FY 1999 was the selection of Deborah Long, court manager of Courts 17 and 19, as the Justice of the Peace Court Employee of the Year. She, along with the previous recipients of this award and many others who have not yet been recognized, provide living proof by their actions that excellence continues to exist in state government. Debbie was recognized for her exceptional initiative, leadership and achievement, both for her work as a court manager and as a major player in the Justice of the Peace Court civil automation effort.

CHIEF JUSTICE'S AWARD FOR OUTSTANDING JUDICIAL SERVICE PRESENTED TO CHIEF MAGISTRATE PATRICIA WALTHER GRIFFIN

Chief Justice E. Norman Veasey presented the Fourth Annual Chief Justice's Award for Outstanding Judicial Service to Chief Magistrate Patricia Walther Griffin of the Justice of the Peace Courts at a meeting of the Delaware Judicial Conference on October 28, 1998.

Judge Griffin was nominated by Judge Norman A. Barron, Delaware's Chief Magistrate from 1980 until 1988. Judge Barron cited the superb performance of Judge Griffin's duties which included not only her management of the 58 judges in the Justice of the Peace Court but also her time spent hearing cases in the nineteen Justice of the Peace Courts statewide. He noted the numerous scholarly memoranda of law issued to the Justices of the Peace by Judge Griffin as well as the mandatory legal education program that she established.

Chief Justice Veasey particularly noted with appreciated Judge Griffin's work as chair of the Administrative Enhancement Committee that evaluated the Administrative Office of the Courts and her work as co-chair of the subcommittee of the Executive Committee on Technology.

The chief justice remarked that "Judge Griffin is an incredibly talented and conscientious person who willingly accepts added responsibilities and has, in doing so, enhanced justice in Delaware."



Justice of the Peace Court

KENT COUNTY

(left to right):

Judge Margaret Barrett,
Deputy Chief Magistrate Charles Stump
Judge Ernst Arndt
Judge Frederick Dewey, Jr.
Judge Harvey Leighty
Judge Fred Lord
Judge Russell Rash

Not Pictured:

Judge Karen Bundek, Judge James Murray Judge Ellis Parrott, Judge Agnes Pennella Judge Robert Wall, Jr.

NEW CASTLE COUNTY

Seated (left to right):

Judge Roger Barton, Judge Lawrence Fitchett, Judge Nancy Roberts, Judge Kathleen Lucas, Judge Clarence Bennett, Deputy Chief Magistrate Bonita Lee, Judge Joseph Schiavi

Standing (left to right):

Judge Paul Smith, Judge Terry Smith, Judge William Moser, Judge James Tull, Judge David Skelley, Judge Edward Poling, Judge Thomas Brown, Judge Wayne Hanby, Judge Thomas Kenney

Not Pictured:

Judge Robert Armstrong, Judge Thomas Cole, Judge Richard Douglas, Judge Sean McCormick, Judge Stanley Petraschuk, Judge Katharine Ross, Judge Rosalie Rutkowski, Judge Vernon Taylor, Judge Rosalind Toulson



SUSSEX COUNTY

Seated (left to right):

Deputy Chief Magistrate Sheila Blakely, Judge Jeni Coffelt, Judge Marcealeate Ruffin, Judge Edward Davis, Judge Margarett Barrett (Kent County), Judge O'Bier

Standing (left to right):

Judge Richard Comly, Judge William Wood, Judge John Hudson, Judge John Martin, Judge William Hopkins, Jr., Judge Joseph Melson, Jr,. Judge Howard Mulvaney, III, Judge William Boddy, III, Judge John McKenzie

Not Pictured:

Judge William Brittingham, Judge Herman Hagan Judge Jana Mollohan

Alderman's Courts

Alderman Harld Britton Barber, *Bethany Beach*Alderman Francis J. Pryal, *Bethany Beach*Alderman David B. Striegel, *Delmar*Sr. Alderman Marvin Guberman, *Dewey Beach*Assistant Alderman Roger Mallet, *Dewey Beach*Alderman Paul H. Sheridan, *Laurel*Chief Alderman Loreto P. Rufo, *Newark*Assistant Alderman Robert P. Welshmer, *Newark*Alderman Joyce Nolan, *Newport*Assistant Alderman Barry Newstadt, *Neport*Alderman Melanie M. Nooney, *Ocean View*Alderman Michael J. DeFiore, *Rehoboth Beach*




FISCAL YEAR 1999 TOTAL CASES CASELOAD SUMMARY*							
Pending 6/30/98 Filings Dispositions Pending Change in % Charge in Pending in Pending Pending in Pending Pendi							
NEW CASTLE COUNTY							
Newark Newport	4,836 N/A	10,976 N/A	10,569 N/A	5,243 N/A	+407 N/A	+8.4% N/A	
SUSSEX COUNTY							
Bethany Beach	N/A	N/A	N/A	N/A	N/A	N/A	
Delmar	407	1,540	1,368	579	+172	+42.3%	
Dewey Beach	0	1,303	1,303	0	0		
Laurel	66	1,390	1,184	272	+206	+312.1%	
Ocean View	0	0	0	0	0		
Rehoboth Beach	229	2,003	2,039	193	-36	-15.7%	
STATE	5,538	17,212	16,463	6,287	+749	+13.5%	

^{*}The unit of count for criminal and traffic cases is the charge. For example, a defendant with three charges disposed of is counted as three dispositions.



PUBLISHED BY THE
ADMINISTRATIVE OFFICE OF THE COURTS
820 N. FRENCH STREET
11TH FLOOR
WILMINGTON, DE 19801
302-577-2480



Statistical Report of the Delaware Judiciary



Fiscal Year 1999





1999 Statistical Report of the Delaware Judiciary



Prepared by the Administrative Office of the Courts 820 N. French Street 11th Floor Wilmington, DE 19801 302-577-2480

E. Norman Veasey Chief Justice Supreme Court of Delaware E. Norman Veasey Chief Justice



SUPREME COURT OF DELAWARE

December 1999

To Governor Thomas R. Carper, Members of the General Assembly, and Citizens of the State of Delaware:

It is my honor to present the 1999 Annual Report of the Delaware Judiciary. Because of the excellent relationships among the executive, legislative, and judicial branches of government, and the hard work of judges and court staff at every level, there have been major accomplishments in the past fiscal year.

More cases than ever before have been presented to the judicial branch in fiscal year 1999, and more work has been completed than in any prior year. This continuous growth in workload—not only in the sheer number of cases, but also in their complexity—has been a challenge to the dedicated and energetic judicial officers and staff of our State. They deserve our thanks and praise for their unceasing efforts to administer justice to all of the citizens of Delaware.

Perhaps fiscal year 1999 will be best remembered for two very important accomplishments: (1) the General Assembly and Governor provided much of the funding needed to build the New Castle County Courthouse (which is well under construction) as well as for acquisition and improvements of court facilities in Kent and Sussex Counties; and (2) the creation of new judgeships for the Family Court and Court of Common Pleas in Kent and Sussex Counties.

I want to express my thanks to the Governor, the members of the General Assembly and the judiciary for their tireless dedication to justice this past year. The quality of life for citizens of Delaware, as well as our national reputation, will grow as we continue to strive for excellence and increase our efforts to build public trust and confidence in the judicial system.

Respectfully,

E. Norman Veasey Chief Justice Supreme Court of Delaware

TABLE OF CONTENTS

OVERVIEW OF THE DELAWARE COURT SYSTEM
Introduction to the Delaware Court System
Appeals and Transfers Chart
Administrative Authority & Funding Chart
The Delaware Court System Chart
FISCAL YEAR 1999 OVERVIEW
Summary of Judicial Budgets
Court Generated Revenue
Government Appropriations
SUPREME COURT 19
COURT OF CHANCERY
SUPERIOR COURT
FAMILY COURT 59
COURT OF COMMON PLEAS. 7
JUSTICE OF THE PEACE COURT
ALDERMAN'S COURTS

Introduction to the Delaware Court System

COURT ORGANIZATION AND JURISDICTION



The Delaware judiciary is composed of the Supreme Court, the Court of Chancery, the Superior Court, the Family Court, the Court of Common Pleas, the Justice of the Peace Court, the Alderman's Courts, and related judicial agencies.

In terms of interrelationships among the courts, the Delaware Court system is similar to a pyramid. The Justice of the Peace Court and the Alderman's Courts represent the base of the pyramid and the Supreme Court the apex of the pyramid. As a litigant goes upward through the court system pyramid, the legal issues generally become more complex and, thus, more costly to litigate. For this reason, cases decided as close as possible to the entry level of the court system generally result in cost savings to the judiciary in resources used to handle the matters and in speedier resolution of the issues at hand for the litigants.

The Justice of the Peace Court, the initial entry level into the court system for most citizens, have jurisdiction over civil cases in which the disputed amount is less than \$15,000. In criminal cases, the Justice of the Peace Court hears certain misdemeanors and most motor vehicle cases (excluding felonies) and the Justices of the Peace may act as committing magistrates for all crimes. Appeals from the Justice of the Peace Court may be taken to the Court of Common Pleas. Over one-half of all cases are disposed of rapidly at the Justice of the Peace Court level without further impact on the remainder of the judicial system.

The Court of Common Pleas has jurisdiction in civil cases where the amount in controversy, exclusive of interest, does not exceed \$50,000. In criminal cases, the Court of Common Pleas handles all misdemeanors occurring in the State except certain drugrelated offenses and traffic offenses. Appeals may be taken to the Superior Court. The Court is also responsible for all preliminary hearings in felony cases.

The Family Court has extensive jurisdiction over virtually all family and juvenile matters. All civil appeals, including those relating to juvenile delinquency, go directly to the Supreme Court while criminal cases are appealed to the Superior Court.

The Superior Court, the State's court of general jurisdiction, has original jurisdiction over criminal and civil cases except equity cases. The Court has exclusive jurisdiction over felonies and almost all drug offenses. In civil matters, the Court's authority to award damages is not subject to a monetary maximum. The Superior Court also serves as an intermediate appellate court by hearing appeals on the record from the Court of Common Pleas, the Family Court (in criminal cases), and a number of administrative agencies. Appeals from the Superior Court may be taken on the record to the Supreme Court.

The Court of Chancery has jurisdiction to hear all matters relating to equity. The litigation

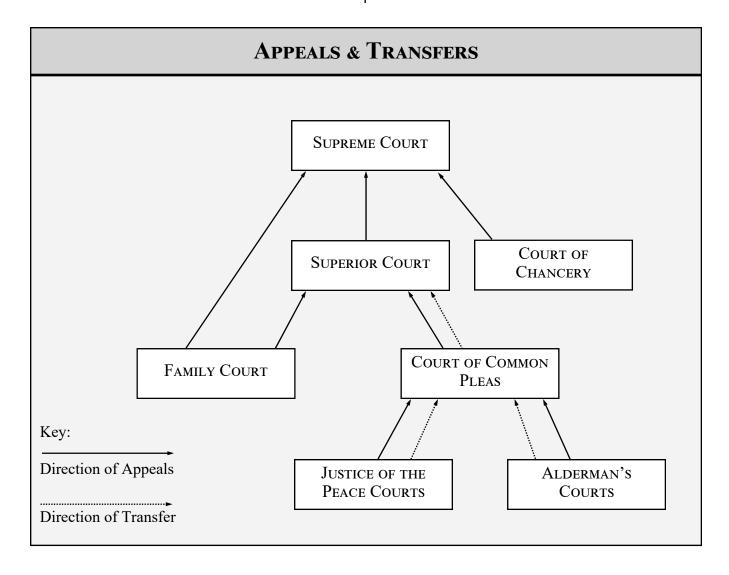
OVERVIEW OF THE COURTS

in this tribunal deals largely with corporate issues, trusts, estates, other fiduciary matters, disputes involving the purchase of land and questions of title to real estate as well as commercial and contractual matters. The Court of Chancery has a national reputation in the business community and is responsible for developing the case law in Delaware on corporate matters. Appeals from the Court of Chancery may be taken on the record to the Supreme Court.

The Supreme Court is the State's appellate court which receives direct appeals from the

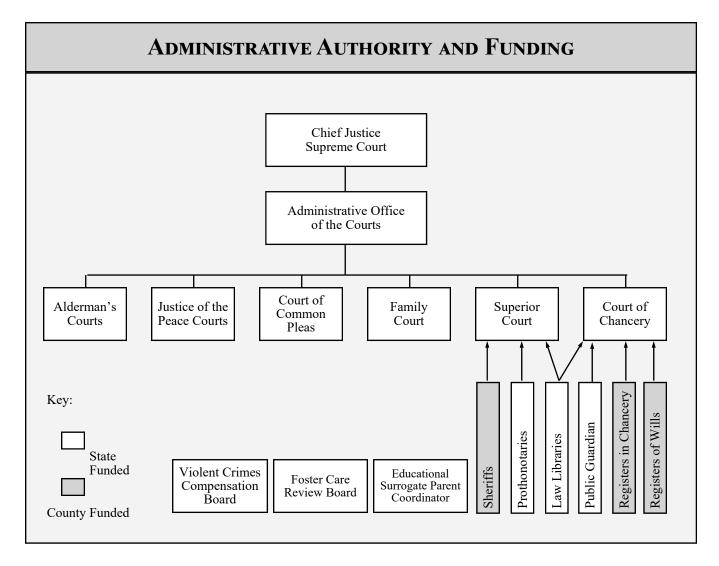
Court of Chancery, the Superior Court, and the Family Court. As administrative head of the courts, the Chief Justice of the Supreme Court, in consultation with the other justices, sets administrative policy for the court system.

The Administrative Office of the Courts, including the Judicial Information Center and the Office of the State Court Collections Enforcement, provides those centralized services to the Delaware judiciary which are consistent with the statewide policies and goals for judicial administration and support operations as established by the chief justice of



the Supreme Court.

Other agencies associated with the Delaware Judiciary as shown on the chart below include the state funded agencies: Violent Crimes
Compensation Board, Foster Care
Review Board, Educational Surrogate
Parent Coordinator, Prothonotaries,
Law Libraries, and Public Guardian.
The majority of the components of the Delaware judicial system are funded by the State. Exceptions to this are the Alderman's
Courts, the Registers in Chancery and the Registers of Wills for the Court of Chancery, and the Sheriffs' Offices.



THE DELAWARE COURT SYSTEM

COURT OF LAST RESORT

SUPREME COURT

Final appellate jurisdiction for criminal cases in which the sentence exceeds certain minimums, and in civil cases as to final judgments, certain orders of the Court of Chancery, the Superior Court, and the Family Court and court designated boards. Issuer of certain writs

EQUITY COURT

COURT OF CHANCERY

Hear/determine all matters and causes in equity (typically corporate, trust, fiduciary matters, land sale, real estate, and commercial/contractual matters).

Law Court

Superior Court

Original statewide jurisdiction over criminal and civil cases (except equity cases). Exclusive jurisdiction over felonies and drug offenses (except marijuana possession and most felonies/drugs involving minors). Involuntary commitments to Delaware State Hospital. Intermediate appellate court.

COURTS OF LIMITED JURISDICTION

FAMILY COURT

Extensive jurisdiction over all domestic relations matters, including divorce, custody, visitation, child and spousal support, and property division. Jurisdiction over intrafamily misdemeanors, misdemeanor crimes against children, and civil domestic violence protective orders. Jurisdiction over all juvenile offenses except murder, rape, and kidnapping.

COURT OF COMMON PLEAS

Statewide jurisdiction in civil actions involving less than \$50,000. All criminal misdemeanors (except certain drug-related offenses and traffic offenses). Responsible for all preliminary hearings. Appeals from the Justice of the Peace Courts, Alderman's Courts, and the Division of Motor Vehicles.

JUSTICE OF THE PEACE COURTS

All civil cases involving less than \$15,000. Certain misdemeanors and most motor vehicle cases (except felonies). May act as committing magistrate for all crimes. Landlord/tenant disputes.

ALDERMAN'S COURTS

Minor misdemeanors, traffic, parking, and minor civil matters occurring within town limits (specific jurisdiction varies with town charter, as approved by the General Assembly).



Fiscal Year 1999 Overview

SUMMARY OF JUDICIAL BUDGETS—FISCAL YEARS 1998 - 1999 - 2000 - 2001							
STATE*	FY 1998 Actual Disbursement	FY 1999 Actual Disbursement	FY 2000 Appropriations	FY2001 Request			
Administrative Office of the Courts	\$ 2,905,500	\$ 3,158,300	\$ 3,329,600	\$ 3,713,000			
Judicial Information Center	2,760,800	2,752,200	2,109,500	5,971,500			
State Court Collections Enforcement Office	384,700	426,400	419,600	428,300			
Supreme Court	3,060,400	2,301,700	2,143,200	2,239,700			
Continuing Judicial Education**	50,800	47,900	73,300	73,300			
Court of Chancery	1,904,800	1,967,500	2,005,300	2,093,000			
Public Guardian	365,600	376,300	386,200	395,700			
Superior Court	13,804,500	15,212,900	15,135,900	15,944,800			
Law Libraries	452,200	488,900	461,100	513,200			
Family Court	13,678,600	14,207,300	15,122,900	16,535,900			
Court of Common Pleas	4,993,300	5,196,400	5,628,400	6,389,700			
Justice of the Peace Courts	13,570,200	11,600,900	12,108,900	12,818,300			
Violent Crimes Compensation Board	1,527,800	1,420,200	2,196,900	2,197,400			
Foster Care Review Board	386,300	397,600	408,800	520,300			
Educational Surrogate Parent Program	62,100	69,300	68,700	70,100			
Office of the Child Advocate			240,000	274,800			
STATE TOTALS	\$59,907,600	\$59,623,800	\$61,838,300	\$70,179,000			

	FY1998 Actual Disbursement	FY1999 Actual Disbursement	FY2000 Appropriations
NEW CASTLE COUNTY Register in Chancery Register of Wills Prothonotary Sheriff	\$ 766,935 931,385 73,756 1,177,981	\$ 773,028 967,373 79,295 1,132,821	\$ 813,726 1,001,781 79,295 1,180,865
New Castle County Totals	\$2,950,057	\$2,952,517	\$3,075,667
KENT COUNTY Register in Chancery Register of Wills Sheriff	\$166,019 145,489 253,707	\$155,000 148,000 250,500	\$149,700 145,600 282,400
Kent County Totals	\$565,215	\$553,500	\$577,700
SUSSEX COUNTY Register in Chancery Register of Wills Sheriff	\$119,224 163,085 296,294	\$122,698 154,935 286,244	\$123,359 176,691 280,703
Sussex County Totals	\$578,603	\$563,877	\$580,753
MUNICIPALITIES Alderman's Courts	N/A	N/A	N/A
GRAND TOTALS JUDICAL BRANCH	\$64,001,475	\$63,693,694	\$66,072,420

^{*}Figures include State governed funds, federal funds, and other funds.

**Continuing judicial education is funded as part of the Administrative Office of the Courts' budget, but is shown separately for informational purposes. Source: Administrative Office of the Courts.

COURT GENERATED REVENUE* — FISCAL YEAR 1999 SUBMITTED TO STATE GENERAL FUND									
	Fees and Costs			Miscellaneous	TOTALS	Revenue as a % of Disbursement			
Administrative Office of the Courts	\$ 0	\$ 0	\$ 0	\$ 700	\$ 700	0.0%			
Judicial Information Center	0	0	0	0	0	0.0%			
State Court Collections Enforcement Office	200	0	0	0	200	0.0%			
Supreme Court	50,100	0	0	0	50,100	2.2%			
Continuing Judicial Education	0	0	0	0	0	0.0%			
Court of Chancery	0	0	3,900	0	3,900	0.2%			
Public Guardian	0	0	0	0	0	0.0%			
Superior Court	1,574,700	336,200	9,500	335,700	2,256,100	14.8%			
Law Libraries	0	0	0	0	0	0.0%			
Family Court	620,600	73,700	0	43,000	737,300	5.2%			
Court of Common Pleas	1,360,500	835,700	0	33,500	2,229,700	42.9%			
Justice of the Peace Court	2,107,800	1,091,800	0	40,100	3,239,700	27.9%			
Foster Care Review Board	0	0	0	0	0	0.0%			
Educational Surrogate Parent Program	0	0	0	0	0	0.0%			
Alderman's Courts	0	0	0	19,346	19,346	N/A			
STATE TOTALS	\$5,713,900	\$2,337,400	\$13,400	\$472,346	\$8,537,046	14.3%			

COURT GENERATED REVENUE* — FISCAL YEAR 1999 RECEIVED BY VIOLENT CRIMES COMPENSATION BOARD									
	Fees and Costs Fines Interests** Miscellaneous TOTALS Disbursement								
Superior Court	\$ 0	\$ 400,829	\$ 0	\$ 0	\$ 400,829				
Family Court	0	23,192	0	0	23,192				
Court of Common Pleas	0	584,387	0	0	584,387				
Justice of the Peace Court	0	1,245,844	0	0	1,245,844	—			
Alderman's Courts	0	192,432	0	0	192,432				
Restitution	0	77,429	0	0	77,429	—			
Other	0	4,539	30,099	49,869	84,507				
VIOLENT CRIMES COMPEN-	\$ 0	\$2,528,652	\$30,099	\$49,869	\$2,608,620	183.7%			

^{*}Figures represent only revenue actually received, not the total amount actually assessed.

**Counties receive 50% of all Court of Chancery interest money.

#FY 1999 revenue divided by FY 1999 actual disbursement which includes state general, federal, and other funds. Source: Administrative Office of the Courts.

COURT GENERATED REVENUE* — FISCAL YEAR 1999 SUBMITTED TO NEW CASTLE COUNTY										
	Fees and Costs	a 70 01								
Register in Chancery	\$ 582,683	\$ 0	\$195,537	\$ 0	\$ 778,220	100.7%				
Register of Wills	2,058,808	0	0	500	2,059,308	212.9%				
Prothonotary	44,692	1,945	0	0	46,637	58.8%				
Sheriff	1,086,974	0	10,000	5,206	1,102,180	97.3%				
Justice of the Peace Court	stice of the Peace Court 0 511,075 0 0 511,075 4.4%									
NEW CASTLE COUNTY TOTALS	\$3,773,157	\$513,020	\$205,537	\$5,706	\$4,497,420	135.0%				

COURT GENERATED REVENUE* — FISCAL YEAR 1999 SUBMITTED TO KENT COUNTY								
Fees and Costs Fines Interest** Miscellaneous TOTALS Revenue as a % of Disbursement								
Register in Chancery	\$ 28,087	\$ 0	\$0	\$0	\$ 28,087	18.1%		
Register of Wills	330,097	0	0	0	330,097	223.0%		
Sheriff	375,944	0	0	0	375,944	150.1%		
Justice of the Peace Court 0 4,210 0 0 4,210 0.0%								
KENT COUNTY TOTALS	\$734,128	\$4,210	\$0	\$0	\$738,338	132.6%		

COURT GENERATED REVENUE* — FISCAL YEAR 1999 SUBMITTED TO SUSSEX COUNTY								
Fees and Costs Fines Interest** Miscellaneous TOTALS Disbursemen								
Register in Chancery	\$ 35,470	\$ 0	\$2,984	\$0	\$ 38,454	31.3%		
Register of Wills	633,044	0	0	0	633,044	408.6%		
Sheriff	349,033	0	0	0	349,033	121.9%		
Justice of the Peace Court 0 616 0 0 616 0.0%								
SUSSEX COUNTY TOTALS	\$1,017,547	\$616	\$2,984	\$0	\$1,021,147	181.0%		

^{*}Figures represent only revenue actually collected, not the total amount of fines and costs assessed.
**Counties receive 50% of all court of Chancery interest money.
#FY1999 revenue divided by FY1999 actual disbursement.
Source: Administrative Office of the Courts.

COURT GENERATED REVENUE* — FISCAL YEAR 1999 SUBMITTED TO MUNICIPALITIES							
	Fees and Costs Fines Interest** Miscellaneous TOTALS Revenue as a % of Disburse- ment#						
Court of Common Pleas	\$	0	\$ 689,671	\$0	\$0	\$ 689,671	13.3%
Justice of the Peace Court		0	2,751,667	0	0	2,751,667	23.7%
Alderman's Courts	240	,958	651,156	0	0	892,114	N/A
TOTAL	\$240	,958	\$4,092,494	\$0	\$0	\$4,333,452	25.8%

COURT GENERATED REVENUE* — FISCAL YEAR 1999 GRAND TOTALS — JUDICIAL BRANCH							
Fees and Costs Fines Interest** Miscellaneous TOTALS Revenue as a of Disbursemen							
TOTAL	\$10,640,849	\$8,481,245	\$460,312	\$331,683	\$19,914,089	31.3%	

RESTITUTION — FISCAL YEAR 1999								
	Restitution Assessed	Restitution Collected	Restitution Disbursed					
Supreme Court	\$ 0	\$ 0	\$ 0					
Court of Chancery	0	0	0					
Superior Court	6,373,294	1,468,073	1,441,646					
Family Court	672,557	218,125	218,690					
Court of Common Pleas	383,823	275,967	261,315					
Justice of the Peace Court	135,843	135,843 110,957						
TOTAL	\$7,565,517	\$2,073,122	\$2,033,356					

^{*}Figures represent only revenue actually collected, not the total amount of fines and costs actually assessed.

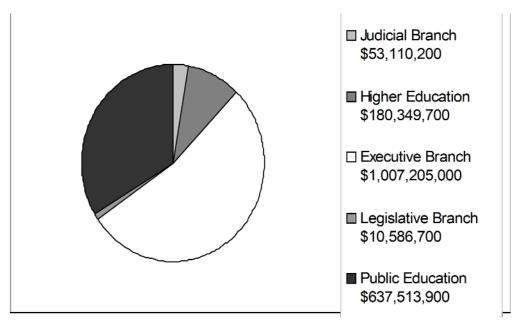
**Counties receive 50% of all Court of Chancery interest money.

#FY 1999 Revenue divided by FY 1999 Actual Disbursement, which includes State general, federal, and other funds.

Source: Administrative Office of the Courts

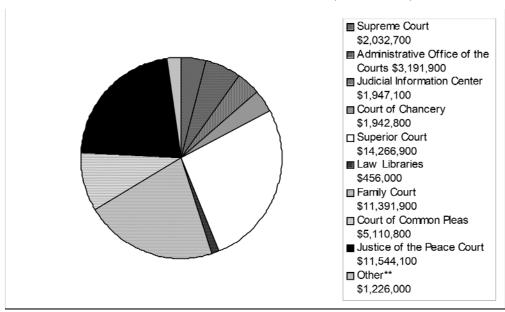
DELAWARE GOVERNMENT APPROPRIATIONS*

FISCAL YEAR 1999 STATE APPROPRIATIONS—TOTAL (\$1,888,765,500)



DELAWARE GOVERNMENT APPROPRIATIONS*

FISCAL YEAR 1999 STATE APPROPRIATIONS—JUDICIARY (\$53,110,200)



^{*}The chart reflects state general fund monies only. In addition to those amounts, the Supreme Court received \$65,200, the Family Court received \$2,595,300 and the Violent Crimes Compensation Board received \$2,175,700 in appropriated special funds.

Source: 139th General Assembly, Senate Bill 410.

^{**}Other: Public Guardian (\$373,400), Office of State Court Collections Enforcement (\$398,000), Foster Care Review Board (\$387,900), Educational Surrogate Program (\$66,700).

SUPREME COURT



Legal Authorization

The Supreme Court is created by the Constitution of Delaware, Article IV, Section 1. The Supreme Court sits in Dover but the justices maintain their chambers in the counties where they reside.

Court History

The modern Supreme Court was established in 1951 by constitutional amendment. The State's first separate Supreme Court initially consisted of three justices and was enlarged to the current five justices in 1978.

Prior to 1951, Delaware was without a separate Supreme Court. The highest appellate authority prior to the creation of the separate Supreme Court consisted of those judges who did not participate in the original litigation in the lower courts. These judges would hear the appeal en banc (collectively) and would exercise final jurisdiction in all matters in both law and equity.

Jurisdiction

The Court has final appellate jurisdiction in criminal cases in which the sentence exceeds

certain minimums and in civil cases as to final judgments and for certain other orders of the Court of Chancery, the Superior Court, and the Family Court. Appeals are heard on the record. Under some circumstances, the Supreme Court has jurisdiction to issue writs of prohibition, quo warranto, certiorari, and mandamus.

Justices

The Supreme Court consists of a chief justice and four justices who are nominated by the Governor and confirmed by the Senate. The justices are appointed for 12-year terms and must be learned in the law and citizens of the State. Three of the justices must be of one of the major political parties while the other two justices must be of the other major political party.

Administration

The chief justice is responsible for the administration of all courts in the State and appoints a State Court Administrator to manage the non-judicial aspects of court administration. The Supreme Court is staffed by a clerk of the court, staff attorneys, an assistant clerk, law clerks, secretaries, and court clerks.

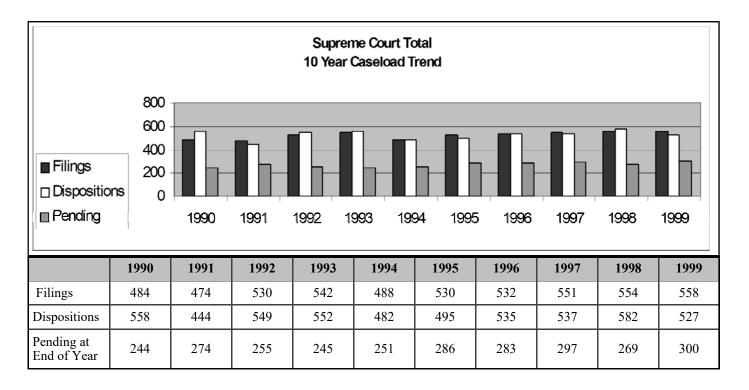
	FISCAL YEAR 1999 TOTAL CASES CASELOAD SUMMARY							
Pending 6/30/98 Filings Dispositions Pending Change in % Change in Pending in Pending								
Criminal Appeals 113 232 203 142 +29 +25.7% Civil Appeals 148 263 267 144 -4 -2.7% Original Applications* 8 63 57 14 +6 +75.0%								
TOTALS	269	558	527	300	+31	+11.5%		

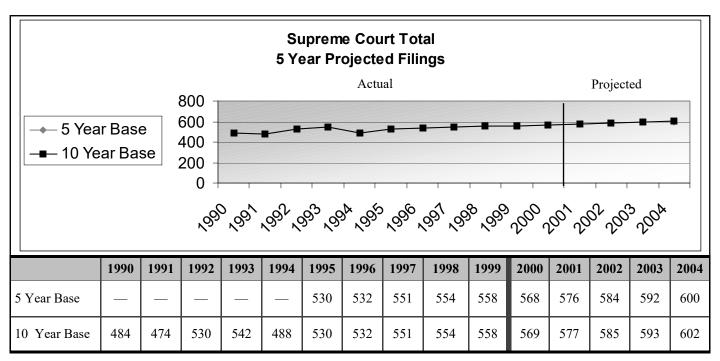
COMPARISON—FISCAL YEARS 1998—1999 TOTAL CASES CASELOAD FILINGS								
1998 1999 Change % Change								
Criminal Appeals	186	232	+46	+24.7%				
Civil Appeals	307	263	-44	-14.3%				
Certifications	4	2	-2	-50.0%				
Original Applications	33	42	+9	+27.3%				
Board on Professional Responsibility	21	17	-4	-19.0%				
Board of Bar Examiners	3	1	-2	-66.7%				
Advisory Opinions	0	1	+1					
TOTALS	554	558	+4	+0.7%				

	COMPARISON—FISCAL YEARS 1998—1999 TOTAL CASES CASELOAD DISPOSITIONS									
1998 1999 Change % Change										
Criminal Appeals	201	203	+2	+1.0%						
Civil Appeals	314	267	-47	-15.0%						
Certifications	6	1	-5	-83.3%						
Original Applications	36	39	+3	+8.3%						
Board on Professional Responsibility	23	14	-9	-39.1%						
Board of Bar Examiners	2	2	0	0.0%						
Advisory Opinions	0	1	+1							
TOTALS	582	527	-55	-9.5%						

^{*}Board on Professional Responsibility, Board of Bar Examiners and Advisory Opinions are included with the original applications in the Caseload Summary. Each is listed separately, however, in the Caseload Comparison.

Source: Clerk of the Supreme Court; Administrative Office of the Courts.





Source: Clerk of the Supreme Court; Administrative Office of the Courts.

FISCAL YEAR 1999—CASELOAD BREAKDOWNS FILINGS										
		urt of ancery	Super	ior Court	Famil	ly Court		-Court ginated	TC	TALS
Criminal Appeals	0	0.0%	232	100.0%	0	0.0%	0	0.0%	232	100.0%
Civil Appeals	60	22.8 %	152	57.8%	51	19.4%	0	0.0%	263	100.0%
Certifications	0	0.0%	0	0.0%	0	0.0%	2	100.0%	2	100.0%
Original Applications	0	0.0%	0	0.0%	0	0.0%	42	100.0%	42	100.0%
Board on Professional Responsibility	0	0.0%	0	0.0%	0	0.0%	17	100.0%	17	100.0%
Board of Bar Examiners	0	0.0%	0	0.0%	0	0.0%	1	100.0%	1	100.0%
Advisory Opinions	0	0.0%	0	0.0%	0	0.0%	1	100.0%	1	100.0%
TOTALS	60	10.8%	384	68.8%	51	9.1%	63	11.3%	558	100.0%

FISCAL YEARS 1999—CASELOAD BREAKDOWNS DISPOSITIONS											
		urt of ancery	Super	ior Court	Famil	y Court		-Court ginated	TC	TALS	
Criminal Appeals	0	0.0%	203	100.0%	0	0.0%	0	0.0%	203	100.0%	
Civil Appeals	60	22.5 %	143	53.6%	64	24.0%	0	0.0%	267	100.0%	
Certifications	0	0.0%	0	0.0%	0	0.0%	1	100.0%	1	100.0%	
Original Applications	0	0.0%	0	0.0%	0	0.0%	39	100.0%	39	100.0%	
Board on Professional Responsibility	0	0.0%	0	0.0%	0	0.0%	14	100.0%	14	100.0%	
Board of Bar Examiners	0	0.0%	0	0.0%	0	0.0%	2	100.0%	2	100.0%	
Advisory Opinions	0	0.0%	0	0.0%	0	0.0%	1	100.0%	1	100.0%	
TOTALS	60	11.4%	346	65.7%	64	12.1%	57	10.8%	527	100.0%	

FIS	FISCAL YEARS 1999—CASELOAD BREAKDOWNS CHANGE IN PENDING									
Court of Chancery Superior Court Family Court Originated TOTALS										
Criminal Appeals	0	+29	0	0	+29					
Civil Appeals	0	+9	-13	0	-4					
Certifications	0	0	0	+1	+1					
Original Applications	0	0	0	+3	+3					
Board on Professional Responsibility	0	0	0	+3	+3					
Board of Bar Examiners	0	0	0	-1	-1					
Advisory Opinions	0	0	0	0	0					
TOTALS	0	+38	-13	+6	+31					

Source: Clerk of the Supreme Court; Administrative Office of the Courts.

	TYPES OF DISPOSITIONS — FISCAL YEAR 1999 — CASELOAD APPEAL DISPOSITIONS									
	Affirmed	Affirmed Part/ Reversed Part	Reversed	Re- manded	Voluntary Dismissal	Court Dismissal	Leave to Appeal Denied	Other	Totals	
Criminal Appeals Civil Appeals	148 72.9% 144 44.4%	1 0.5% 4 1.2%	10 4.9% 24 7.4%	1 0.5% 1 0.3%	10 4.9% 48 14.8%	32 15.8% 76 23.5%		1 0.5% 15 4.6%	203 100.0% 324 100.0%	
TOTALS	292 55.4%	5 0.9%	34 6.5%	2 0.4%	58 11.0%	108 20.5%	12 2.3%	16 3.0%	527 100.0%	

TYPES OF DISPOSITIONS — FISCAL YEAR 1999 — CASELOAD MISCELLANEOUS DISPOSITIONS									
	Action			Voluntary Dismissal	Court		Leave to Appeal		
Original Apps. Bd. on Prof. Resp. Bd. of Bar Exam.		1 2.4% 8 57.1% 0 0.0%	1 2.4% 0 0.0% 0 0.0%	2 4.9% 0 0.0% 0 0.0%	37 90.2% 0 0.0% 0 0.0%	0 0.0%	0 0.0% 0 0.0% 2 100.0%	0 0.0% 0 0.0% 0 0.0%	41 100.0% 14 100.0% 2 100.0%
TOTALS	6 10.5%	9 15.8%	1 1.8%	2 3.5%	37 64.9%	0 0.0%	2 3.5%	0 0.0%	57 100.0%

TYPES OF DISPOSITIONS— FISCAL YEAR 1999 — CASELOAD METHOD OF DISPOSITIONS										
		signed oinion	_	Curiam pinion	o	rder		untary smissal	TO	DTALS
Criminal Appeals Civil Appeals Original Applications Board on Professional Responsibility Board of Bar Examiners	24 37 1 0	11.8% 13.9% 2.4% 0.0% 0.0%	3 6 0 4 0	1.5% 2.2% 0.0% 28.6% 0.0%	166 178 38 10 2	81.8% 66.7% 92.7% 71.4% 100.0%	10 46 2 0	4.9% 17.2% 4.9% 0.0% 0.0%	203 267 41 14 2	100.0% 100.0% 100.0% 100.0% 100.0%
TOTALS	62	11.8%	13	2.5%	394	74.8%	58	11.0%	527	100.0%

*Action taken includes disbarments, suspensions, and reinstatements.
Bd. on Prof. Resp.—Board on Professional Responsibility
Bd. of Bar Exam.—Board of Bar Examiners
Source: Clerk of the Supreme Court; Administrative Office of the Courts.

SUPREME COURT

	FISCAL YEAR 1999 — PERFORMANCE SUMMARY AVERAGE ELAPSED TIME TO DISPOSITION								
	Number of Dispositions Average Time from Filing to Disposition Average Time from Submission to Disposition*								
Criminal Appeals	203	233.5 days	32.3 days						
Civil Appeals	267	175.9 days	31.7 days						
Certifications	1	27.0 days	27.0 days						
Original Applications	39	26.6 days	12.0 days						
Board on Professional Responsibility	14	95.7 days	11.8 days						
Board of Bar Examiners	2	436.0 days	216.0 days						
Advisory Opinion	1	12.0 days	1.0 days						
TOTALS	527	184.9 days	28.4 days						

COMPARISON -	COMPARISON — FISCAL YEARS 1998-1999 — PERFORMANCE SUMMARY										
	1998	1999	Change	%Change							
Criminal Appeals Civil Appeals Certifications Original Applications Board on Professional Responsibility Board of Bar Examiners Advisory Opinion	231.6 days 196.1 days 182.5 days 34.3 days 72.8 days 88.0 days	233.5 days 175.9 days 27.0 days 26.6 days 95.7 days 436.0 days 12.0 days	+1.9 days -20.2 days -155.5 days -7.7 days +22.9 days	+0.8% -10.3% -85.2% -22.4% +31.5%							
TOTALS	193.0 days	184.9 days	-8.9 days	-4.6%							

FISCAL YEAR 1999 — PERFORMANCE BREAKDOWNS ELAPSED TIME BY DISPOSITION TYPE								
Type of Disposition	Number of Dispositions	Average Time from Filing to Disposition	Average Time from Sub- mission to Disposition*					
Affirmed	292	240.1 days	30.1 days					
Affirmed Part/Reversed Part	5	299.6 days	95.4 days					
Reversed	34	329.8 days	52.5 days					
Remanded	2	102.5 days	45.0 days					
Voluntary Dismissal	58	86.6 days						
Court Dismissal	108	67.7 days	14.1 days					
Leave to Appeal Denied	12	60.3 days	31.7 days					
Other	16	85.9 days	18.8 days					
TOTALS	527	184.9 days	28.4 days					

FISCAL YEAR 1999 — PERFORMANCE BREAKDOWNS ELAPSED TIME BY DISPOSITION METHOD								
Method of Disposition	Number of Dispositions	Average Time from Filing to Disposition	Average Time from Sub- mission to Disposition*					
Assigned Opinion Per Curiam Opinion Order Voluntary Dismissal	62 13 394 58	320.5 days 230.6 days 176.5 days 86.6 days	61.4 days 33.1 days 23.1 days					
TOTALS	527	184.9 days	28.4 days					

^{*}Average time from date submitted for judicial decision to actual date of disposition. Not all Supreme Court cases require a judicial decision. Source: Clerk of Supreme Court; Administrative Office of the Courts.

COURT OF CHANCERY



Legal Authorization

The Constitution of Delaware, Article IV, Section 1, authorizes the Court of Chancery.

Court History

The Court of Chancery came into existence as a separate court under the constitution of 1792. It was modeled on the High Court of Chancery in England and is in direct line of succession from the Court. The Court consisted solely of the chancellor until 1939 when the position of vice chancellor was added. The increase of the Court's workload, since then, has led to further expansions to its present complement of a chancellor and four vice chancellors, with the addition of the fourth vice chancellor being made in 1989.

Geographic Organization

The Court of Chancery holds court in Wilmington, Dover and Georgetown. The Court of

Chancery consists of one chancellor and four vice chancellors. The chancellor and vice chancellors are nominated by the Governor and must be confirmed by the Senate for 12-year terms. The chancellor and vice chancellors must be learned in the law and must be Delaware citizens.

Public Guardian

The chancellor has the duty to appoint the public guardian.

Support Personnel

The chancellor may appoint court reporters, bailiffs, criers or pages, and law clerks. The register in chancery is the clerk of the court for all actions except those within the jurisdiction of the register of wills. A register in chancery is elected for each county. The chancellor or vice chancellor resident in the county is to appoint one chief deputy register

in chancery in each county. The register in chancery in New Castle County appoints a chief deputy register in chancery as well.

Legal Jurisdiction

The Court of Chancery has jurisdiction to hear and determine all matters and causes in equity. The general equity jurisdiction of the Court is measured in terms of the general equity jurisdiction of the High Court of Chancery of Great Britain as it existed prior to the separation of the American colonies. The General Assembly may confer upon the Court of Chancery additional statutory jurisdiction. In today's practice, the litigation in the Court of Chancery consists largely of corporate matters, trusts, estates, and other fiduciary matters, disputes involving the purchase and sale of land, questions of title to real estate, and commercial and contractual matters in general. When issues of fact to be tried by a jury arise, the Court of Chancery may order such facts to trial by issues at the Bar of the Superior Court (10 Del. C., 369).

FISCAL YEAR 1999 TOTAL CASES CASELOAD SUMMARY									
	Pending* 6/30/98	Filings	Dispositions	Pending 6/30/99	Change in Pending	% Change in Pending			
New Castle County Kent County Sussex County	7,433 2,545 2,120	2,967 524 861	2,771 478 841	7,629 2,591 2,140	+196 +46 +20	+2.6% +1.8% +0.9%			
STATE	12,098	4,352	4,090	12,360	+262	+2.2%			

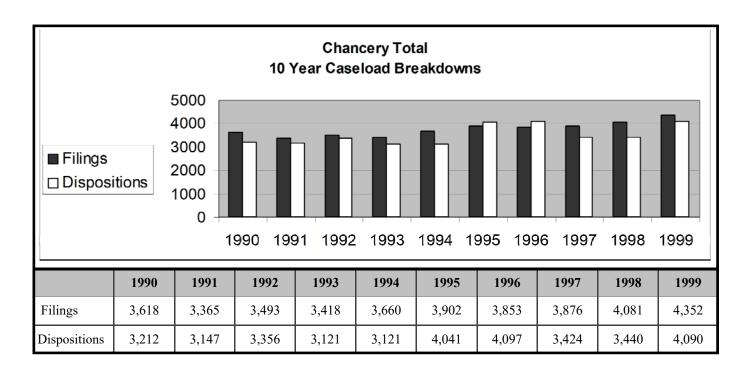
COMPARISON—FISCAL YEARS 1998-1999 TOTAL CASES CASELOAD FILINGS						
	1998**	1999	Change	% Change		
New Castle County Kent County Sussex County	2,738 479 864	2,967 524 861	+229 +45 -3	+8.4% +9.4% -0.3%		
STATE	4,081	4,352	+271	+6.6%		

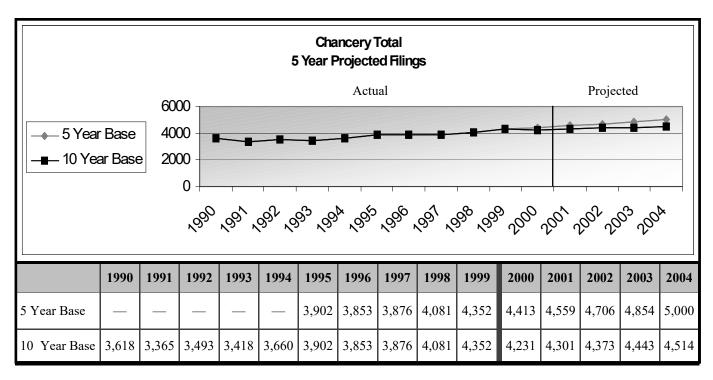
COMPARISON—FISCAL YEARS 1998-1999 TOTAL CASES CASELOAD DISPOSITIONS						
	1998**	1999	Change	% Change		
New Castle County Kent County Sussex County	2,272 434 734	2,771 478 841	+499 +44 +107	+22.0% +10.1% +14.6%		
STATE	3,440	4,090	+650	+18.9%		

*Sussex County and State amended.

**New Castle County and State amended.

Source: Registers in Chancery; Register of Wills; Administrative Office of the Courts





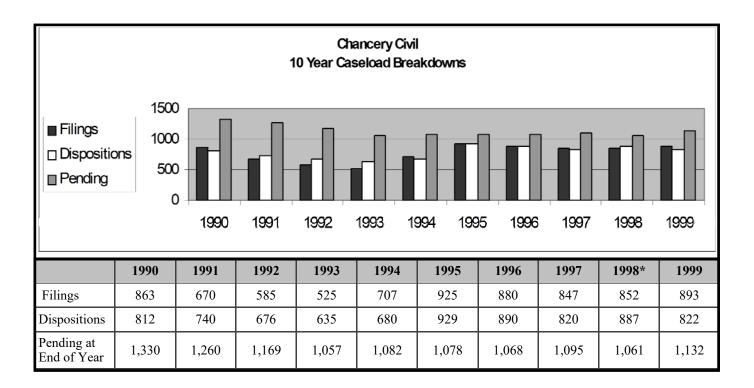
Source: Registers in Chancery, Registers of Wills; Administrative Office of the Courts.

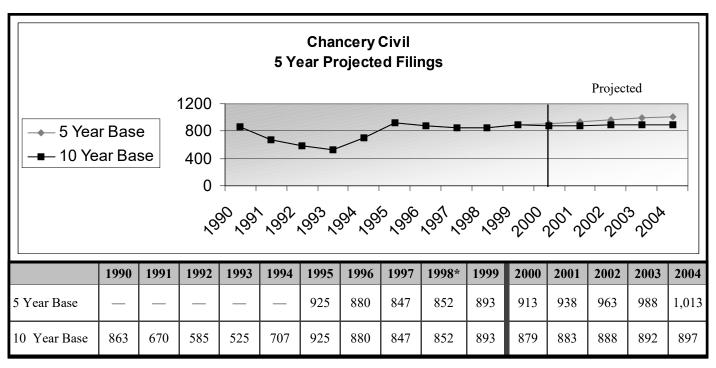
FISCAL YEAR 1999 CIVIL CASES CASELOAD SUMMARY						
	Pending* 6/30/98	Filings	Dispositions	Pending 6/30/99	Change in Pending	% Change in Pending
New Castle County Kent County Sussex County	893 66 102	810 26 57	748 14 60	955 78 99	+62 +12 -3	+6.9% +18.2% -2.9%
STATE	1,061	893	822	1,132	+71	+6.7%

COMPARISON—FISCAL YEARS 1998-1999—CIVIL CASES CASELOAD FILINGS						
	1998*	1999	Change	% Change		
New Castle County Kent County Sussex County	765 35 52	810 26 57	+45 -9 +5	+5.9% -25.7% +9.6%		
STATE	852	893	+41	+4.8%		

COMPARISON—FISCAL YEARS 1998-1999—CIVIL CASES CASELOAD DISPOSITIONS						
	1998*	1999	Change	% Change		
New Castle County Kent County Sussex County	791 43 53	748 14 60	-43 -29 +7	-5.4% -67.4% +13.2%		
STATE	887	822	-65	-7.3%		

*New Castle County and State amended. Source: Registers in Chancery; Administrative Office of the Courts.





^{*}Amended from previous year's report.

Source: Registers in Chancery; Administrative Office of the Courts.

FISCAL YEAR 1999 MISCELLANEOUS MATTERS CASELOAD SUMMARY							
	Pending* 6/30/98	Filings	Disposition	Pending 6/30/99	Change in Pending	% Change in Pending	
New Castle County Kent County Sussex County	3,604 1,108 1,122	708 168 231	714 123 203	3,598 1,153 1,150	-6 +45 +28	-0.2% +4.1% +2.5%	
STATE	5,834	1,107	1,040	5,901	+67	+1.1%	

COMPARISON — FISCAL YEARS 1998-1999—MISCELLANEOUS MATTERS CASELOAD FILINGS						
	1998	1999	Change	%Change		
New Castle County Kent County Sussex County	469 105 270	708 168 231	+239 +63 -39	+51.0% +60.0% -14.4%		
STATE	844	1,107	+263	+31.2%		

COMPARISON — FISCAL YEARS 1998-1999—MISCELLANEOUS MATTERS CASELOAD DISPOSITIONS						
	1998	1999	Change	%Change		
New Castle County Kent County Sussex County	238 55 246	714 123 203	+476 +68 -43	+200.0% +123.6% -17.5%		
STATE	539	1,040	+501	+92.9%		

^{*}Sussex County and State amended from previous year's report. Source: Registers in Chancery; Administrative Office of the Courts.

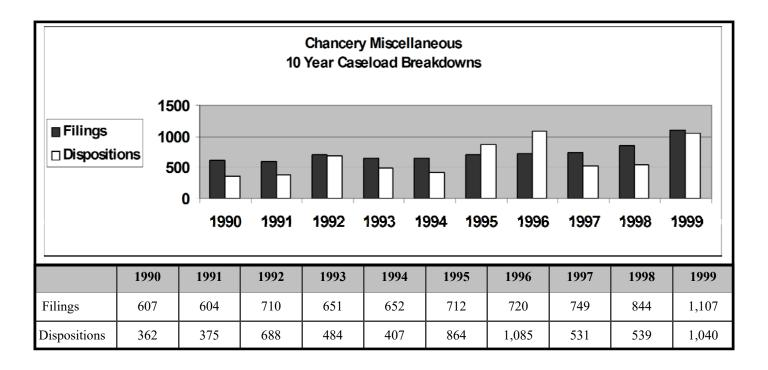
FISCAL YEAR 1999 MISCELLANEOUS MATTERS — CASELOAD BREAKDOWN FILINGS							
	Guardians for Minors	Guardians for Infirm	Trusts	Other Matters	TOTALS		
New Castle County Kent County Sussex County	228 32.2% 47 28.0% 39 16.9%	147 20.8% 30 17.9% 50 21.6%	268 37.9% 76 45.2% 16 6.9%	65 9.2% 15 8.9% 126 54.5%	708 100.0% 168 100.0% 231 100.0%		
STATE	314 28.4%	227 20.5%	360 32.5%	206 18.6%	1,107 100.0%		

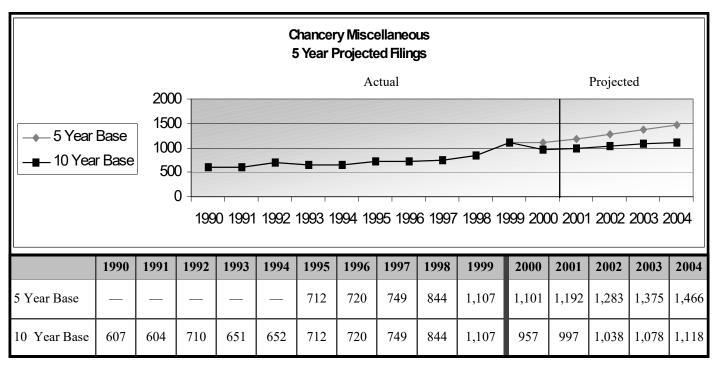
FISCAL YEAR 1999 MISCELLANEOUS MATTERS — CASELOAD BREAKDOWN DISPOSITIONS							
	Guardians for Minors	Guardians for Infirm	Trusts	Other Matters	TOTALS		
New Castle County Kent County Sussex County	115 16.1% 29 23.6% 44 21.7%	128 17.9% 20 16.3% 34 16.7%	460 64.4% 68 55.3% 2 1.0%	11 1.5% 6 4.9% 123 60.6%	714 100.0% 123 100.0% 203 100.0%		
STATE	188 18.1%	182 17.5%	530 51.0%	140 13.5%	1,040 100.0%		

FISCAL YEAR 1999 MISCELLANEOUS MATTERS — CASELOAD BREAKDOWN PENDING AT END OF YEAR							
	Guardians for Minors	Guardians for Infirm	Trusts	Other Matters	TOTALS		
New Castle County Kent County Sussex County	1,265 35.2% 489 42.4% 722 62.8%	1,407 39.1% 385 33.4% 137 11.9%	690 19.2% 212 18.4% 156 13.6%	236 6.6% 67 5.8% 135 11.7%	3,598 100.0% 1,153 100.0% 1,150 100.0%		
STATE	2,476 42.0%	1,929 32.7%	1,058 17.9%	438 7.4%	5,901 100.0%		

FISCAL YEAR 1999 MISCELLANEOUS MATTERS — CASELOAD BREAKDOWN CHANGE IN PENDING						
	Guardians for Minors	Guardians for Infirm	Trusts	Other Matters	TOTALS	
New Castle County Kent County Sussex County	+113 +18 -5	+19 +10 +16	-192 +8 +14	+54 +9 +3	-6 +45 +28	
STATE	+126	+45	-170	+66	+67	

Source: Registers in Chancery; Administrative Office of the Courts.





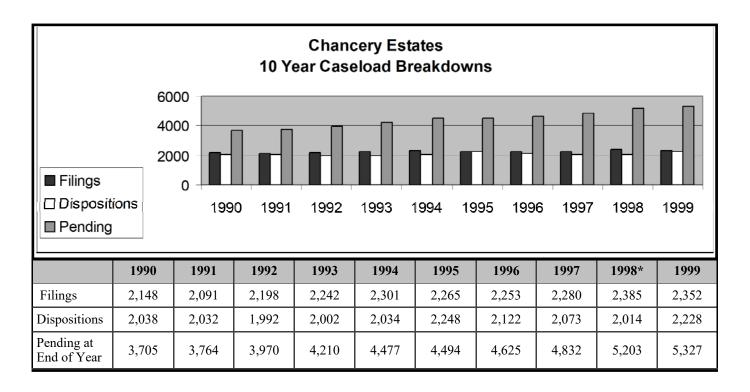
Source: Registers in Chancery; Administrative Office of the Courts.

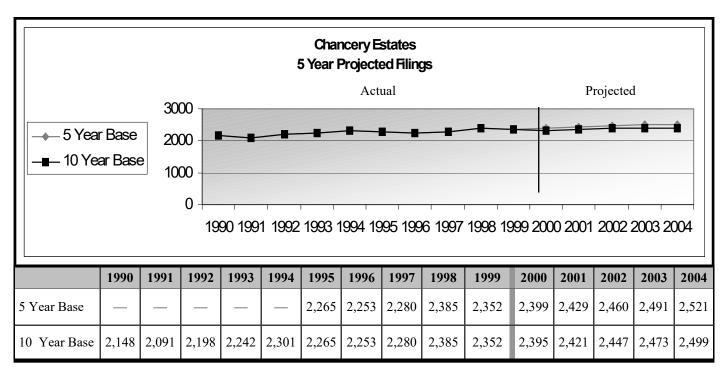
FISCAL YEAR 1999 ESTATES CASELOAD SUMMARY									
	Pending 6/30/98	Filings	Dispositions	Pending 6/30/99	Change in Pending	% Change in Pending			
New Castle County Kent County Sussex County	2,936 1,371 896	1,371 330 341 1,360 -1							
STATE	5,203	2,352	2,228	5,327	+124	+2.4%			

COMPARISON — FISCAL YEARS 1998-1999—ESTATES CASELOAD FILINGS									
	1998	1999	Change	%Change					
New Castle County Kent County Sussex County	1,504 339 542	1,449 330 573	-55 -9 +31	-3.7% -2.7% +5.7%					
STATE	2,385	2,352	-33	-1.4%					

COMPARISON — FISCAL YEARS 1998-1999—ESTATES CASELOAD DISPOSITIONS									
	1998	1999	Change	%Change					
New Castle County Kent County Sussex County	1,243 336 435	1,309 341 578	+66 +5 +143	+5.3% +1.5% +32.9%					
STATE	2,014	2,228	+214	+10.6%					

Source: Registers of Wills; Administrative Office of the Courts.





Source: Registers in Chancery, Registers of Wills; Administrative Office of the Courts.

Superior Court

Legal Authorization

The Constitution of Delaware, Article IV, Section 1, authorizes the Superior Court.

Court History

Superior Court's roots can be traced back more than 300 years to December 6, 1669 when John Binckson and two others were tried for treason for leading an insurrection against colonists loyal to England in favor of the King of Sweden.

The law courts, which represent today's Superior Court jurisdiction, go back as far as 1831 when they included Superior Court, which heard civil matters, the Court of General Sessions, which heard criminal matters, and the Court of Oyer and Terminer, which heard capital cases and consisted of all four law judges for the other two courts.

In 1951, the Court of Oyer and Terminer and the Court of General Sessions were abolished and their jurisdictions were combined in today's Superior Court. The presiding judge of Superior Court was renamed president judge. There were five Superior judges in 1951; there are seventeen today.

Geographic Organization

Sessions of Superior Court are held in each of the three counties at the county seat.

Legal Jurisdiction

Superior Court has statewide original jurisdiction over criminal and civil cases, except equity cases, over which the Court of Chancery has exclusive jurisdiction, and



domestic relations matters which jurisdiction is vested with the Family Court. The Court's authority to award damages is not subject to a monetary maximum. The Court hears cases of personal injury, libel and slander, and contract claims. The Court also tries cases involving medical malpractice, legal malpractice, property cases involving mortgage foreclosures, mechanics' liens, condemnations, and appeals related to landlordtenant disputes, and appeals from the Automobile Arbitration Board. The Court has exclusive jurisdiction over felonies and drug offenses (except most felonies and drug offenses involving minors and except possession of marijuana cases). Superior Court has jurisdiction over involuntary commitments of the mentally ill to the Delaware State Hospital. The Court serves as an intermediate appellate court, hearing appeals on the record form the Court of Common Pleas, Family Court (adult criminal), and more than 50 administrative agencies including the Industrial Zoning and Adjustment Boards, and other quasijudicial bodies. Appeals from Superior Court are argued on the record before the Supreme Court..

Judges

Superior Court judges are nominated by the Governor and

confirmed by the Senate. The judges are appointed for 12-year terms and must be learned in the law. There may be seventeen judges appointed to the Superior Court bench, which will increase to nineteen judges as of January 1, 1999. One of the seventeen judges is appointed president judge with administrative responsibility for the Court. Three are appointed as resident judges and must reside in the county in which they are appointed. No more than a bare majority of the judges may be of one political party; the rest must be of the other major political party.

Support Personnel

Superior Court may appoint court reporters, law clerks, bailiffs, presentence officers, a secretary for each judge, and other personnel.

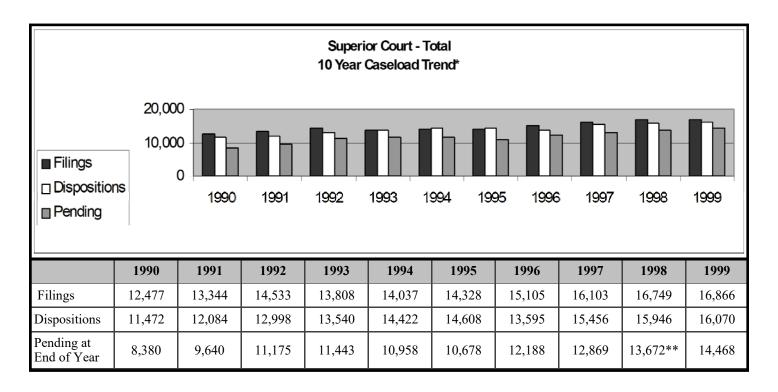
An appointed prothonotary for each county serves as clerk of the Superior Court for the county. The prothonotary for each county serves as clerk of the Superior Court and is directly involved with the daily operations of the Court. The office handles the jury list and property liens, and is the custodian of costs and fees for the Court. It issues permits to carry deadly weapons, receives bail, deals with the release of incarcerated prisoners, issues certificates of notary public where applicable, issues certificates of election to elected officials, issues commitments to the State Hospital, and collects and distributes restitution monies as ordered by the Court in addition to numerous other duties. It is also charged with security, care, and custody of court's exhibits. Elected sheriffs, one per county, also serve Superior Court.

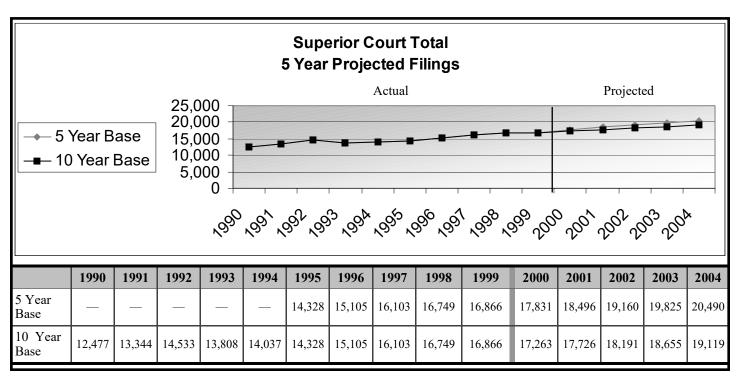
FISCAL YEAR 1999 TOTAL CASES CASELOAD SUMMARY*— Number of Defendants									
	Pending** 6/30/98	Filings	Disposition	Pending 6/30/99	Change in Pending	% Change in Pending			
New Castle County Kent County Sussex County	10,372 1,898 1,402	11,502 2,604 2,760	10,783 2,639 2,648	11,091 1,863 1,514	+719 -35 +112	+6.9% -1.8% +8.0%			
STATE	13,672	16,866	16,070	14,468	+796	+5.8%			

COMPARISON—FISCAL YEARS 1998-1999 TOTAL CASES CASELOAD FILINGS*—Number of Defendants									
	1998**	1999	Change	% Change					
New Castle County Kent County Sussex County	11,327 2,720 2,702	11,502 2,604 2,760	+175 -116 +58	+1.5% -4.3% +2.1%					
STATE	16,749	16,866	+117	+0.7%					

COMPARISON—FISCAL YEARS 1998-1999 TOTAL CASES CASELOAD DISPOSITIONS* — Number of Defendants										
1998** 1999 Change % Change										
New Castle County Kent County Sussex County	10,854 2,394 2,698	10,783 2,639 2,648	-71 +245 -50	-0.7% +10.2% -1.9%						
STATE	15,946	16,070	+124	+0.8%						

*Involuntary commitments are included in the caseload. **Amended from the 1998 Annual Report. Source: Superior Court, Administrative Office of the Courts.





^{*}Involuntary commitments are included with caseload.

Source: Administrative Office of the Courts.

^{**}Amended from 1998 Annual Report.

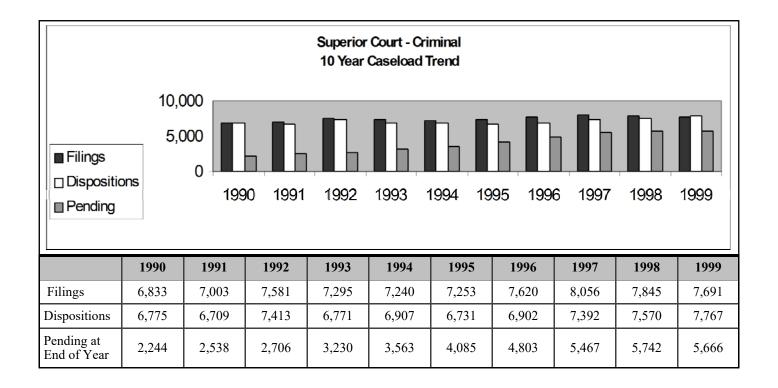
Superior Court

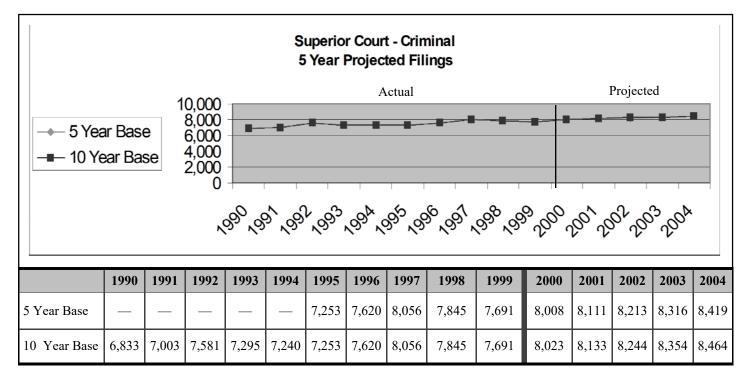
FISCAL YEAR 1999 CRIMINAL CASES CASELOAD SUMMARY— Number of Defendants										
	Pending 6/30/98	Filings	Disposition	Pending 6/30/99	Change in Pending	% Change in Pending				
New Castle County Kent County Sussex County	3,903 1,034 805	4,370 1,552 1,769	4,445 1,584 1,738	3,828 1,002 836	-75 -32 +31	-1.9% -3.1% +3.9%				
STATE	5,742	7,691	7,767	5,666	-76	-1.3%				

COMPARISON—FISCAL YEARS 1998-1999 CRIMINAL CASES CASELOAD FILINGS —Number of Defendants									
	1998	1999	Change	% Change					
New Castle County Kent County Sussex County	4,389 1,633 1,823	4,370 1,552 1,769	-19 -81 -54	-0.4% -5.0% -3.0%					
STATE	7,845	7,691	-154	-2.0%					

COMPARISON—FISCAL YEARS 1998-1999 CRIMINAL CASES CASELOAD DISPOSITIONS—Number of Defendants									
1998 1999 Change % Change									
New Castle County Kent County Sussex County	4,410 1,402 1,758	4,445 1,584 1,738	+35 +182 -20	+0.8% +13.0% -1.1%					
STATE	7,570	7,767	+197	+2.6%					

Source: Court Administrator and Case Scheduling Office, Superior Court; Administrative Office of the Courts.





Source: Court Administrator and Case Scheduling Offices, Superior Court; Administrative Office of the Courts.

Fiscal Year 1999 Criminal Cases Explanatory Notes

- 1. The unit of count in Superior Court criminal cases is the defendant. A defendant is defined as an individual named in an indictment, so that an individual named in three (3) indictments is counted as three (3) defendants. An individual with a consecutively-numbered series of informations, appeals, or transfers filed on the same day is counted as one defendant.
- 2. Informations are filed if defendants waive indictment.
- 3. Transfers were defendants brought before the Court of Common Pleas in New Castle County who requested jury trials before January 15, 1995. After January 15, 1995, the Court of Common Pleas began to hear jury trials.
- 4. Reinstatements represent defendants who have had their cases disposed of who are brought back before Superior Court for one of the following reasons:
 - mistrial
 - hung jury
 - motion for new trial granted
 - · guilty plea withdrawn
 - lower court appeal reinstated after being dismissed
 - conviction overturned by Supreme Court; remanded to Superior Court for a new trial.
- 5. Severances are defendants indicted on multiple charges whose charges are severed to be tried separately.
- 6. Trial dispositions refer to the number of defendants whose charges where disposed of at trial rather than the number of trials. The date of disposition is the trial date. Should the decision be reserved, it will be the date when the opinion is handed down.
- 7. A defendant is counted as being disposed of by nolle prosequi only if all charges in an indictment or information or all charges transferred or appealed simultaneously are dropped. For example, if a defendant pleads guilty to one charge in an indictment, and other charges in the same indictment are then nol-prossed, that defendant is considered to have been disposed of by guilty plea on the date of the plea.
- 8. Defendants are not counted as disposed of by nolle prosequi if the nolle prosequi was filed to an original charge because the defendant entered a guilty plea to a new information. This is a further action in an existing case and is not counted as a separate filing, so the nolle prosequi is not the primary disposition.
- 9. Only nolle prosequis filed for defendants who were actually brought before Superior Court by indictment, information, appeal, transfer, reinstatement, or severance are counted in the total number of Superior Court dispositions. Nolle prosequis of unindicted defendants are listed separately because such defendants were never formally brought before the Superior Court.
- 10. Unindicted nolle prosequis are felony or drug defendants who were arrested and were bound over to Superior Court by a lower court either because probable cause was found or because the defendant waived preliminary hearing.
- 11. Remands are defendants who appealed or transferred their cases to Superior Court and had them remanded back to the lower court. Appeals Dismissed Records Remanded (ADRR) are cases in which an appeal to Superior Court has been dismissed with the record being remanded to the court from which it came. ADRR's and remands do not constitute the dispositions of all appeals that are filed; some are disposed of by trial de novo, plea, or nolle prosequi.
- 12. Participation in the First Offender Program is limited to defendants who are charged with driving under the influence or select drug possession charges and are first-time offenders. The defendants choose to enroll in a rehabilitation program and waive their right to a speedy trial in the process. The charge is dropped once the defendant satisfactorily completes the program and pays all fees.
- 13. A consolidation represents a single individual who is indicted separately on different charges but whose charges are consolidated to be tried together, thus an individual indicted in January and again in February, and who is counted as two filings, will receive one trial disposition and one consolidation disposition if the charges are tried together.
- 14. A triable criminal case is one in which there has been an indictment, information, or notice of appeal de novo filed with the court. Defendants who have capiases or Rule 9 warrants for summonses outstanding or who have been judged to be incompetent to stand trial are not triable and are not included in the triable pending cases.

FISCAL YEAR 1999 CRIMINAL CASES — CASELOAD BREAKDOWNS FILINGS—Number of Defendants brought to Superior Court by:										
	Indi	ctment	Rule 9	Warrant	Info	ormation	О	ther*	Т	`otal
New Castle County Kent County Sussex County	3,713 1,223 357	85.0% 78.8% 20.2%	445 0 95	10.2% 0.0% 5.4%	210 319 1,313	4.8% 20.6% 74.2%	2 10 4	0.0% 0.6% 0.2%	4,370 1,552 1,769	100.0% 100.0% 100.0%
STATE	5,293	68.8%	540	7.0%	1,842	24.0%	16	0.2%	7,691	100.0%

	FISCAL YEAR 1999 CRIMINAL CASES— CASELOAD BREAKDOWNS DISPOSITIONS—Number of Defendants brought to Superior Court by:																	
	T	rial	Guilt	ty Plea		olle sequi		emand or ransfer	A	DRR	Disi	missal		P/Drug ourt**		nsoli- ition	Т	otal
New Castle Kent Sussex	45	2.8%	1,088	66.0% 68.7% 65.9%	227	18.7% 14.3% 13.0%	7	0.4%	0	0.0% 0.0% 0.0%	21	1.3%	131		65	4.1%	1,584	100.0% 100.0% 100.0%
STATE	220	2.8%	5,167	66.5%	1,283	16.5%	15	0.2%	2	0.0%	123	1.6%	524	6.7%	433	5.6%	7,767	100.0%

FISCAL YEAR 1999 CRIMINAL CASES — CASELOAD BREAKDOWNS PENDING AT THE END OF YEAR									
	Triable Pending	Non-Triable Pending	Total Pending						
New Castle County Kent County Sussex County	1,700 44.4% 367 36.6% 304 36.4%	2,128 55.6% 635 63.4% 532 63.6%	3,828 100.0% 1,002 100.0% 836 100.0%						
STATE	2,371 41.8%	3,295 58.2%	5,666 100.0%						

FISCAL YEAR 1999 CRIMINAL CASES — CASELOAD BREAKDOWNS CHANGE IN PENDING											
	Triable Pending	Non-Triable Pending	Total Pending								
New Castle County Kent County Sussex County	+67 -86 -14	-142 +54 +45	-75 -32 +31								
STATE	-33	-43	-76								

*Includes appeals, transfers, reinstatements and severances.

**FOP=First Offender Program

Source: Court Administrator and Case Scheduling Office, Superior Court; Administrative Office of the Courts.

	FISCAL YEAR 1999 CRIMINAL CASES — TYPES OF DISPOSITIONS TRIAL DISPOSITIONS—PART ONE—Number of Defendants disposed of by:												
Non-Jury Jury Trial Totals Not Guilty* No Final Disposition** Totals Average Length of Trial													
New Castle Kent Sussex	115 91.3% 44 97.8% 46 93.9%	11 8.7% 1 2.2% 3 6.1%	126 100.0% 45 100.0% 49 100.0%	76 60.3% 36 80.0% 33 67.3%	40 31.7% 6 13.3% 13 26.5%	10 7.9% 3 6.7% 3 6.1%	126 100.0% 45 100.0% 49 100.0%	3.48 days 3.27 days 1.36 days					
STATE 205 93.2% 15 6.8% 220 100.0% 145 65.9% 59 26.8% 16 7.3% 220 100.0% 2.92 days													

	FISCAL YEAR 1999 CRIMINAL CASES — TYPES OF DISPOSITIONS TRIAL DISPOSITIONS—PART TWO—Number of Defendants disposed of by:													
	Guilty	Guilty LIO	Not Guilty	Jury Pled Guilty at Trial	Trial Nol Pros/ Dismiss at Trial	Mistrial	Hung Jury	Guilty	Guilty LIO	Not Guilty	Non-Ju Pled Guilty at Trial	ry Trial Nol Pros/ Dismiss at Trial	Mistrial	TOTALS
New Castle Kent Sussex	55 29 24	0 2 1	34 4 10	14 4 7	2 2 1	6 1 1	4 2 2	7 1 1	0 0 0	2 0 2	0 0 0	2 0 0	0 0 0	126 45 49
STATE 108 3 48 25 5 8 8 9 0 4 0 2 0 220														

FISCAL YEAR 1999 CRIMINAL CASES — TYPES OF DISPOSITIONS NOLLE PROSEQUI DISPOSITIONS												
Number of Defendants With Nolle Prosequis by Special Condition Number of Defendants With Nolle Prosequis by Merit Total Number of Defendants ants Disposed of by Nolle Prosequis												
New Castle County Kent County Sussex County	461 117 38	55.5% 51.5% 16.8%	369 110 188	44.5% 48.5% 83.2%	830 227 226	100.0% 100.0% 100.0%						
STATE	616	48.0%	667	52.0%	1,283	100.0%						

LIO = Lesser Included Offense
Nol Pros= Nolle Prosequi
*Included Dismissals at Trial and Nolle Prosequis at Trial
**Hung Juries and Mistrials
Source: Court Administrator and Case Scheduling Office, Superior Court; Administrative Office of the Courts.

Explanatory Notes

- 1. Guilty Plea dispositions do not include pleas made during trials. They are included in the trial disposition totals.
- 2. "PG-Original" includes defendants who plead guilty to all charges or to the major charge of a multi-count indictment, appeal, transfer or reinstatement.
- 3. "PG-Lesser" includes defendants who pled guilty to a lesser included offense of the most serious charge, a less serious charge of a multi-count indictment or other filings, or a lesser included offense of a less serious charge of a multi-count or other filing.
- 4. A plea of nolo contendere is considered to be the equivalent of a guilty plea; e.g., a plea of nolo contendere to lesser included offense is counted with PG-Lesser.

FISCAL YEAR 1999 — CRIMINAL CASES — TYPES OF DISPOSITIONS GUILTY PLEA DISPOSITIONS — FELONY												
	PG—Original PG—Lesser PG-Information/ New Information TOTALS											
New Castle County Kent County Sussex County	1,592 519 494	89.0% 86.8% 51.7%	194 79 456	10.9% 13.2% 47.7%	2 0 5	0.1% 0.0% 0.5%	1,788 598 955	100.0% 100.0% 100.0%				
STATE 2,605 78.0% 729 21.8% 7 0.2% 3,341 100.0%												

FISCAL YEAR 1999 — CRIMINAL CASES — TYPES OF DISPOSITIONS GUILTY PLEA DISPOSITIONS — MISDEMEANOR												
	PG—Original PG—Lesser PG-Information/ New Information TOTALS											
New Castle County Kent County Sussex County	452 217 180	452 39.4% 687 59.9% 7 0.6% 1,146 100.0% 217 44.3% 273 55.7% 0 0.0% 490 100.0%										
STATE	849	46.5%	965	52.8%	12	0.7%	1,826	100.0%				

FISCAL YEAR 1999 — CRIMINAL CASES — TYPES OF DISPOSITIONS GUILTY PLEA DISPOSITIONS — TOTALS												
	PG—C	PG—Original PG—Lesser PG-Information/ New Information										
New Castle County Kent County Sussex County	2,044 736 674	2,044 69.7% 881 30.0% 9 0.3% 2,934 100.0% 736 67.6% 352 32.4% 0 0.0% 1,088 100.0%										
STATE 3,454 66.8% 1,694 32.8% 19 0.4% 5,167 100.0%												

PG= Pled Guilty

Source: Court Administrator and Case Scheduling Office, Superior Court; Administrative Office of the Courts.

SUPERIOR COURT

FISCAL YEAR 1999 CRIMINAL CASELOAD AND DISPOSITION DATA DISPOSITIONS BY OFFENSE TYPE (by defendant) — NEW CASTLE COUNTY													
VIOLENT CRIMES	TG	TNG*	TNFD**	PLEA	NOLP	ADRR	DISM	REM/ TRANS	1st OFF./ DUI	CONS	TOTAL		
Murder 1st Murder 2nd Attempted Murder 1st	6 0 2	0 0 0	1 0 0	0 3 0	2 0 0	0 0 0	0 0 0	0 0 0	0 0 0	0 0 0	9 3 2		
Manslaughter Sexual Intercourse 1st & 2nd	0 5	1 3	0 1	2 7	0 11	0	0	0 3	0	0 3	3 33		
Sexual Intercourse 3rd; Sex. Pen Sexual Contact Kidnap 1st	2 0 0	0 3 0	0 0 0	36 2 2	7 3 2	0 0 0	0 0 0	0 0 0	0 0 0	0 3 0	45 11 4		
Kidnap 2nd Robbery 1st Robbery 2nd	0 9 3	0 1 0	0 0 0	11 57 53	1 35 10	0 0 0	0 10 3	0 2 0	0 0 0	0 18 2	12 132 71		
Assault 1st Assault 2nd	3 5	0	0	13 101	3 18	0	1 7	0	0	0	20 137		
TOTAL VIOLENT CRIMES	35	11	2	287	92	0	21	5	0	29	482		
DRUG OFFENSES	TG	TNG*	TNFD**	PLEA	NOLP	ADRR	DISM	REM/	1st OFF/	CONS	TOTAL		
Trafficking Drugs Drug Delivery Possession with Intent to Deliver Possession of Drugs Other Drug-Felony Other Drug-Misdemeanor Other Drugs	4 1 4 0 1 1 0	3 1 0 1 2 0 0	4 0 0 0 0 0 0	96 96 126 213 161 59	43 34 48 55 20 28 1	0 0 0 0 0 0	0 0 6 0 4 3 0	0 0 1 0 0 0	2 11 14 90 49 39 0	0 2 3 0 3 4 0	152 145 202 359 240 134		
TOTAL DRUGS	11	7	4	751	229	0	13	1	205	12	1,233		
OTHER OFFENSES	TG	TNG*	TNFD**	PLEA	NOLP	ADRR	DISM	REM/	1st OFF/	CONS	TOTAL		
Arson Criminally Negligent Homicide Reckless Endangering Vehicular Homicide Vehicular Assault PDWDCF Other Weapons Theft RSP Burglary Forgery Escape Other Felony DUI/CUI Other Traffic Non-Traffic Misdemeanor TOTAL OTHER	2 0 0 0 0 5 1 2 1 5 1 0 9 0 0 4 3 3	0 0 0 0 0 7 1 2 1 4 0 0 6 0 0 1	0 0 0 0 0 2 0 0 0 0 0 0 0 1 0 0 1 1 1 1	8 2 31 8 26 34 89 390 116 151 155 103 319 2 38 424 1,896	3 0 5 0 2 59 28 98 27 48 62 9 111 0 13 44	0 0 0 0 0 0 0 0 0 0 0 0 0 0 0 0 0 0 0	0 0 0 0 0 21 0 6 0 9 3 0 17 0 1 9	0 0 0 0 0 1 0 0 0 0 0 0 1 0 0 0 0 0 0 0	0 0 0 0 0 0 1 0 1 0 1 0 2 0 0 1 3	0 0 0 0 3 7 4 29 3 38 15 1 18 6 41 25	13 2 36 8 31 136 124 527 149 255 237 113 484 8 95 512		
GRAND TOTAL	76	40	10	2,934	830	2	100	8	214	231	4,445		

*TNG=Trial Not Guilty, and also includes nolle prosequis and dismissals at trial.

**TNFD=Trial No Final Disposition, and includes trials ending with a hung jury and mistrials.

Source: Court Administrator and Case Scheduling Office, Superior Court; Administrative Office of the Courts.

FISCAL YEAR 1999 CRIMINAL CASELOAD AND DISPOSITION DATA DISPOSITIONS BY OFFENSE TYPE — KENT COUNTY													
VIOLENT CRIMES	TG	TNG*	TNFD**	PLEA	NOLP	ADRR	DISM	REM/ TRANS	1st OFF/ DUI	CONS	TOTAL		
Murder 1st	3	0	0	0	0	0	0	0	0	0	3		
Murder 2nd Attempted Murder 1st	0	0	0	$\begin{array}{c} 1 \\ 0 \end{array}$	0	0	0	$0 \\ 0$	0	0	1		
Manslaughter	ő	0	ő	0	ő	ő	ő	0	ő	ő	0		
Sexual Intercourse 1st & 2nd	3	1	0	7	3	0	0	5	0	0	19		
Sexual Intercourse 3rd; Sex. Pen Sexual Contact	1 0	0	0	15 3	3	0	0	$0 \\ 0$	$\begin{array}{c} 0 \\ 0 \end{array}$	0	19 4		
Kidnap 1st	ő	ő	ő	0	0	0	ő	0	0	0	0		
Kidnap 2nd	0	0	0	2	0	0	0	0	0	0	2		
Robbery 1st Robbery 2nd	3 0	0	0	20 14	4 3	0	$\begin{array}{c} 1 \\ 0 \end{array}$	0	0	0	29 17		
Assault 1st	1	ő	ő	3	0	ő	ő	ő	ő	ő	4		
Assault 2nd	1	0	0	29	6	0	3	1	0	1	41		
TOTAL VIOLENT CRIMES	12	2	0	94	20	0	4	6	0	2	140		
DRUG OFFENSES	TG	TNG*	TNFD**	PLEA	NOLP	ADRR	DISM	REM/	1st OFF/	CONS	TOTAL		
Trafficking Drugs	3	0	1	23	6	0	1	0	4	2	40		
Drug Delivery Possession with Intent to Deliver	5 1	$\begin{array}{c} 1 \\ 0 \end{array}$	0	18 19	2 4	0	0	$0 \\ 0$	7 5	2 1	35 30		
Possession of Drugs	0	0	0	66	16	0	0	0	41	1	124		
Other Drug-Felony	1	0	0	47	17	0	0	0	46	5	116		
Other Drug-Misdemeanor Other Drugs	0	0	0	25 0	8	0	0	$0 \\ 0$	26 0	2 0	61 0		
TOTAL DRUGS	10	1	1	198	53	0	1	0	129	13	406		
OTHER OFFENSES	TG	TNG*	TNFD**	PLEA	NOLP	ADRR	DISM	REM/	1st OFF/	CONS	TOTAL		
Arson	0	0	0	1	3	0	0	0	0	1	5		
Criminally Negligent Homicide	0	0	0	0	0	0	0	0	0	0	0		
Reckless Endangering Vehicular Homicide	0	0	0	21	2 0	0	1 0	$0 \\ 0$	$\begin{array}{c} 0 \\ 0 \end{array}$	0	24 0		
Vehicular Assault	ő	ő	ő	11	3	ő	ő	ő	ő	ő	14		
PDWDCF	1	0	0	6	15	0	8	0	0	4	34		
Other Weapons Theft	3	0	0	42 125	4 45	0	0	0	0	14	51 189		
RSP	0	0	0	22	3	0	0	0	0	0	25		
Burglary	2	1	0	76	16	0	1	0	0	8	104		
Forgery Escape	0	0	1 0	65 1	12 0	$0 \\ 0$	0	$0 \\ 0$	0	4 0	82 1		
Other Felony	5	1	1	177	46	0	5	0	1	9	245		
DUI/CUI	0	0	0	0	0	0	0	0	0	0	0		
Other Traffic Non-Traffic Misdemeanor	0	0	0	30 219	1 4	0	0	0	0 1	3 6	34 230		
TOTAL OTHER	14	3	2	796	154	0	16	1	2	50	1,038		
GRAND TOTAL	36	6	3	1,088	227	0	21	7	131	65	1,584		

*TNG=Trial Not Guilty, and also includes nolle prosequis and dismissals at trial.

**TNFD=Trial No Final Disposition, and includes trials ending with a hung jury and mistrials.

Source: Court Administrator and Case Scheduling Office, Superior Court; Administrative Office of the Courts.

SUPERIOR COURT

FISCAL YEAR 1999 CRIMINAL CASELOAD AND DISPOSITION DATA DISPOSITIONS BY OFFENSE TYPE — SUSSEX COUNTY												
VIOLENT CRIMES	TG	TNG*	TNFD**	PLEA	NOLP	ADRR	DISM	REM/ TRANS	1st OFF./ DUI	CONS	TOTAL	
Murder 1st Murder 2nd Attempted Murder 1st Manslaughter Sexual Intercourse 1st & 2nd Sexual Intercourse 3rd; Sex. Pen Sexual Contact Kidnap 1st Kidnap 2nd Robbery 1st Robbery 2nd Assault 1st Assault 2nd TOTAL VIOLENT CRIMES	1 1 0 0 1 0 0 0 0 0 0 2 0 0 1 3	0 0 0 0 2 0 1 2 0 1 0 0 0 0 0 0 0 0 0 0	0 0 0 0 0 0 0 0 0 0 0 0 0	2 1 0 0 21 16 14 1 0 18 11 15 81	0 0 1 0 3 8 2 1 1 2 2 23	0 0 0 0 0 0 0 0 0 0 0 0	0 0 0 0 0 0 0 0 0 0 0	0 0 0 0 0 0 0 0 0 0 0	0 0 0 0 0 0 0 0 0 0 0	0 0 0 0 0 0 0 0 0 0 0 2 0 0 0	3 2 1 0 27 24 17 4 1 25 12 18 108	
DRUG OFFENSES	TG	TNG*	TNFD**	PLEA	NOLP	ADRR	DISM	REM/ TRANS	1st OFF/ DUI	CONS	TOTAL	
Trafficking Drugs Drug Delivery Possession with Intent to Deliver Possession of Drugs Other Drug-Felony Other Drug-Misdemeanor Other Drugs TOTAL DRUGS	0 4 1 1 0 1 0	0 0 0 1 1 0 0	1 0 0 0 0 0 0 0	17 32 27 42 20 20 0	3 4 9 5 7 2 0	0 0 0 0 0 0 0	0 0 0 0 1 0 0	0 0 0 0 0 0 0	1 0 7 90 24 49 0	2 21 5 4 3 2 0	24 61 49 143 56 74 0	
OTHER OFFENSES	TG	TNG*	TNFD**	PLEA	NOLP	ADRR	DISM	REM/ TRANS	1st OFF/ DUI	CONS	TOTAL	
Arson Criminally Negligent Homicide Reckless Endangering Vehicular Homicide Vehicular Assault PDWDCF Other Weapons Theft RSP Burglary Forgery Escape Other Felony DUI/CUI Other Traffic Non-Traffic Misdemeanor TOTAL OTHER	0 0 0 0 0 0 1 0 0 2 0 1 5 5 1 2	0 0 0 0 0 0 0 0 0 1 2 0 0 0 1 0 0 1 5	0 0 0 0 0 0 0 0 0 0 0 0 0 0 1	6 0 26 0 5 1 35 192 6 153 45 35 128 110 8 57	0 0 3 0 0 8 7 44 3 35 11 0 33 4 1 3	0 0 0 0 0 0 0 0 0 0 0 0 0	0 0 0 0 0 0 0 0 0 0 0 0 0 0	0 0 0 0 0 0 0 0 0 0 0 0 0	0 0 0 0 0 0 0 0 0 0 0 0 0 0 0 0 0 0 0	0 0 4 0 1 2 7 8 8 30 16 2 8 0 3 8	6 0 33 0 6 11 50 244 18 222 72 38 176 126 13 74	
GRAND TOTAL	33	13	3	1,145	226	0	2	0	179	137	1,738	

^{*}TNG=Trial Not Guilty, and also includes nolle prosequis and dismissals at trial.

**TNFD=Trial No Final Disposition, and includes trials ending with a hung jury and mistrials.

Source: Court Administrator and Case Scheduling Office, Superior Court; Administrative Office of the Courts.

FISCAL YEAR 1999 CRIMINAL CASELOAD AND DISPOSITION DATA DISPOSITIONS BY OFFENSE TYPE — STATE												
VIOLENT CRIMES	TG	TNG*	TNFD**	PLEA	NOLP	ADRR	DISM	REM/ TRANS	1st OFF/ DUI	CONS	TOTAL	
Murder 1st Murder 2nd Attempted Murder 1st Manslaughter Sexual Intercourse 1st & 2nd Sexual Intercourse 3rd; Sex. Pen Sexual Contact Kidnap 1st Kidnap 2nd Robbery 1st Robbery 2nd	10 1 2 0 9 3 0 0 0 0 14 3 5	0 0 1 1 6 0 4 2 0 2	1 0 0 0 1 0 0 0 0 0	2 5 0 2 35 67 19 3 13 95 78	2 0 1 0 17 18 6 3 2 41 14 5	0 0 0 0 0 0 0 0 0 0	0 0 0 0 0 0 0 0 0 0	0 0 0 0 8 0 0 0 0 0 2 0	0 0 0 0 0 0 0 0 0	0 0 0 0 3 0 3 0 0 21 2	15 6 4 3 79 88 32 8 15 186 100 42	
Assault 1st Assault 2nd TOTAL VIOLENT CRIMES	9 56	3 19	0 2	211 561	47 156	0	10 25	1 11	0	5 34	286 864	
DRUG OFFENSES	TG	TNG*	TNFD**	PLEA	NOLP	ADRR	DISM	REM/ TRANS	1st OFF/ DUI	CONS	TOTAL	
Trafficking Drugs Drug Delivery Possession with Intent to Deliver Possession of Drugs Other Drug-Felony Other Drug-Misdemeanor Other Drugs TOTAL DRUGS	7 10 6 1 2 2 0	3 2 0 2 3 0 0	6 0 0 0 0 0 0	136 146 172 321 228 104 0	52 40 61 76 44 38 1	0 0 0 0 0 0 0	1 0 6 0 5 3 0	0 0 1 0 0 0 0	7 18 26 221 119 114 0	4 25 9 5 11 8 0	216 241 281 626 412 269 1 2,046	
OTHER OFFENSES	TG	TNG*	TNFD**	PLEA	NOLP	ADRR	DISM	REM/ TRANS	1st OFF/ DUI	CONS	TOTAL	
Arson Criminally Negligent Homicide Reckless Endangering Vehicular Homicide Vehicular Assault PDWDCF Other Weapons Theft RSP Burglary Forgery Escape Other Felony DUI/CUI Other Traffic Non-Traffic Misdemeanor TOTAL OTHER	2 0 0 0 0 6 5 5 1 1 1 1 19 5 1 6 6	0 0 0 0 0 7 1 3 2 7 0 0 8 0 0 2 3 3	0 0 0 0 0 0 2 0 0 0 0 1 0 3 0 0 2 8	15 2 78 8 42 41 166 707 144 380 265 139 624 112 76 700 3,499	6 0 10 0 5 82 39 187 33 99 85 9 190 4 15 51	0 0 0 0 0 0 0 0 0 0 0 0 0 0 0 1 1 1	0 0 1 0 0 29 0 7 0 10 3 0 22 1 1 9 83	0 0 0 0 0 0 1 1 1 0 0 0 0 0 0 1 0 0 3 0 0 3 0 0 0 0	0 0 0 0 0 0 1 0 1 0 1 0 3 6 1 6	1 0 4 0 4 13 12 51 11 76 35 3 35 6 47 39	24 2 93 8 51 181 225 960 192 581 391 152 905 134 142 816 4,857	

*TNG=Trial Not Guilty, and also includes nolle prosequis and dismissals at trial.

**TNFD=Trial No Final Disposition, and includes trials ending with a hung jury and mistrials.

Source: Court Administrator and Case Scheduling Office, Superior Court; Administrative Office of the Courts.

Fiscal Year 1999 Criminal Cases Performance — Explanatory Notes

- 1. The Speedy Trial Directive of Chief Justice Andrew D. Christie, effective May 16, 1990, states that 90% of all criminal defendants brought before Superior Court (except murder in the first degree cases) should be disposed of within 120 days of arrest, 98% within 180 days of arrest, and 100% within 365 days of arrest.
- 2. The charts measure the average and median time intervals between arrest and disposition, and the average and median time intervals between indictment/information and disposition. Subtracting the figures for indictment/information to disposition from the figures for arrest to disposition might not determine the time from arrest to indictment/information exactly. This is because there may be a different number of cases being counted in the different categories (i.e., unindicted nolle prosequis.)
- 3. In measuring the elapsed time of defendants for the purposes of computing compliance with speedy trial directives or average elapsed time, Superior Court excludes the following time intervals:
 - a. For all capiases, the time between the date the capias is issued and the date the capias is executed.
 - b. For all Rule 9 Summonses and Rule 9 Warrants, the time between arrest and indictment/information, if any.
 - c. For all nolle prosequis, the time between the scheduled trial date and the actual filing date of the nolle prosequis.
 - d. For all mental examination, the time between the date the examination is ordered and the receipt date for the results.
 - e. For all defendants deemed incompetent to stand trial, the period in which the defendants remain incompetent.

FISCAL YEAR 1999 — CRIMINAL CASES — PERFORMANCE SUMMARY													
	Total Number of Defendants Disposed of	Average Time from Arrest to Disposition	Median Time from Arrest to Disposition	Average Time from Arrest/ Indictment to Disposition	Median Time from Arrest/ Indictment to Disposition								
New Castle County Kent County Sussex County	4,445 1,584 1,738	178.6 days 184.0 days 93.2 days	123.7 days 150.0 days 86.3 days	144.2 days 132.9 days 59.0 days	97.4 days 102.8 days 52.9 days								
STATE	7,767	160.6 days	120.7 days	122.8 days	88.5 days								

FISCAL YEAR 1999 — CRIMINAL CASES — PERFORMANCE SUMMARY COMPLIANCE WITH SPEEDY TRIAL MANDATE				
	Total Number of	No. Disposed of	No. Disposed of	No. Disposed of
	Defendants	Within 120 Days of	Within 180 Days of	Within 365 Days of
	Disposed of	Arrest (90%)	Arrest (98%)	Arrest (100%)
New Castle County	4,445	2,145 48.3%	3,026 68.1%	3,902 87.8%
Kent County	1,584	619 39.1%	972 61.4%	1,421 89.7%
Sussex County	1,738	1,144 65.8%	1,604 92.3%	1,737 99.9%
STATE	7,767	3,908 50.3%	5,602 72.1%	7,060 90.9%

Source: Court Administrator and Case Scheduling Office, Superior Court; Administrative Office of the Courts.

FISCAL YEAR 1999 CRIMINAL CASES—PERFORMANCE COMPARISON AVERAGE TIME FROM ARREST TO DISPOSITION											
1998 1999 Change % Chan											
New Castle County Kent County Sussex County	181.8 days 143.9 days 102.0 days	178.6 days 184.0 days 93.2 days	-3.2 days +40.1 days -8.8 days	-1.8% +27.9% -8.6%							
STATE	156.2 days	160.6 days	+4.4 days	+2.8%							

FISCAL YEAR 1999 CRIMINAL CASES—PERFORMANCE COMPARISON MEDIAN TIME FROM ARREST TO DISPOSITION											
1998 1999 Change % Cha											
New Castle County Kent County Sussex County	122.8 days 109.7 days 90.9 days	123.7 days 150.0 days 86.3 days	+0.9 days +40.3 days -4.6 days	+0.7% +36.7% -5.1%							
STATE	106.4 days	120.7 days	+14.3 days	+13.4%							

FISCAL YEAR 1999 CRIMINAL CASES—PERFORMANCE COMPARISON AVERAGE TIME FROM INDICTMENT TO DISPOSITION											
	1998	1999	Change	% Change							
New Castle County Kent County Sussex County	145.9 days 97.6 days 67.2 days	144.2 days 132.9 days 59.0 days	-1.7 days +35.3 days -8.2 days	-1.2% +36.2% -12.2%							
STATE	118.7 days	122.8 days	+4.1 days	+3.5%							

FISCAL YEAR 1999 CRIMINAL CASES—PERFORMANCE COMPARISON MEDIAN TIME FROM INDICTMENT TO DISPOSITION											
1998 1999 Change % Chan											
New Castle County Kent County Sussex County	90.4 days 62.7 days 57.8 days	97.4 days 102.8 days 52.9 days	+7.0 days +40.1 days -4.9 days	+7.7% +64.0% -8.5%							
STATE	77.7 days	88.5 days	+10.8 days	+13.9%							

Source: Court Administrator and Case Scheduling Offices, Superior Court; Administrative Office of the Courts.

Fiscal Year 1999 Civil Cases — Explanatory Notes

- Complaints are suits for damages. During FY 1999, activity in the Complaints category included Complaints for Damages.
 Condemnations, Ejectments, Appeals from Justice of the Peace Courts and from Arbitration Panels, Declaratory Judgments,
 Foreign Judgments, Replevins, Foreign Attachments, Domestic Attachments, Interpleaders, Amicable Actions, Breach of
 Contract, Transfers and Removals from the Court of Chancery, Transfers and Removals from the Court of Common Pleas
 and Debt Actions.
- 2. Mechanic's Liens and Mortgages are property suits.
- 3. Involuntary Commitments are proceedings held to determine whether individuals shall be involuntarily committed as mentally ill. Because Delaware State Hospital, the state's facility for mentally ill patients is located in New Castle County, most Involuntary Commitment appeals are held in New Castle County. These actions are included in the Court's caseload.
- 4. Appeals are appeals on the record. This category includes appeals from administrative agencies, appeals from Family Court, appeals from the Court of Common Pleas and certioraris.
- 5. Miscellaneous includes all other cases.

FISCAL YEAR 1999 CIVIL CASES CASELOAD SUMMARY*												
Pending** 6/30/98 Filings Dispositions Pending Change in Pending												
New Castle County Kent County Sussex County	6,469 864 597	7,132 1,052 991	6,338 1,055 910	7,263 861 678	+794 -3 +81	+12.3% -0.3% +13.6%						
STATE	7,930	9,175	8,303	8,802	+872	+11.0%						

COMPARISON—FISCAL YEARS 1998-1999 CIVIL CASES CASELOAD FILINGS*											
1998 1999 Change % Change											
New Castle County Kent County Sussex County	6,938** 1,087 879	7,132 1,052 991	+194 -35 +112	+2.8% -3.2% +12.7%							
STATE	8,904	9,175	+271	+3.0%							

COMPARISON—FISCAL YEARS 1998-1999 CIVIL CASES CASELOAD DISPOSITIONS*											
1998** 1999 Change % Change											
New Castle County Kent County Sussex County	6,444 992 940	6,338 1,055 910	-106 +63 -30	-1.6% +6.4% -3.2%							
STATE	8,376	8,303	-73	-0.9%							

^{*}Involuntary Commitments are included in the caseload summary or comparisons.

Source: Office of the Prothonotary, Superior Court; Administrative Office of the Courts

^{**}Amended from 1998 Annual Report.

	FISCAL YEAR 1999 CIVIL CASES—CASELOAD BREAKDOWNS FILINGS														
	Com	plaints		Mechanic's Liens and Mortgages		Appeals		Involuntary Commitments		Miscellaneous		Totals			
New Castle County Kent County Sussex County	3,678 510 377	51.6% 48.5% 38.0%	1,086 226 279	15.2% 21.5% 28.2%	178 33 33	2.5% 3.1% 3.3%	900 23 38	12.6% 2.2% 3.8%	1,290 260 264	18.1% 24.7% 26.6%	7,132 1,052 991				
STATE	4,565	49.8%	1,591	17.3%	244	2.7%	961	10.5%	1,814	19.8%	9,175	100.0%			

	FISCAL YEAR 1999 CIVIL CASES—CASELOAD BREAKDOWNS DISPOSITIONS														
	Complaints	Mechanic's Liens and Mortgages	Appeals	Involuntary Commitments	Miscellaneous	Totals									
New Castle County Kent County Sussex County	3,262 51.5% 505 47.9% 327 35.9%	1,033 16.3% 249 23.6% 254 27.9%	174 2.7% 56 5.3% 48 5.3%	544 8.6% 8 0.8% 28 3.1%	1,325 20.9% 237 22.5% 253 27.8%	6,338 100.0% 1,055 100.0% 910 100.0%									
STATE	4,094 49.3%	1,536 18.5%	278 3.3%	580 7.0%	1,815 21.9%	8,303 100.0%									

	FISCAL YEAR 1999 CIVIL CASES—CASELOAD BREAKDOWNS PENDING AT END OF YEAR														
	Complaints	Mechanic's Liens and Mortgages	Appeals	Involuntary Commitments	Miscellaneous	Totals									
New Castle County Kent County Sussex County	5,305 73.0% 604 70.2% 445 65.6%	535 7.4% 139 16.1% 132 19.5%	136 1.9% 23 2.7% 23 3.4%	1,052 14.5% 20 0.0% 37 5.5%	235 3.2% 75 8.7% 41 6.0%	7,263 100.0% 861 100.0% 678 100.0%									
STATE	6,354 72.2%	806 9.2%	182 2.1%	1,109 12.6%	351 4.0%	8,802 100.0%									

	FISCAL YEAR 1999 CIVIL CASES—CASELOAD BREAKDOWNS CHANGE IN PENDING												
	Complaints	Mechanic's Liens and Mortgages	Appeals	Involuntary Commitments	Miscellaneous	Totals							
New Castle County Kent County Sussex County	+416 +5 +50	+53 -23 +25	+4 -23 -15	+356 +15 +10	-35 +23 +11	+794 -3 +81							
STATE	+471	+55	-34	+381	-1	+872							

Source: Office of the Prothonotary, Superior Court; Administrative Office of the Courts

	FISCAL YEAR 1999 CIVIL CASES — TYPES OF DISPOSITIONS COMPLAINTS DISPOSITIONS																	
	Trial Dispositions									N	lon-Tria	ıl Dispos	itions	S	-			
		gment Plaintiff		lgment for fendant	Judg	fault gment laintiff	Jud	other gment Plaintiff		gment for endant		ıntary nissal		Court smissal	(Other	Т	otals
New Castle Kent Sussex	57 8 15	1.7% 1.6% 4.6%	50 14 6	1.5% 2.8% 1.8%	151 33 11	4.6% 6.5% 3.4%	374 32 42	11.5% 6.3% 12.8%	55 2 5	1.7% 0.4% 1.5%	1,985 358 214	60.9% 70.9% 65.4%		16.4% 10.5% 6.1%	55 5 14	1.0%	3,262 505 327	100.0% 100.0% 100.0%
STATE	80	2.0%	70	1.7%	195	4.8%	448	10.9%	62	1.5%	2,557	62.5%	608	14.9%	74	1.8%	4,094	100.0%

	FISCAL YEAR 1999 CIVIL CASES — TYPES OF DISPOSITIONS MECHANIC'S LIENS AND MORTGAGES DISPOSITIONS								
	Trial Di	spositions			N	on-Trial Dispos	itions	•	
	Judgment for Plaintiff	Judgment for Defendant	Default Judgment for Plaintiff	Other Judgment for Plaintiff	Judgment for Defendant	Voluntary Dismissal	Court Dismissal	Other	Totals
New Castle Kent Sussex	2 0.2% 0 0.0% 0 0.0%	0 0.0% 0 0.0% 0 0.0%	683 66.1% 192 77.1% 171 67.3%	9 0.9% 3 1.2% 12 4.7%	1 0.1% 2 0.8% 0 0.0%	196 19.0% 34 13.7% 42 16.5%	140 13.6% 18 7.2% 19 7.5%	2 0.2% 0 0.0% 10 3.9%	1,033 100.0% 249 100.0% 254 100.0%
STATE	2 0.1%	0 0.0%	1,046 68.1%	24 1.6%	3 0.2%	272 17.7%	177 11.5%	12 0.8%	1,536 100.0%

	FISCAL YEAR 1999 CIVIL CASES — TYPES OF DISPOSITIONS APPEALS DISPOSITIONS									
	Affirmed	Reversed	Voluntary Dismissal	Court Dismissal	Remanded	Other	Totals			
New Castle Kent Sussex	63 36.2% 32 57.1% 20 41.7%	14 8.0% 2 3.6% 7 14.6%	44 25.3% 9 16.1% 20 41.7%	40 23.0% 9 16.1% 1 2.1%	9 5.2% 2 3.6% 0 0.0%	4 2.3% 2 3.6% 0 0.0%	174 100.0% 56 100.0% 48 100.0%			
STATE	115 41.4%	23 8.3%	73 26.3%	50 18.0%	11 4.0%	6 2.2%	278 100.0%			

Source: Prothonotary's Offices, Superior Court; Administrative Office of the Courts.

FISCAL YEAR 1999 CIVIL CASES TRIALS								
Number of Number Number of Number Special Jury Total Number Number of Number of Average Tri Jury Trials Trials Trials Of Trials Days Time								
New Castle County Kent County Sussex County	117 18 12	37 2 10	0 0 0	154 20 22	417 61 44	2.71 days 3.05 days 2.00 days		
STATE	147	49	0	196	522	2.66 days		

	FISCAL YEAR 1999 CIVIL CASES CALENDAR ACTIVITY								
			Cases Continued for Settlement	Cases Continued Due to Lack of Judge	Cases Continued at Request of Attorney	Total Cases Rescheduled			
New Castle Kent Sussex	154 13.7% 20 17.4% 22 16.4%	595 52.8% 45 39.1% 46 34.3%	36 3.2% 4 3.5% 19 14.2%	19 1.7% 17 14.8% 2 1.5%	322 28.6% 29 25.2% 45 33.6%	1,126 100.0% 115 100.0% 134 100.0%			
STATE	196 14.3%	686 49.9%	59 4.3%	38 2.8%	396 28.8%	1,375 100.0%			

FISCAL YEAR 1999 CIVIL CASES PERFORMANCE SUMMARY							
	COMPI	LAINTS	MECHANIC'S LIENS AND MORTGAGES				
	Number of Average Time from Filing to Disposition		Number of Dispositions	Average Time from Filing to Disposition			
New Castle County Kent County Sussex County	3,262 505 327	434.0 days 472.3 days 402.9 days	1,033 249 254	185.1 days 214.2 days 184.1 days			
STATE	4,094	436.2 days	1,536	189.6 days			

	FISCAL YEAR 1999 CIVIL CASES PERFORMANCE SUMMARY								
	APP	EALS	MISCEL	LANEOUS	INVOLUNTARY COMMITMENTS				
	Number of Dispositions	Average Time from Filing to Disposition	Number of Dispositions	Average Time from Filing to Disposition	Number of Dispositions	Average Time From Filing to Disposition			
New Castle Kent Sussex	174 56 48	247.6 days 239.7 days 303.1 days	1,325 237 253	65.6 days 48.8 days 47.1 days	544 8 28	186.9 days 144.5 days 238.4 days			
STATE	278	255.6 days	1,815	60.8 days	580	188.8 days			

Source: Prothonotary's Office, Superior Court; Administrative Office of the Courts.

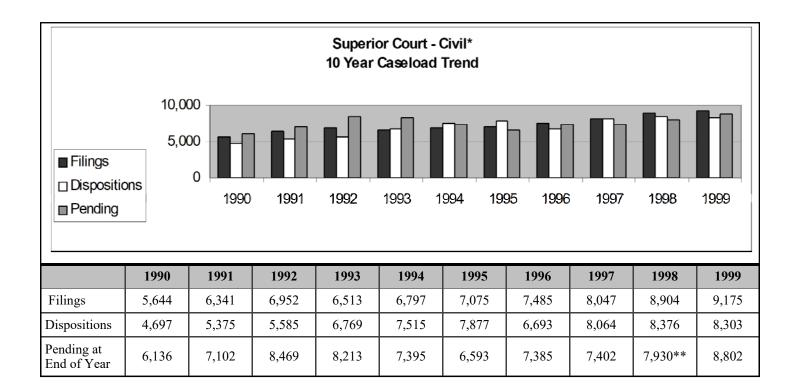
	FISCAL YEAR 1999 CIVIL CASES — PERFORMANCE BREAKDOWNS COMPLAINTS—METHOD—Number of Cases Disposed of by:								
	METHOD OF DISPOSITION								
	Trial	Arbitrator's Order	Default Judgment	Voluntary Dismissal	Court Dismissal	Other	Total		
New Castle Kent Sussex	107 3.3% 22 4.4% 21 6.4%	429 13.2% 28 5.5% 33 10.1%	33 6.5%	1,985 60.9% 358 70.9% 214 65.4%	535 16.4% 53 10.5% 20 6.1%	55 1.7% 11 2.2% 28 8.6%	3,262 100.0% 505 100.0% 327 100.0%		
STATE	150 3.7%	490 12.0%	195 4.8%	2,557 62.5%	608 14.9%	94 2.3%	4,094 100.0%		

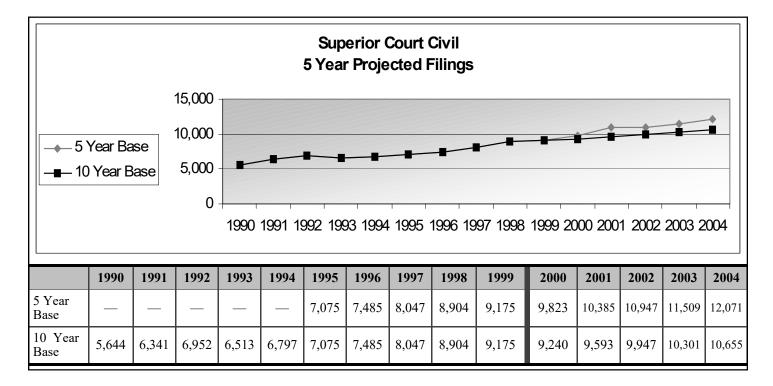
FISCAL YEAR 1999 CIVIL CASES — PERFORMANCE BREAKDOWNS COMPLAINTS—ELAPSED TIME—Number of Days From Filing to Disposition:								
		AVERAGE TIM	IE FROM FILING	TO DISPOSITION	I			
	Trial	Arbitrator's Order	Default Judgment	Voluntary Dismissal	Other *	Total		
New Castle Kent Sussex	798.0 days 944.9 days 661.3 days	337.4 days 294.3 days 374.3 days	197.9 days 206.5 days 154.3 days	429.1 days 451.4 days 381.3 days	515.2 days 641.8 days 463.0 days	434.0 days 472.3 days 402.9 days		
STATE	800.4 days	337.4 days	196.9 days	428.2 days	523.2 days	436.2 days		

	FISCAL YEAR 1999 CIVIL CASES — PERFORMANCE BREAKDOWNS MECHANIC'S LIENS AND MORTGAGES—Number of Cases Disposed of by:								
	METHOD OF DISPOSITION								
	Trial	Arbitrator's Order	Default Judgment	Voluntary Dismissal	Court Dismissal	Other	Total		
New Castle Kent Sussex	2 0.2% 0 0.0% 0 0.0%	10 1.0% 1 0.4% 0 0.0%	683 66.1% 192 77.1% 171 67.3%	196 19.0% 34 13.7% 42 16.5%	140 13.6% 18 7.2% 19 7.5%	2 0.2% 4 1.6% 22 8.7%	1,033 100.0% 249 100.0% 254 100.0%		
STATE	2 0.1%	11 0.7%	1,046 68.1%	272 17.7%	177 11.5%	28 1.8%	1,536 100.0%		

MECHAN	FISCAL YEAR 1999 CIVIL CASES — PERFORMANCE BREAKDOWNS MECHANIC'S LIENS AND MORTGAGES —ELAPSED TIME—Number of Days From Filing to Disposition:									
	AVERAGE TIME FROM FILING TO DISPOSITION									
	Trial	Arbitrator's Order	Default Judgment	Voluntary Dismissal	Other *	Total				
New Castle Kent Sussex	966.5 days —— days —— days	337.2 days 635.0 days —— days	122.0 days 153.1 days 123.7 days	211.8 days 362.4 days 245.9 days	429.7 days 499.9 days 373.1 days	185.1 days 214.2 days 184.1 days				
STATE	966.5 days	364.3 days	128.0 days	235.8 days	426.0 days	189.6 days				

*Court dismissal included with "other" in elapsed time breakdowns. Source: Prothonotary's Offices, Superior Court; Administrative Office of the Courts.





^{*}Involuntary commitments are included in the caseload.

Source: Administrative Office of the Courts.

^{**}Amended from 1998 Annual Report.

Fiscal Year 1999 Arbitration Cases — Explanatory Notes

- 1. Arbitration is compulsory for civil cases in which:
 - a. Trial is available
 - b. Monetary damages are sought, and
 - c. Non-monetary damages are substantial, and
 - d. Damages do not exceed \$100,000.
- 2. The President Judge of Superior Court or his designee assigns each arbitration case to an arbitrator who is appointed pursuant to the following guidelines:
 - a. The parties may request a specific arbiter by joint agreement,
 - b. If the parties fail to mutually agree upon an arbitrator of their choice, the Court provides a list of three (3) alternative arbitrators for review by the parties. The plaintiff(s) and the defendant(s) may each strike one alternative arbitrator, and the Court appoints the arbitrator from the remaining alternative arbitrators.
- 3. The arbitrator's decision is to be in the form of a written order. The order is to become a judgment of the court unless a trial de novo is requested. Any party may request a trial de novo before Superior Court within 20 days following the arbitrator's order.

FISCAL YEAR 1999 ARBITRATION CASES CASELOAD SUMMARY								
	Pending* 6/30/98	Filings	Dispositions**	Pending 6/30/99	Change in Pending	% Change in Pending		
New Castle County Kent County Sussex County	3,499 585 391	3,815 615 305	3,435 595 297	3,879 605 399	+380 +20 +8	+10.9% +3.4% +2.0%		
STATE	4,475	4,735	4,327	4,883	+408	+9.1%		

COMPARISON—FISCAL YEARS 1998-1999 ARBITRATION CASELOAD FILINGS							
	1998	1999	Change	% Change			
New Castle County Kent County Sussex County	3,775 594 341	3,815 615 305	+40 +21 -36	+1.1% +3.5% -10.6%			
STATE	4,710	4,735	+25	+0.5%			

COMPARISON—FISCAL YEARS 1998-1999 ARBITRATION CASES CASELOAD DISPOSITIONS**							
1998 1999 Change % Change							
New Castle County 2,938 3,435 +497 +16.9% Kent County 497 595 +98 +19.7% Sussex County 279 297 +18 +6.5%							
STATE	3,714	4,327	+613	+16.5%			

^{*}Pending amended from 1998 Annual Report.

Source: Arbitration Unit, Superior Court; Administrative Office of the Courts.

^{**}Does not include cases where there is a de novo application.

FISCAL YEAR 1999 - ARBITRATION CASES CASELOAD FILINGS							
Cases Eligible for Arbitration*	Arbitration	Cases Filed	Non-Arbitrat	ion Cases Filed	Tota	l Filed	
New Castle County Kent County Sussex County	3,815 615 305	80.1% 83.6% 46.5%	949 121 351	19.9% 16.4% 53.5%	4,764 736 656	100.0% 100.0% 100.0%	
STATE	4,735	76.9%	1,421	23.1%	6,156	100.0%	
All Civil Cases**	Arbitration	Cases Filed	Non-Arbitrat	ion Cases Filed	Tota	l Filed	
New Castle County Kent County Sussex County	3,815 615 305	53.5% 58.5% 30.8%	3,317 437 686	46.5% 41.5% 69.2%	7,132 1,052 991	100.0% 100.0% 100.0%	
STATE	4,735	51.6%	4,440	48.4%	9,175	100.0%	

FISCAL YEAR 1999 - ARBITRATION - METHOD OF DISPOSTION NUMBER OF DISPOSITIONS								
	Removed Before Hearing Final Dispositions- Arbitrator's Order					al***		
New Castle County Kent County Sussex County	2,996 566 263	87.2% 95.1% 88.6%	439 29 34	12.8% 4.9% 11.4%	3,435 595 297	100.0% 100.0% 100.0%		
STATE	STATE 3,825 88.4% 502 11.6% 4,327 100.0%							

FISCAL YEAR 1999 - ARBITRATION - METHOD OF DISPOSTION NUMBER OF DISPOSITIONS										
		DISPO	SED BEF	ORE HEAR	NG		ARBITR	ATOR'S O	RDERS	
	Defau	ılt Judgment	Dismis	Dismissed/Settled Other Final Disposition Total***				tal***		
New Castle County Kent County Sussex County	658 172 14	19.2% 28.9% 4.7%	2,208 345 205	345 58.0% 49 8.2% 29 4.9%				4.9%	3,435 595 297	100.0% 100.0% 100.0%
STATE	844	19.5%	2,758	63.7%	223	5.2%	502	11.6%	4,327	100.0%

*Include complaints and mechanic's liens and mortgages.

**Involuntary commitments are included in total civil filings.

***Does not include cases where there is a de novo application.

Source: Arbitration Unit, Superior Court; Administrative Office of the Courts.

FAMILY COURT

Legal Authorization

The Family Court Act, Title 10, Chapter 9, Delaware Code, authorizes the Family Court.

Court History

The Family Court of the State of Delaware has its origin in the Juvenile Court for the city of Wilmington which was founded in 1911. A little over a decade later, in 1923, the jurisdiction of the Juvenile Court for the city of Wilmington was extended to include New Castle County. In 1933, the Juvenile Court for Kent and Sussex Counties was created.

From the early 1930s, there was a campaign to establish a Family Court in the northernmost county, and this ideal was achieved in 1945 when the legislature created the Family Court for New Castle County, Delaware. In 1951, legislation was enacted to give the Juvenile Court for Kent and Sussex Counties jurisdiction over all family matters, and in early 1962, the name of the Juvenile Court for Kent and Sussex Counties was changed to the Family Court for Kent and Sussex counties.

As early as the 1950s, the concept of a statewide Family Court had been endorsed. The fruition of this concept as realized with the statutory authorization of the Family Court of the State of Delaware in 1971.

Geographic Organization

The Family Court is a unified



statewide court with branches in New Castle County at Wilmington, Kent County at Dover, and Sussex County at Georgetown.

Legal Jurisdiction

The Family Court has had conferred upon it by the General Assembly jurisdiction over juvenile delinquency, child neglect, dependency, child abuse, adult misdemeanor crimes against juveniles, child and spouse support, paternity of children, custody and visitation of children, adoptions, terminations of parental rights, divorces and annulments, property divisions, specific enforcement of separation agreements, guardianship over minors, imperiling the family relationship, orders of protection from abuse, and intrafamily misdemeanor crimes.

The Family Court does not have jurisdiction over adults charged with felonies or juveniles charged with first and second degree murder, rape, or kidnapping.

Cases are appealed to the Supreme Court with the exception of adult criminal cases which are appealed to the Superior Court.

Judges

Family Court has allowed 15 judges of equal judicial authority, one of whom is appointed by the Governor as chief judge and who is the chief administrative and executive officer for the Court. A bare majority of the judges must be of one major political party with the remainder of the other major political party.

The Governor nominates the judges, who must be confirmed by the Senate. The judges are appointed for 12-year terms. Judges must have been duly admitted to the practice of law before the Supreme Court of Delaware at least five years prior to appointment and must have a knowledge of the law and interest in and understanding of family and child problems. They shall not practice law during their tenure and may be reappointed.

Other Judicial Personnel

Family Court uses masters and commissioners to hear specific types of cases. Masters are appointed by the chief judge and serve at the chief judge's pleasure, while commissioners are appointed for four-year terms by the Governor with the consent of a majority of the Senate.

Support Personnel

The Family Court has a staff of more than 290 persons in addition to judicial officers. The Court has a court administrator, directors, clerks of court, clerks, secretaries, typists, accountants, judicial assistants, mediation/arbitration officers, intake officers, program coordinators and volunteers working in all areas of the Court.

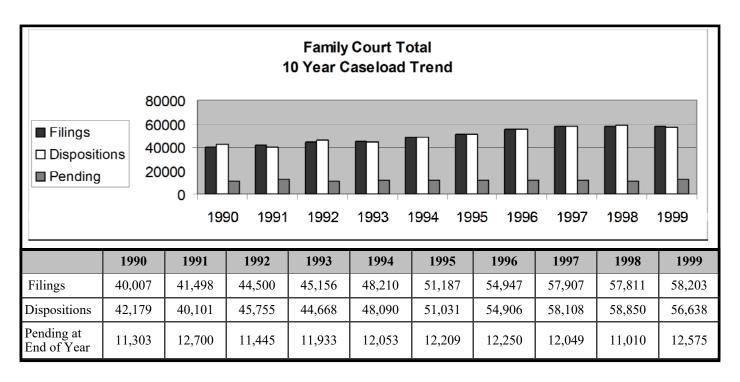
Fiscal Year 1999 Total Cases Workload Explanatory Notes

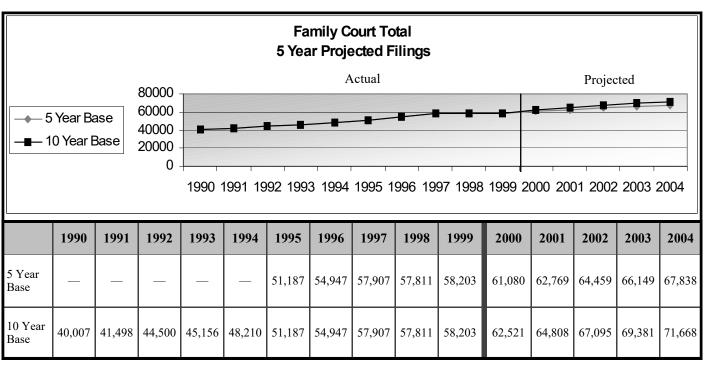
- 1. The unit of count in the Family Court adult criminal, juvenile delinquency, and civil cases is the filing.
- 2. A criminal or delinquency filing is defined as one incident filed against one individual. Each incident is counted separately, so that three (3) incidents brought before the Court on a single individual are counted as three (3) criminal or delinquency filings or multiple charges.
 - a. A single criminal or delinquency filing may be comprised of a single or multiple charges relating to a single incident.
 - b. A criminal filing received by the Court in the form of an information or a complaint, and a delinquency filing is received by the Court in the form of a petition or a complaint.
- 3. A civil filing is defined as a single civil incident filed with Family Court. A civil incident is initiated by a petition. In the instance of a divorce, although the petition may contain multiple matters ancillary to the divorce, each person is counted as one filing.

FISCAL YEAR 1999 — TOTAL CASELOAD SUMMARY CASELOAD SUMMARY							
	Pending 6/30/98	Filings	Dispositions	Pending 6/30/99	Change in Pending	% Change in Pending	
New Castle County Kent County Sussex County	nty 5,636 34,817 32,738 7,715 +2,079 +36.9% 2,390 11,020 11,530 1,880 -510 -21.3% 2,984 12,366 12,370 2,980 -4 -0.1%						
STATE	11,010	58,203	56,638	12,575	+1,565	+14.2%	

COMPARISON — FISCAL YEAR 1998-1999 — TOTAL CASES CASELOAD FILINGS							
1998 1999 Change % Change							
New Castle County 33,694 34,817 +1,123 +3.3% Kent County 11,676 11,020 -656 -5.6% Sussex County 12,441 12,366 -75 -0.6%							
STATE	57,811	58,203	+392	+0.7%			

COMPARISON—FISCAL YEARS 1999 — TOTAL CASES CASELOAD DISPOSITIONS								
1998 1999 Change % Change								
New Castle County Kent County Sussex County	Kent County 11,303 11,530 +227 +2.0%							
STATE	58,850	56,638	-2,212	-3.8%				





Trend lines computed by linear regression.

FAMILY COURT

FISCAL YEAR 1999 — ADULT CRIMINAL CASES CASELOAD SUMMARY							
	Pending 6/30/98	Filings	Dispositions	Pending 6/30/99	Change in Pending	% Change in Pending	
New Castle County Kent County Sussex County	y 561 2,434 2,247 748 +187 +33.3% 167 1,075 1,114 128 -39 -23.4% 198 1,311 1,344 165 -33 -16.7%						
STATE	926	4,820	4,705	1,041	+115	+12.4%	

COMPARISON—FISCAL YEAR 1998-1999 — ADULT CRIMINAL CASES CASELOAD FILINGS							
	1998	1999	Change	% Change			
New Castle County 3,217 2,434 -783 -24.3% Kent County 1,095 1,075 -20 -1.8% Sussex County 1,384 1,311 -73 -5.3%							
STATE	5,696	4,820	-876	-15.4%			

COMPARISON—FISCAL YEARS 1998-1999 — ADULT CRIMINAL CASES CASELOAD DISPOSITIONS							
1998 1999 Change % Change							
New Castle County 3,328 2,247 -1,081 -32.5% Kent County 1,095 1,114 +19 +1.7% Sussex County 1,588 1,344 -244 -15.4%							
STATE	STATE 6,011 4,705 -1,306 -21.7%						

FISCAL YEAR 1999 — JUVENILE DELINQUENCY CASES CASELOAD SUMMARY							
	Pending 6/30/98	Filings	Dispositions	Pending 6/30/99	Change in Pending	% Change in Pending	
New Castle County Kent County Sussex County	756 7,887 7,389 1,254 +498 +65.9% 463 2,004 2,157 310 -153 -33.0% 593 2,255 2,261 587 -6 -1.0%						
STATE	1,812	12,146	11,807	2,151	+339	+18.7%	

COMPARISON—FISCAL YEARS 1998-1999 — JUVENILE DELINQUENCY CASES CASELOAD FILINGS							
	1998	1999	Change	% Change			
New Castle County 6,849 7,887 +1,038 +15.2% Kent County 2,106 2,004 -102 -4.8% Sussex County 2,412 2,255 -157 -6.5%							
STATE	11,367	12,146	+779	+6.9%			

COMPARISON—FISCAL YEARS 1998-1999—JUVENILE DELINQUENCY CASES CASELOAD DISPOSITIONS							
	1998	1999	Change	% Change			
New Castle County Kent County Sussex County	7,394 2,021 2,667	7,389 2,157 2,261	-5 +136 -406	-0.1% +6.7% -15.2%			
STATE	12,082	11,807	-275	-2.3%			

FISCAL YEAR 1999 JUVENILE DELINQUENCY CASES — CASELOAD BREAKDOWN FILINGS									
	Felony	Misdemeanor	Traffic	TOTALS					
New Castle County Kent County Sussex County	1,769 22.4% 306 15.3% 307 13.6%	5,352 67.9% 1,300 64.9% 1,617 71.7%	766 9.7% 398 19.9% 331 14.7%	7,887 100.0% 2,004 100.0% 2,255 100.0%					
STATE	2,382 19.6%	8,269 68.1%	1,495 12.3%	12,146 100.0%					

FISCAL YEAR 1999 JUVENILE DELINQUENCY CASES — CASELOAD BREAKDOWN DISPOSITIONS								
	Felony	Misdemeanor	Traffic	TOTALS				
New Castle County Kent County Sussex County	1,730 23.4% 329 15.3% 285 12.6%	4,912 66.5% 1,419 65.8% 1,608 71.1%	747 10.1% 409 19.0% 368 16.3%	7,389 100.0% 2,157 100.0% 2,261 100.0%				
STATE	2,344 19.9%	7,939 67.2%	1,524 12.9%	11,807 100.0%				

FISCAL YEAR 1999 JUVENILE DELINQUENCY CASES — CASELOAD BREAKDOWN PENDING AT END OF YEAR								
	Felony	Misdemeanor	Traffic	TOTALS				
New Castle County Kent County Sussex County	205 16.3% 41 13.2% 79 13.5%	976 77.8% 246 79.4% 443 75.5%	73 5.8% 23 7.4% 65 11.1%	1,254 100.0% 310 100.0% 587 100.0%				
STATE	325 15.1%	1,665 77.4%	161 7.5%	2,151 100.0%				

FISCAL YEAR 1999 JUVENILE DELINQUENCY CASES — CASELOAD BREAKDOWN CHANGE IN PENDING							
	Felony	Misdemeanor	Traffic	TOTALS			
New Castle County Kent County Sussex County	+39 -23 +22	+440 -119 +9	+19 -11 -37	+498 -153 -6			
STATE	+38	+330	-29	+339			

FISCAL YEAR 1999 — CIVIL CASES CASELOAD SUMMARY							
	Pending 6/30/98	Filings	Dispositions	Pending 6/30/99	Change in Pending	% Change in Pending	
New Castle County Kent County Sussex County	4,319 1,760 2,193	24,496 7,941 8,800	23,102 8,259 8,765	5,713 1,442 2,228	+1,394 -318 +35	+32.3% -18.1% +1.6%	
STATE	8,272	41,237	40,126	9,383	+1,111	+13.4%	

COMPARISON—FISCAL YEARS 1998-1999 — CIVIL CASES CASELOAD FILINGS							
	1998	1999	Change	% Change			
New Castle County Kent County Sussex County	23,628 8,475 8,645	24,496 7,941 8,800	+868 -534 +155	+3.7% -6.3% +1.8%			
STATE	40,748	41,237	+489	+1.2%			

COMPARISON—FISCAL YEARS 1998-1999 — CIVIL CASES CASELOAD DISPOSITIONS							
	1998	1999	Change	% Change			
New Castle County Kent County Sussex County	24,292 8,187 8,278	23,102 8,259 8,765	-1,190 +72 +487	-4.9% +0.9% +5.9%			
STATE	40,757	40,126	-631	-1.5%			

FISCAL YEAR 1999 CIVIL CASES — CASELOAD BREAKDOWN FILINGS								
	Divorces and Annulments	RTSC/Other Civil Contempts	New Non-Support	Support Arrearages	Support Modifications	Custody		
New Castle Co. Kent County Sussex County	2,215 9.0% 804 10.1% 720 8.2% 3,739 9.1%	806 3.3% 236 3.0% 194 2.2% 1,236 3.0%	4,071 16.6% 867 10.9% 1,242 14.1% 6,180 15.0%	5,582 22.8% 1,812 22.8% 2,480 28.2% 9,874 23.9%	2,167 8.8% 557 7.0% 720 8.2% 3,444 8.4%	2,269 9.3% 847 10.7% 927 10.5% 4,043 9.8%		
	Visitation	Protection From Abuse	Adoptions	Termination of Parental Rights	Miscellaneous	TOTALS		
New Castle Co. Kent County Sussex County	612 2.5% 300 3.8% 277 3.1%	1,945 7.9% 677 8.5% 541 6.1%	125 0.5% 27 0.3% 37 0.4%	106 0.4% 32 0.4% 30 0.3%	4,598 18.8% 1,782 22.4% 1,632 18.5%	24,496 100.0% 7,941 100.0% 8,800 100.0%		
STATE	1,189 2.9%	3,163 7.7%	189 0.5%	168 0.4%	8,012 19.4%	41,237 100.0%		

	FISCAL YEAR 1999 CIVIL CASES — CASELOAD BREAKDOWN DISPOSITIONS								
	Divorces and Annulments	RTSC/Other Civil Contempts	New Non-Support	Support Arrearages	Support Modifications	Custody			
New Castle Co. Kent County Sussex County	2,376 10.3% 806 9.8% 718 8.2% 3,900 9.7%	725 3.1% 270 3.3% 157 1.8% 1,152 2.9%	3,932 17.0% 991 12.0% 1,333 15.2% 6,256 15.6%	4,649 20.1% 1,916 23.2% 2,408 27.5% 8,973 22.4%	2,105 9.1% 614 7.4% 762 8.7% 3,481 8.7%	2,400 10.4% 981 11.9% 962 11.0% 4,343 10.8%			
	Visitation	Protection From Abuse	Adoptions	Termination of Parental Rights	Miscellaneous	TOTALS			
New Castle Co. Kent County Sussex County	602 2.6% 307 3.7% 267 3.0%	1,898 8.2% 668 8.1% 547 6.2%	162 0.7% 24 0.3% 41 0.5%	114 0.5% 8 0.1% 12 0.1%	4,139 17.9% 1,674 20.3% 1,558 17.8%	23,102 100.0% 8,259 100.0% 8,765 100.0%			
STATE	1,176 2.9%	3,113 7.8%	227 0.6%	134 0.3%	7,371 18.4%	40,126 100.0%			

RTSC=Rules to Show Cause Source: Court Administrator, Family Court; Administrative Office of the Courts.

	FISCAL YEAR 1999 CIVIL CASES — CASELOAD BREAKDOWN PENDING AT END OF YEAR								
	Divorces and Annulments	RTSC/Other Civil Contempts	New Non-Support	Support Arrearages	Support Modifications	Custody			
New Castle Co. Kent County Sussex County	314 5.5% 280 19.4% 273 12.3%	249 4.4% 14 1.0% 100 4.5%	1,127 19.7% 178 12.3% 314 14.1%	1,296 22.7% 269 18.7% 675 30.3%	528 9.2% 93 6.4% 153 6.9%	866 15.2% 197 13.7% 277 12.4%			
STATE	867 9.2%	363 3.9%	1,619 17.3%	2,240 23.9%	774 8.2%	1,340 14.3%			
	Visitation	Protection From Abuse	Adoptions	Termination of Parental Rights	Miscellaneous	TOTALS			
New Castle Co. Kent County Sussex County	248 4.3% 82 5.7% 103 4.6%	123 2.2% 25 1.7% 16 0.7%	45 0.8% 21 1.5% 13 0.6%	81 1.4% 39 2.7% 35 1.6%	836 14.6% 244 16.9% 269 12.1%	5,713 100.0% 1,442 100.0% 2,228 100.0%			
STATE	433 4.6%	164 1.7%	79 0.8%	155 1.7%	1,349 14.4%	9,383 100.0%			

	FISCAL YEAR 1999 CIVIL CASES — CASELOAD BREAKDOWN CHANGE IN PENDING							
	Divorces and Annulments	RTSC/Other Civil Contempts	New Non-Support	Support Arrearages	Support Modifications	Custody		
New Castle Co. Kent County Sussex County	-161 -2 +2	+81 -34 +37	+139 -124 -91	+933 -104 +72	+62 -57 -42	-131 -134 -35		
STATE	-161	+84	-76	+901	-37	-300		
	Visitation	Protection From Abuse	Adoptions	Termination of Parental Rights	Miscellaneous	TOTALS		
New Castle Co. Kent County Sussex County	+10 -7 +10	+47 +9 -6	-37 +3 -4	-8 +24 +18	+459 +108 +74	+1,394 -318 +35		
STATE	+13	+50	-38	+34	+641	+1,111		

RTSC=Rules to Show Cause Source: Court Administrator, Family Court; Administrative Office of the Courts.

Fiscal Year 1999 Arbitration Explanatory Notes

- 1. Arbitration is an informal proceeding in which a specially trained arbitration officer attempts to resolve juvenile delinquency cases involving minor charges and adult criminal cases involving selected misdemeanors.
- 2. Family Court decides according to established criteria if a case should be prosecuted at a formal hearing or if it should be referred to the Arbitration Unit.
- 3. An arbitration officer determines if the case should be dismissed, sent to a formal hearing, or kept open. A case is kept open if a defendant is required to fulfill conditions set by the officer and agreed to by the defendants.
- 4. The complainant, victim, defendant, or parent has ten (10) days to request a review of the disposition. The review is done by a deputy attorney general, who either upholds the disposition or decides that the manner should go to a formal hearing.

FISCAL YEAR 1999 — ARBITRATION CASES CASELOAD SUMMARY						
	Pending 6/30/98	Filings	Dispositions	Pending 6/30/99	Change in Pending	% Change in Pending
New Castle County Kent County Sussex County	247 5 53	1,048 626 769	1,119 631 812	176 0 10	-71 -5 -43	-28.7% -100.0% -81.1%
STATE	305	2,443	2,562	186	-119	-39.0%

COMPARISON—FISCAL YEARS 1998—1999 — ARBITRATION CASES CASELOAD FILINGS								
	1998 1999 Change % Change							
New Castle County Kent County Sussex County	1,330 568 673	1,048 626 769	-282 +58 +96	-21.2% +10.2% +14.3%				
STATE	2,571	2,443	-128	-5.0%				

COMPARISON—FISCAL YEARS 1998—1999 — ARBITRATION CASES CASELOAD DISPOSITIONS							
	1998 1999 Change % Change						
New Castle County Kent County Sussex County	1,286 578 668	1,119 631 812	-167 +53 +144	-13.0% +9.2% +21.6%			
STATE	2,532	2,562	+30	+1.2%			

Fiscal Year 1999 Mediation Explanatory Notes

- 1. Mediation is a pre-adjudicatory proceeding where a trained mediator attempts to assist the parties in reaching an agreement in disputes involving child custody, support, visitation, guardianships, imperilling family relations, and rules to show cause. Mediation is mandatory in child custody, visitation and support matters.
- 2. If the parties are unable to reach an agreement, the matter is scheduled for a hearing before a master or a judge.

FISCAL YEAR 1999 — MEDIATION CASES CASELOAD SUMMARY						
	Pending 6/30/98	Filings	Dispositions	Pending 6/30/99	Change in Pending	% Change in Pending
New Castle County Kent County Sussex County	147 334 144	8,298 2,742 3,292	8,347 2,873 3,202	98 203 234	-49 -131 +90	-33.3% -39.2% +62.5%
STATE	625	14,332	14,422	535	-90	-14.4%

COMPARISON—FISCAL YEARS 1998—1999 — MEDIATION CASES CASELOAD FILINGS							
	1998	1999	Change	% Change			
New Castle County Kent County Sussex County	8,137 2,936 3,084	8,298 2,742 3,292	+161 -194 +208	+2.0% -6.6% +6.7%			
STATE	14,157	14,332	+175	+1.2%			

COMPARISON—FISCAL YEARS 1998—1999 — MEDIATION CASES CASELOAD DISPOSITIONS							
	1998	1999	Change	% Change			
New Castle County Kent County Sussex County	8,173 2,791 3,180	8,347 2,873 3,202	+174 +82 +22	+2.1% +2.9% +0.7%			
STATE	14,144	14,422	+278	+2.0%			

COURT OF COMMON PLEAS

Legal Authorization

The statewide Court of Common Pleas was created by Title 10, Chapter 13 of the Delaware Code, effective July 5, 1973.

Court History

Initially established under William Penn in the 17th Century, the Court of Common Pleas served as the supreme judicial authority in the State. During the latter part of the 18th Century and through most of the 19th Century; however, the Court was abolished during an era of Court reorganization.

The modern day Court of Common Pleas was established in 1917 when a Court of limited civil and criminal jurisdiction was established in New Castle County. A Court of Common Pleas was later established in Kent County in 1931 and Sussex County in 1953.

In 1969, the three County Courts of Common Pleas became State Courts. In 1973, the three Courts merged into a single Statewide Court of Common Pleas.

In 1994, The Commission on Delaware Courts 2000 recommended new jurisdiction for the Court of Common Pleas as vital to the Delaware court system. Legislation implementing the Commission Report vested



significant new areas of jurisdiction in the Court in 1995.

On May 1, 1998, the Municipal Court was merged into the State court system, and pending cases were transferred to the Court of Common Pleas.

Geographic Organization

The Court of Common Pleas sits in each of the three counties at the respective county seats.

Legal Jurisdiction

The Court of Common Pleas has statewide jurisdiction, which includes concurrent jurisdiction with Superior Court in civil matters where the amount in controversy, exclusive of interest, does not exceed \$50,000 on the complaint. There is no limitation in amount on counterclaims and crossclaims. All civil cases are tried without a jury.

The Court has criminal jurisdiction over all misdemeanors occurring in the state of Delaware except certain drug -related offenses. It is also responsible for all preliminary hearings. Jury trial is available to all defendants.

The Court has jurisdiction over appeals from Justice of the Peace and Alderman's Courts in both civil and criminal cases. It also has jurisdiction over administrative appeals from the Department of Motor Vehicles.

Judges

There are seven judges of the Court of Common Pleas, of which five are to be residents of New Castle County, one of Kent County, and one of Sussex County. They are nominated by the Governor with the confirmation of the Senate for 12-year terms. They must have been actively engaged in the general practice of law in the State of Delaware for at least five vears and must be citizens of the State. A majority of not more than one Judge may be from the same political party. The Chief Judge, also appointed by the Governor, serves as the administrative head of the Court during his term of appointment.

Support Personnel

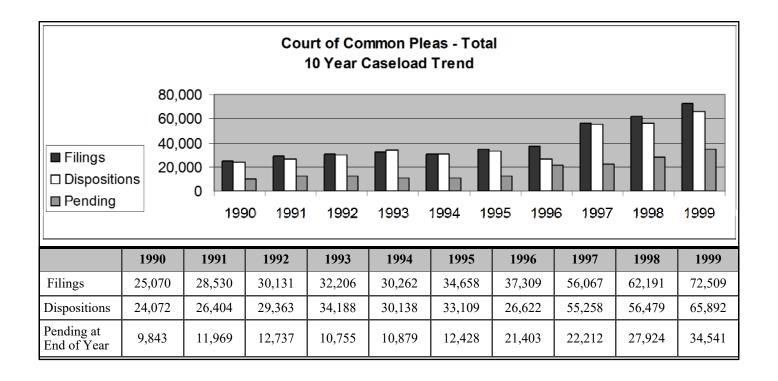
Personnel are appointed by the Chief Judge of the Court of Common Pleas, including a Court Administrator and one Clerk of the Court for each county. Other employees as are necessary are also added, including bailiffs, court reporters, secretaries, clerks, and presentence officers.

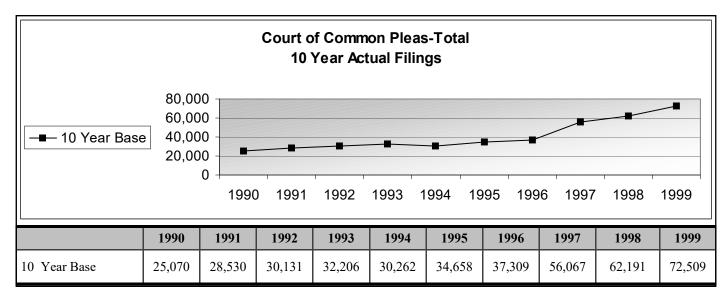
COURT OF COMMON PLEAS

FISCAL YEAR 1999 — TOTAL CASES CASELOAD SUMMARY — Number of Defendants						
	Pending 6/30/98	Filings	Dispositions	Pending 6/30/99	Change in Pending	% Change in Pending
New Castle County Kent County Sussex County	18,055 4,439 5,430	36,002 15,871 20,636	30,476 15,136 20,280	23,581 5,174 5,786	+5,526 +735 +356	+30.6% +16.6% +6.6%
STATE	27,924	72,509	65,892	34,541	+6,617	+23.7%

COMPARISON — FISCAL YEARS 1998-1999 — TOTAL CASES CASELOAD FILINGS — Number of Defendants							
	1998 1999 Change % Change						
New Castle County Kent County Sussex County	28,153 14,567 19,471	36,002 15,871 20,636	+7,849 +1,304 +1,165	+27.9% +9.0% +6.0%			
STATE	62,191	72,509	+10,318	+16.6%			

COMPARISON — FISCAL YEARS 1998-1999 — TOTAL CASES CASELOAD DISPOSITIONS — Number of Defendants								
	1998 1999 Change % Change							
New Castle County Kent County Sussex County	23,746 13,993 18,740	30,476 15,136 20,280	+6,730 +1,143 +1,540	+28.3% +8.2% +8.2%				
STATE	56,479	65,892	+9,413	+16.7%				





Projections not provided due to large shifts in caseload in recent years.

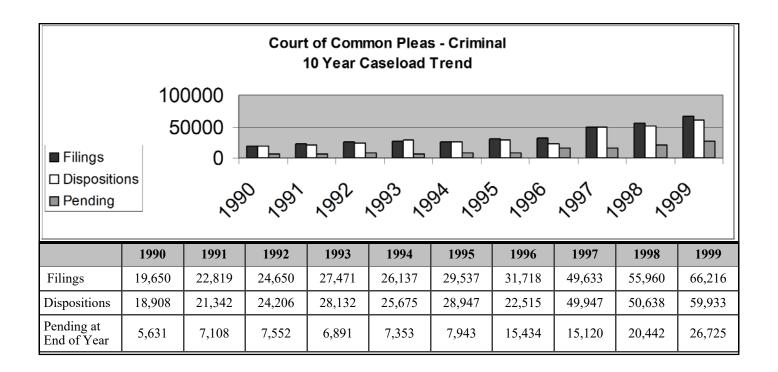
COURT OF COMMON PLEAS

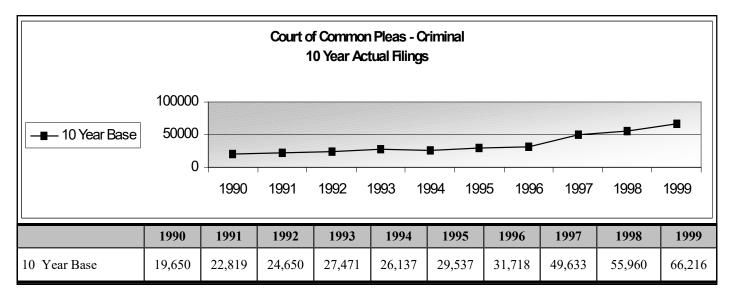
FISCAL YEAR 1999 — CRIMINAL CASES CASELOAD SUMMARY — Number of Defendants							
	Pending 6/30/98 Filings Dispositions Pending Change in % Change in Pending in Pending						
New Castle County Kent County Sussex County	12,169 3,942 4,331	31,971 14,701 19,544	26,578 14,084 19,271	17,562 4,559 4,604	+5,393 +617 +273	+44.3% +15.7% +6.3%	
STATE	20,442	66,216	59,933	26,725	+6,283	+30.7%	

COMPARISON — FISCAL YEARS 1998-1999 — CRIMINAL CASES CASELOAD FILINGS —Number of Defendants							
	1998 1999 Change % Chang						
New Castle County Kent County Sussex County	24,009 13,512 18,439	31,971 14,701 19,544	+7,962 +1,189 +1,105	+33.2% +8.8% +6.0%			
STATE	55,960	66,216	+10,256	+18.3%			

COMPARISON — FISCAL YEARS 1998-1999 — CRIMINAL CASES CASELOAD DISPOSITIONS—Number of Defendants							
	1998	1999	Change	% Change			
New Castle County Kent County Sussex County	20,037 12,819 17,782	26,578 14,084 19,271	+6,541 +1,265 +1,489	+32.6% +9.9% +8.4%			
STATE	50,638	59,933	+9,295	+18.4%			

COMPARISON — FISCAL YEARS 1998-1999 — CRIMINAL CASES CASELOAD PRELIMINARY HEARINGS—Number of Defendants									
1998 1999 Change % Change									
New Castle County Kent County Sussex County	3,016 1,352 1,410	4,229 1,413 1,476	+1,213 +61 +66	+40.2% +4.5% +4.7%					
STATE	5,778	7,118	+1,340	+23.2%					





Projections not provided due to large shifts in caseload in recent years.

COURT OF COMMON PLEAS

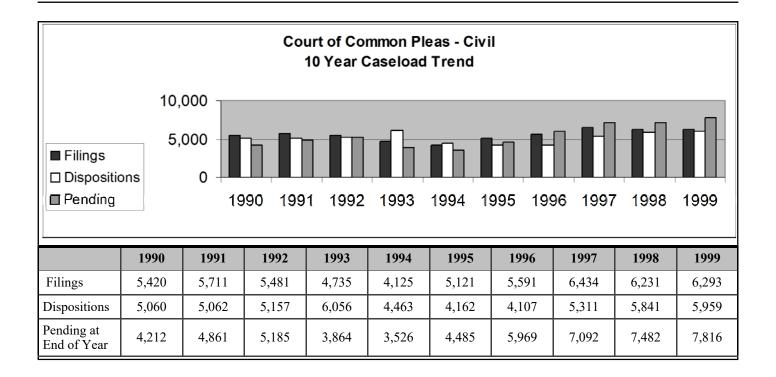
FISCAL YEAR 1999 — CIVIL CASES CASELOAD SUMMARY								
	Pending 6/30/98	Filings	Dispositions	Pending 6/30/99	Change in Pending	% Change in Pending		
New Castle County Kent County Sussex County	5,886 497 1,099	4,031 1,170 1,092	3,898 1,052 1,009	6,019 615 1,182	+133 +118 +83	+2.3% +23.7% +7.6%		
STATE	7,482	6,293	5,959	7,816	+334	+4.5%		

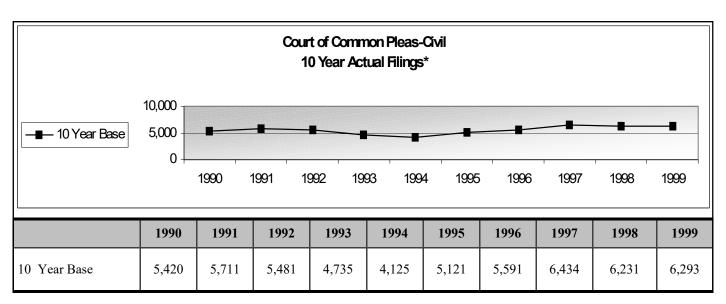
COMPARISON — FISCAL YEARS 1998-1999 — CIVIL CASES CASELOAD FILINGS									
1998 1999 Change % Change									
New Castle County Kent County Sussex County	4,144 1,055 1,032	4,031 1,170 1,092	-113 +115 +60	-2.7% +10.9% +5.8%					
STATE	6,231	6,293	+62	+1.0%					

COMPARISON — FISCAL YEARS 1998-1999 — CIVIL CASES CASELOAD DISPOSITIONS								
1998 1999 Change % Chang								
New Castle County Kent County Sussex County	3,709 1,174 958	3,898 1,052 1,009	+189 -122 +51	+5.1% -10.4% +5.3%				
STATE	5,841	5,959	+118	+2.0%				

COMPARISON — FISC	CAL YEARS 1998-1999 — C FILING	IVIL CASES—CASELOAD	BREAKDOWNS
	Complaints	Civil Judgments, Name Changes	TOTALS
New Castle County Kent County Sussex County	3,755 93.2% 1,084 92.6% 990 90.7%	276 6.8% 86 7.4% 102 9.3%	4,031 100.0% 1,170 100.0% 1,092 100.0%
STATE	5,829 92.6%	464 7.4%	6,293 100.0%

COMPARISON — FISC	CAL YEARS 1998-1999 — C DISPOSITI	CIVIL CASES—CASELOAD IONS	BREAKDOWNS
	Court Action	Counsel Action	TOTALS
New Castle County Kent County Sussex County	1,358 34.8% 333 31.7% 367 36.4%	2,540 65.2% 719 68.3% 642 63.6%	3,898 100.0% 1,052 100.0% 1,009 100.0%
STATE	2,058 34.5%	3,901 65.5%	5,959 100.0%





^{*}Projections not provided due to large shifts in caseload in recent years. Source: Court Administrator, Court of Common Pleas; Administrative Office of the Courts.

JUSTICE OF THE PEACE COURT

Legal Authorization

The Justice of the Peace Courts are authorized by the Constitution of Delaware, Article IV, Section 1.

Court History

As early as the 1600s, justices of the peace were commissioned to handle minor civil and criminal cases. Along with a host of other duties, the administering of local government in the 17th and 18th Centuries on behalf of the English Crown was a primary duty of the justices of the peace. With the adoption of the State Constitution of 1792, the justices of the peace were stripped of their general administrative duties leaving them with minor civil and criminal jurisdiction. During the period 1792 through 1964, the justices of the peace were compensated entirely by the costs and fees accessed and collected for the performance of their legal duties.

Legal Jurisdiction

The Justice of the Peace Courts have jurisdiction over civil cases in which the amount in controversy is not greater than \$15,000. This increased from \$5,000 in January



1995. Justice of the Peace Courts are authorized to hear certain misdemeanors and most motor vehicle cases (excluding felonies) and may act as committing magistrates for all crimes. Appeals may be taken to the Court of Common Pleas effective January 1995. In the past, these appeals were taken to the Superior Court. The subject matter jurisdiction of the Justice of the Peace Courts is shared with the Court of Common Pleas, except for summary possession actions.

The Court's jurisdiction was increased on May 1, 1998, to include filings in the city of Wilmington as a result of the Municipal Court merger.

Geographic Organization

The jurisdiction of the Courts is statewide and sessions are held throughout the State. Of the 19 courts currently operating, eight are in New Castle County, four are in Kent County and seven are in Sussex County. The Voluntary

Assessment Center, which handles mail-in fines, is located in Dover.

Justice of the Peace

The Delaware Code authorizes a maximum of 58 justices of the peace. The maximum number of justices of the peace permitted in each county is 29 in New Castle County, 12 in Kent County and 17 in Sussex County. All justices of the peace are nominated by the Governor and confirmed by the Senate for terms of four years. A justice of the peace must be at least 21 years of age and a resident of the state of Delaware and the county in which the justice of the peace serves. In addition to the 58 justices of the peace, the Governor nominates a chief magistrate, subject to Senate confirmation.

Support Personnel

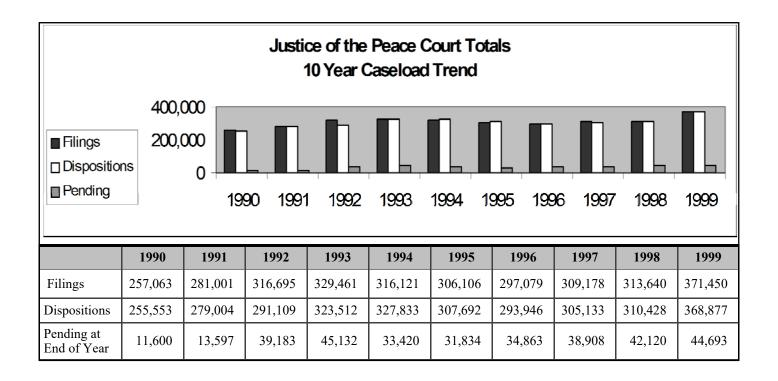
An administrator, two operations managers, an administrative officer, and a fiscal administrative officer help the chief magistrate direct the Justice of the Peace Courts on a daily basis. The State provides clerks of the court, constables, and other personnel for the courts.

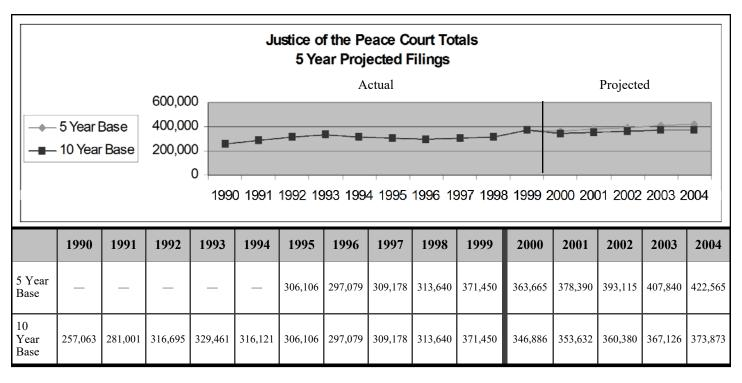
	FISCAL YEAR 1999 — TOTAL CASES CASELOAD SUMMARY								
	Pending 6/30/98	Filings	Dispositions	Pending 6/30/99	Change in Pending	% Change in Pending	Capias	Cleared	
Criminal Civil	36,535 5,585	340,585 30,865	339,765 29,112	37,355 7,338	+820 +1,753	+2.2% +31.4%	Superior Family CCP	2,880 2,616 9,999	
TOTAL	42,120	371,450	368,877	44,693	+2,573	+6.1%	TOTAL	15,495	

COMPARISON — FISCAL YEARS 1998-1999 NUMBER OF FILINGS									
	1998 1999 Change % Chang								
Criminal Civil	282,082 31,558	340,585 30,865	+58,503 -693	+20.7% -2.2%					
TOTAL	313,640	371,450	+57,810	+18.4%					

COMPARISON — FISCAL YEARS 1998-1999 NUMBER OF DISPOSITIONS								
1998 1999 Change % Change								
Criminal Civil	278,283 32,145	339,765 29,112	+61,482 -3,033	+22.1% -9.4%				
TOTAL	310,428	368,877	+58,449	+18.8%				

Source: Chief Magistrate's Office, Justice of the Peace Court; Administrative Office of the Courts.





Trend lines computed by regression analysis. Source: Administrative Office of the Courts.

Explanatory Notes

The initial filings of the Municipal Court of the City of Wilmington were transferred to a newly created State court, JP Court No. 20, on May 1, 1998, which operates from 8 a.m. until midnight on Mondays through Fridays. Court 20's filings in 1998 reflect only two months of operation. JP Court No. 11 handles much of the Municipal Court's initial caseload from midnight to 8 a.m. and on weekends. Court 11's caseload was further increased after Court 1 ceased operating at 716 Philadelphia Pike in Wilmington on July 9, 1998. Court 15 reopened at a new facility in Claymont, Delaware on June 1, 1999.

	FISCAL YEARS 1999 CRIMINAL AND TRAFFIC CASES* CASELOAD SUMMARY								
	Pending 6/30/1998	Filings	Dispositions	Pending 6/30/99	Change in Pending	% Change in Pending			
NEW CASTLE COUNTY									
Court 9 Court 10 Court 11 Court 14 Court 15 Court 18 Court 20	1,734 2,678 11,154 954 3,303 562 529	3,207 19,428 50,314 1,821 1,924 16,542 18,622	3,194 19,989 52,174 1,795 2,021 16,377 17,395	1,747 2,117 9,294 980 3,206 727 1,756	+13 -561 -1,860 +26 -97 +165 +1,227	+0.7% -20.9% -16.7% +2.7% -2.9% +29.4% +231.9%			
KENT COUNTY Court 6 Court 7 Court 8	1,070 2,243 261	4,421 34,136 2,015	4,323 33,609 1,857	1,168 2,770 419	+98 +527 +158	+9.2% +23.5% +60.5%			
SUSSEX COUNTY									
Court 1 Court 2 Court 3 Court 4 Court 5	365 687 3,958 2,078 693	3,095 10,593 27,627 14,685 3,540	3,010 10,419 27,777 15,161 3,492	450 861 3,808 1,602 741	+85 +174 -150 -476 +48	+23.3% +25.3% -3.8% -22.9% +6.9%			
TOTAL VAC	32, 269 4,266	211,970 128,615	212,593 126,375	31,646 6,506	-623 +2,240	-1.9% +52.5%			
STATE	36,535	340,585	338,968	38,152	+1,617	+4.4%			

VAC=Voluntary Assessment Center

Source: Chief Magistrate's Office, Justice of the Peace Court; Administrative Office of the Courts.

^{*}The unit of count is the charge.

FISCAL YEA	FISCAL YEARS 1999 CRIMINAL AND TRAFFIC CASES* — CASELOAD BREAKDOWNS FILINGS									
	Title 7	Fish/Game	Title 11	Criminal	Title 21	Traffic	Miscel	laneous	TO	ΓALS
NEW CASTLE COUNTY										
Court 9	219	6.8%	294	9.2%	2,435	75.9%	259	8.1%	3,207	100.0%
Court 10	196	1.0%	5,617	28.9%	12,044	62.0%	1,571	8.1%	19,428	100.0%
Court 11	453	0.9%	18,231	36.2%	27,628	54.9%	4,002	8.0%	50,314	100.0%
Court 14	0	0.0%	124	6.8%	1,325	72.8%	372	20.4%	1,821	100.0%
Court 15	2	0.1%	184	9.6%	1,435	74.6%	303	15.7%	1,924	100.0%
Court 18	5	0.0%	11,915	72.0%	1,742	10.5%	2,880	17.4%	16,542	100.0%
Court 20	76	0.4%	5,248	28.2%	9,894	53.1%	3,404	18.3%	18,622	100.0%
KENT COUNTY										
Court 6	106	2.4%	729	16.5%	3,371	76.2%	215	4.9%	4,421	100.0%
Court 7	898	2.6%	11,504	33.7%	19,173	56.2%	2,561	7.5%	34,136	100.0%
Court 8	15	0.7%	555	27.5%	1,249	62.0%	196	9.7%	2,015	100.0%
SUSSEX COUNTY										
Court 1	378	12.2%	198	6.4%	2,188	70.7%	331	10.7%	3,095	100.0%
Court 2	597	5.6%	1,523	14.4%	8,168	77.1%	305	2.9%	10,593	100.0%
Court 3	425	1.5%	11,722	42.4%	13,406	48.5%	2,074	7.5%	27,627	100.0%
Court 4	213	1.5%	2,801	19.1%	11,258	76.7%	413	2.8%	14,685	100.0%
Court 5	32	0.9%	765	21.6%	2,627	74.2%	116	3.3%	3,540	100.0%
TOTAL	3,615	1.7%	71,410	33.7%	117,943	55.6%	19,002	9.0%	211,970	100.0%
VAC	92	0.1%	1	0.0%	128,456	99.9%	66	0.1%	128,615	100.0%
STATE	3,707	1.1%	71,411	21.0%	246,399	72.3%	19,068	5.6%	340,585	100.0%

FISCAL YEA	FISCAL YEARS 1999 CRIMINAL AND TRAFFIC CASES* — CASELOAD BREAKDOWNS									
DISPOSITIONS										
	Title 7	Fish/Game	Title 11	Criminal	Title 2	l Traffic	Misce	llaneous	TO	ΓALS
NEW CASTLE COUNTY										
Court 9	190	5.9%	247	7.7%	2,536	79.4%	221	6.9%	3,194	100.0%
Court 10	143	0.7%	5,837	29.2%	12,700	63.5%	1,309	6.5%	19,989	100.0%
Court 11	425	0.8%	17,840	34.2%	29,905	57.3%	4,004	7.7%	52,174	100.0%
Court 14	1	0.1%	178	9.9%	1,355	75.5%	261	14.5%	1,795	100.0%
Court 15	2	0.1%	184	9.1%	1,644	81.3%	191	9.5%	2,021	100.0%
Court 18	4	0.0%	11,505	70.3%	1,900	11.6%	2,968	18.1%	16,377	100.0%
Court 20	47	0.3%	5,327	30.6%	9,502	54.6%	2,519	14.5%	17,395	100.0%
KENT COUNTY										
Court 6	120	2.8%	807	18.7%	3,157	73.0%	239	5.5%	4,323	100.0%
Court 7	912	2.7%	12,680	37.7%	17,571	52.3%	2,446	7.3%	33,609	100.0%
Court 8	12	0.6%	500	26.9%	1,194	64.3%	151	8.1%	1,857	100.0%
SUSSEX COUNTY										
Court 1	440	14.6%	177	5.9%	2,045	67.9%	348	11.6%	3,010	100.0%
Court 2	616	5.9%	1,457	14.0%	8,048	77.2%	298	2.9%	10,419	100.0%
Court 3	340	1.2%	11,982	43.1%	13,397	48.2%	2,058	7.4%	27,777	100.0%
Court 4	225	1.5%	2,576	17.0%	11,937	78.7%	423	2.8%	15,161	100.0%
Court 5	50	1.4%	680	19.5%	2,620	75.0%	142	4.1%	3,492	100.0%
TOTAL	3,527	1.7%	71,977	33.9%	119,511	56.2%	17,578	8.3%	212,593	100.0%
VAC	92	0.1%	2	0.0%	126,219	99.9%	62	0.0%	126,375	100.0%
STATE	3,619	1.1%	71,979	21.2%	245,730	72.5%	17,640	5.2%	338,968	100.0%

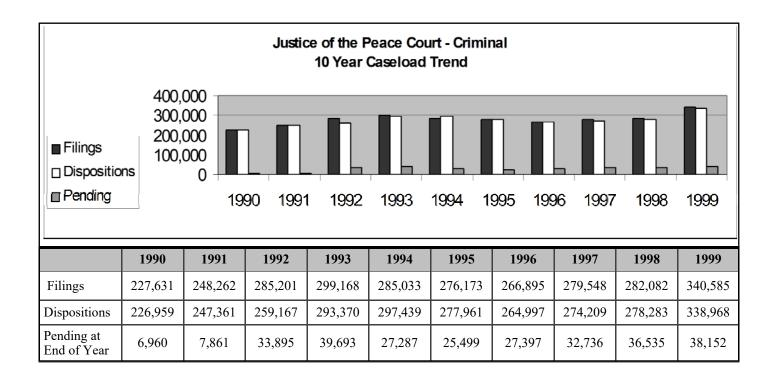
VAC=Voluntary Assessment Center.
*The unit of count is the charge.
Source: Chief Magistrate's Office, Justice of the Peace Court; Administrative Office of the Courts.

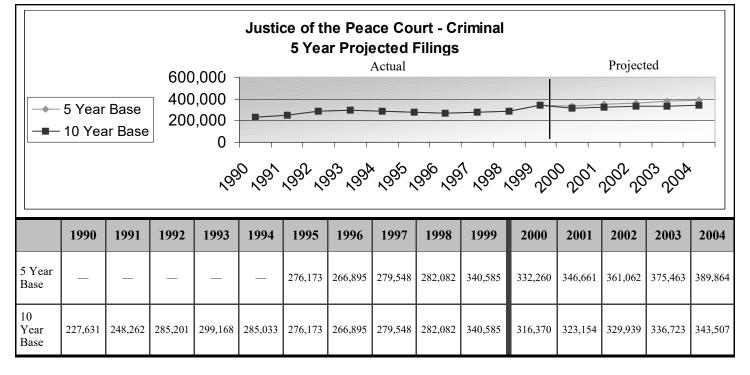
JUSTICE OF THE PEACE COURT

COMPARISON—FISCAL YEARS 1998-1999—CRIMINAL AND TRAFFIC CASES* CASELOAD FILINGS						
	1998	1999	Change	% Change		
NEW CASTLE COUNTY Court 9 Court 10 Court 11 Court 14 Court 15 Court 18	2,563	3,207	+644	+25.1%		
	15,302	19,428	+4,126	+27.0%		
	34,073	50,314	+16,241	+47.7%		
	1,922	1,821	-101	-5.3%		
	12,663	1,924	-10,739	-84.8%		
	12,962	16,542	+3,580	+27.6%		
Court 20 KENT COUNTY Court 6 Court 7 Court 8	1,617 5,325 32,686 1,892	4,421 34,136 2,015	+17,005 -904 +1,450 +123	+1,051.6% -17.0% +4.4% +6.5%		
SUSSEX COUNTY Court 1 Court 2 Court 3 Court 4 Court 5	3,513	3,095	-418	-11.9%		
	9,287	10,593	+1,306	+14.1%		
	24,330	27,627	+3,297	+13.6%		
	13,909	14,685	+776	+5.6%		
	3,428	3,540	+112	+3.3%		
TOTAL VAC STATE	175,472	211,970	+36,498	+20.8%		
	106,610	128,615	+22,005	+20.6%		
	282,082	340,585	+58,503	+20.7%		

COMPARISON—FISCAL YEARS 1998-1999—CRIMINAL AND TRAFFIC CASES* CASELOAD FILINGS						
	1998	1999	Change	% Change		
NEW CASTLE COUNTY Court 9 Court 10 Court 11 Court 14 Court 15	2,675 15,226 31,512 1,933	3,194 19,989 52,174 1,795	+519 +4,763 +20,662 -138 -9,854	+19.4% +31.3% +65.6% -7.1% -83.0%		
Court 18 Court 20	11,875 12,565 1,088	2,021 16,377 17,395	+3,812 +16,307	-83.0% +30.3% +1,498.8%		
KENT COUNTY Court 6 Court 7 Court 8	5,145 32,377 1,963	4,323 34,406 1,857	-822 +2,029 -106	-16.0% +6.3% -5.4%		
SUSSEX COUNTY Court 1 Court 2 Court 3 Court 4 Court 5	3,687 9,346 23,680 13,049 3,471	3,010 10,419 27,777 15,161 3,492	-677 +1,073 +4,097 +2,112 +21	-18.4% +11.5% +17.3% +16.2% +0.6%		
TOTAL VAC	169,592 108,691	213,390 126,375	+ 43,798 +17,684	+25.8% +16.3%		
STATE	278,283	339,765	+61,482	+22.1%		

VAC=Voluntary Assessment Center
*The unit of count is the charge.
Source: Chief Magistrate's Office, Justice of the Peace Courts; Administrative Office of the Courts.





Trend lines computed by regression analysis. Source: Administrative Office of the Courts.

JUSTICE OF THE PEACE COURT

FISCAL YEARS 1999 CIVIL CASES CASELOAD SUMMARY										
	Pending 6/30/1998	Filings	Dispositions	Pending 6/30/99	Change in Pending	% Change in Pending	Executions Filed			
NEW CASTLE COUNTY										
Court 9 Court 12 Court 13	181 1,987 657	775 8,663 8,273	836 9,272 7,696	120 1,378 1,234	-61 -609 +577	-33.7% -30.6% +87.8%	403 2,912 1,809			
KENT COUNTY										
Court 8 Court 16	7 1,361	10 6,760	15 5,790	2 2,331	-5 +970	-71.4% +71.3%	0 2,688			
SUSSEX COUNTY										
Court 17 Court 19	846 542	3,947 2,437	3,199 2,304	1,594 675	+748 +133	+88.4% +24.5%	1,483 1,114			
STATE	5,581	30,865	29,112	7,334	+1,753	+31.4%	10,409			

FISCAL YEARS 1999 CIVIL CASES—CASELOAD BREAKDOWNS FILINGS								
	Con	mplaints	Landlo	rd/Tenant	TC	TALS		
NEW CASTLE COUNTY								
Court 9 Court 12 Court 13	568 4,520 5,096	73.3% 52.2% 61.6%	207 4,143 3,177	26.7% 47.8% 38.4%	775 8,663 8,273	100.0% 100.0% 100.0%		
KENT COUNTY								
Court 8 Court 16	10 4,673	100.0% 69.1%	0 2,087	0.0% 30.9%	10 6,760	100.0% 100.0%		
SUSSEX COUNTY								
Court 2 Court 17 Court 19	0 2,929 1,752	74.2% 71.9%	0 1,018 685	25.8% 28.1%	0 3,947 2,437	100.0% 100.0%		
STATE	19,548	63.3%	11,317	36.7%	30,865	100.0%		

Source: Chief Magistrate's Office, Justice of the Peace Court; Administrative Office of the Courts.

FISCAL YEARS 1999 CIVIL CASES—CASELOAD BREAKDOWNS DISPOSITIONS									
	Co	mplaints	Landlo	rd/Tenant	TOTALS				
NEW CASTLE COUNTY									
Court 9 Court 12 Court 13	584 4,647 4,604	69.9% 50.1% 59.8%	252 4,625 3,092	30.1% 49.9% 40.2%	836 9,272 7,696	100.0% 100.0% 100.0%			
KENT COUNTY									
Court 8 Court 16	15 4,202	100.0% 72.6%	0 1,588	0.0% 27.4%	15 5,790	100.0% 100.0%			
SUSSEX COUNTY									
Court 2 Court 17 Court 19	0 2,273 1,706	71.1% 74.0%	0 926 598	28.9% 26.0%	0 3,199 2,304	100.0% 100.0%			
STATE	18,031	61.9%	11,081	38.1%	29,112	100.0%			

FISCAL YEARS 1999 CIVIL CASES—CASELOAD BREAKDOWNS CHANGE IN PENDING							
	Complaints Landlord/Tenant TOTALS						
NEW CASTLE COUNTY							
Court 9 Court 12 Court 13	-16 -127 +492	-45 -482 +85	-61 -609 +577				
KENT COUNTY							
Court 8 Court 16	-5 +471	0 +499	-5 +970				
SUSSEX COUNTY							
Court 2 Court 17 Court 19	0 +656 +46	0 +92 +87	0 +748 +133				
STATE	+1,517	+236	+1,753				

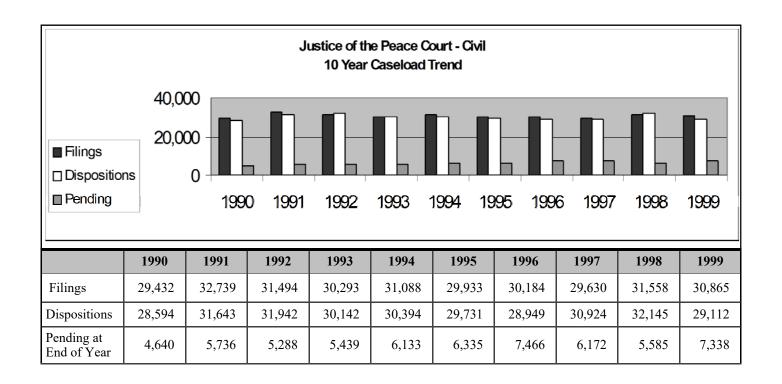
Source: Chief Magistrate's Office, Justice of the Peace Court; Administrative Office of the Courts.

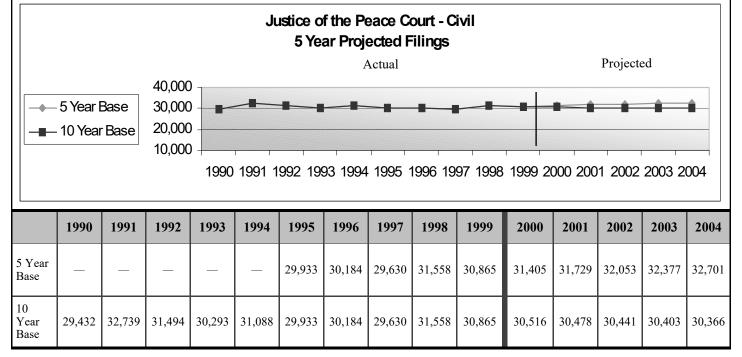
JUSTICE OF THE PEACE COURT

COMPARISON—FISCAL YEARS 1998-1999 —CIVIL CASES									
	1998	1999	Change	% Change					
NEW CASTLE COUNTY									
Court 9 Court 12 Court 13	1,073 9,401 8,242	775 8,663 8,273	-298 -738 +31	-27.8% -7.9% +0.4%					
KENT COUNTY									
Court 8 Court 16	16 6,595	10 6,760	-6 +165	-37.5% +2.5%					
SUSSEX COUNTY									
Court 2 Court 17 Court 19	0 3,797 2,434	0 3,947 2,437	0 +150 +3	+4.0% +0.1%					
STATE	31,558	30,865	-693	-2.2%					

COMPARISON—FISCAL YEARS 1998-1999 —CIVIL CASES DISPOSITIONS									
	1998	1999	Change	% Change					
NEW CASTLE COUNTY									
Court 9 Court 12 Court 13	932 8,772 7,898	836 9,272 7,696	-96 +500 -202	-10.3% +5.7% -2.6%					
KENT COUNTY									
Court 8 Court 16	13 7,596	15 5,790	+2 -1,806	+15.4% -23.8%					
SUSSEX COUNTY									
Court 2 Court 17 Court 19	0 3,925 3,009	0 3,199 2,304	0 -726 -705	-18.5% -23.4%					
STATE	32,145	29,112	-3,033	-9.4%					

Source: Chief Magistrate's Office, Justice of the Peace Court; Administrative Office of the Courts.





Trend lines computed by regression analysis. Source: Administrative Office of the Courts.

FISO	FISCAL YEAR 1999 RANKINGS IN ORDER OF TOTAL CASES FILED									
1999 Rank (w/o VAC)	Court Number	Total Filings*	% of Total w/o VAC	1998 Rank (w/o VAC)						
1	Court 11	50,314	20.7%	1						
2	Court 7	34,136	14.1%	2						
3	Court 3	27,627	11.4%	3						
4	Court 10	19,428	8.0%	4						
5	Court 20	18,622	7.7%	20						
6	Court 18	16,542	6.8%	6						
7	Court 4	14,685	6.0%	5						
8	Court 2	10,593	4.4%	9						
9	Court 12	8,663	3.6%	8						
10	Court 13	8,273	3.4%	10						
11	Court 16	6,760	2.8%	11						
12	Court 6	4,421	1.8%	12						
13	Court 9	3,982	1.6%	14						
14	Court 17	3,947	1.6%	13						
15	Court 5	3,540	1.5%	16						
16	Court 1	3,095	1.3%	15						
17	Court 19	2,437	1.0%	17						
18	Court 8	2,025	0.8%	19						
19	Court 15	1,924	0.8%	7						
20	Court 14	1,821	0.7%	18						
	State w/o VAC	242,835								
	VAC	128,615								
	State w/ VAC	371,450								

VAC=Voluntary Assessment Center
*The unit of count is the charge.
Source: Chief Magistrate's Office, Justice of the Peace Court; Administrative Office of the Courts

ALDERMAN'S COURT



Legal Authorization

Alderman's Courts are authorized by the town charters of their respective municipalities.

Legal Jurisdiction

The jurisdiction of an Alderman's Court is limited to misdemeanors, traffic offenses, parking violations, and minor civil matters. The specific jurisdiction of each court varies with the town charter (which is approved by the General Assembly). Appeals are taken de novo to the Court of Common Pleas within 15 days of trial.

Geographic Organization

Alderman's Courts have jurisdiction only within their own town limits. There were eight active Alderman's Courts at the end of 1998, two in New Castle County and six in Sussex County. When a town is without a Court or an alderman for any period of time, its cases are transferred to the nearest Justice of the Peace Court.

Aldermen

The selection, number, tenure and qualifications of Aldermen are determined by the towns themselves. Some require lawyers while others choose private citizens. A few aldermen serve full-time, while some are part-time.

ALDERMAN'S COURT

FISCAL YEAR 1999—TOTAL CASES CASELOAD SUMMARY*								
	Pending 6/30/98	Filings	Dispositions	Pending 6/30/99	Change in Pending	% Change in Pending		
NEW CASTLE COUNTY Newark Newport	4,836 N/A	10,976 N/A	10,569 N/A	5,243 N/A	+407 N/A	+8.4% N/A		
SUSSEX COUNTY Bethany Beach Delmar Dewey Beach Laurel Ocean View Rehoboth Beach	N/A 407 0 66 0 229	N/A 1,540 1,303 1,390 0 2,003	N/A 1,368 1,303 1,184 0 2,039	N/A 579 0 272 0 193	N/A +172 0 +206 0 -36	N/A +42.3% +312.1% -15.7%		
STATE	5,538	17,212	16,463	6,287	+749	+13.5%		

FISCAL YEAR 1999—CRIMINAL CASES CASELOAD SUMMARY*								
	Pending 6/30/98	Filings	Dispositions	Pending 6/30/99	Change in Pending	% Change in Pending		
NEW CASTLE COUNTY Newark Newport	234 0	1,104 0	1,123 0	215 0	-19 0	-8.1%		
SUSSEX COUNTY Bethany Beach Delmar Dewey Beach Laurel Ocean View Rehoboth Beach	N/A 30 0 43 0 18	N/A 29 711 487 0 409	N/A 13 711 361 0 399	N/A 46 0 169 0 28	N/A +16 0 +126 0 +10	N/A +53.3% +293.0% +55.6%		
STATE	325	2,740	2,607	458	+133	+40.9%		

FISCAL YEAR 1999—CRIMINAL CASES CASELOAD SUMMARY*								
	Pending 6/30/98	Filings	Dispositions	Pending 6/30/99	Change in Pending	% Change in Pending		
NEW CASTLE COUNTY Newark Newport	4,602 N/A	9,872 N/A	9,446 N/A	5,028 N/A	+426 N/A	+9.3% N/A		
SUSSEX COUNTY Bethany Beach Delmar Dewey Beach Laurel Ocean View Rehoboth Beach	N/A 377 0 23 0 211	N/A 1,511 592 903 0 1,594	N/A 1,355 592 823 0 1,640	N/A 533 0 103 0 165	N/A +156 0 +80 0 -46	N/A +41.4% +347.8% -21.8%		
STATE	5,213	14,472	13,856	5,829	+616	+11.8%		

^{*}The unit of count for criminal and traffic cases is the charge. For example, a defendant with three charges disposed of is counted as three dispositions.

Note: Data not available for Newport and Bethany Beach courts for FY'99.

Source: Alderman's Courts, Administrative Office of the Courts.

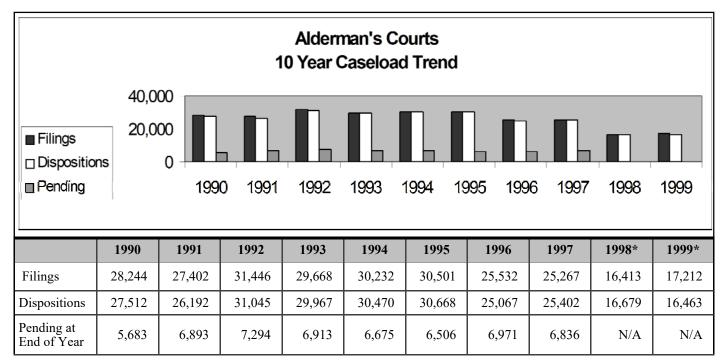
COMPARISON—FISCAL YEARS 1998-1999 TOTAL CASES NUMBER OF FILINGS*										
	1998	1999	Change	%Change						
NEW CASTLE COUNTY Newark Newport	10,805 N/A	10,976 N/A	+171	+1.6%						
SUSSEX COUNTY Bethany Beach Delmar Dewey Beach Laurel Ocean View Rehoboth Beach	N/A 1,313 1,225 1,312 0 1,758	N/A 1,540 1,303 1,390 0 2,003	+227 +78 +78 0 +245	+17.3% +6.4% +5.9% +13.9%						
STATE	16,413	17,212	+799	+4.9%						

COMPARISON—FISCAL YEARS 1998-1999 TOTAL CASES NUMBER OF DISPOSITIONS*										
	1998	1999	Change	%Change						
NEW CASTLE COUNTY Newark Newport	10,866 N/A	10,569 N/A	-297	-2.7%						
SUSSEX COUNTY Bethany Beach Delmar Dewey Beach Laurel Ocean View Rehoboth Beach	N/A 1,654 1,225 1,351 0 1,583	N/A 1,368 1,303 1,184 0 2,039	-286 +78 -167 0 +456	-17.3% +6.4% -12.4% +28.8%						
STATE	16,679	16,463	-216	-1.3%						

^{*}The unit of count for criminal and traffic cases is the charge. For example, a defendant with three charges disposed of is counted as three dispositions.

Note: Data not available for Newport and Rehoboth Beach courts for FY'99.

Source: Alderman's Courts, Administrative Office of the Courts.



^{*}Does not include data for Newport or Bethany Beach Courts. Projections not possible due to large caseload changes in recent years. Source: Alderman's Courts, Administrative Office of the Courts.



Published by the
Administrative Office of the Courts
820 N. French Street
11th Floor
Wilmington, DE 19801
302-577-2480